[MS-SMTPNTLM]: NT LAN Manager (NTLM) Authentication: Simple Mail Transfer Protocol (SMTP) Extension

Intellectual Property Rights Notice for Open Specifications Documentation

- Technical Documentation. Microsoft publishes Open Specifications documentation for protocols, file formats, languages, standards as well as overviews of the interaction among each of these technologies.
- **Copyrights.** This documentation is covered by Microsoft copyrights. Regardless of any other terms that are contained in the terms of use for the Microsoft website that hosts this documentation, you may make copies of it in order to develop implementations of the technologies described in the Open Specifications and may distribute portions of it in your implementations using these technologies or your documentation as necessary to properly document the implementation. You may also distribute in your implementation, with or without modification, any schema, IDL's, or code samples that are included in the Open Specifications.
- No Trade Secrets. Microsoft does not claim any trade secret rights in this documentation.
- Patents. Microsoft has patents that may cover your implementations of the technologies described in the Open Specifications. Neither this notice nor Microsoft's delivery of the documentation grants any licenses under those or any other Microsoft patents. However, a given Open Specification may be covered by Microsoft <u>Open Specification Promise</u> or the <u>Community Promise</u>. If you would prefer a written license, or if the technologies described in the Open Specifications are not covered by the Open Specifications Promise or Community Promise, as applicable, patent licenses are available by contacting <u>iplq@microsoft.com</u>.
- Trademarks. The names of companies and products contained in this documentation may be covered by trademarks or similar intellectual property rights. This notice does not grant any licenses under those rights. For a list of Microsoft trademarks, visit www.microsoft.com/trademarks.
- Fictitious Names. The example companies, organizations, products, domain names, email addresses, logos, people, places, and events depicted in this documentation are fictitious. No association with any real company, organization, product, domain name, email address, logo, person, place, or event is intended or should be inferred.

Reservation of Rights. All other rights are reserved, and this notice does not grant any rights other than specifically described above, whether by implication, estoppel, or otherwise.

Tools. The Open Specifications do not require the use of Microsoft programming tools or programming environments in order for you to develop an implementation. If you have access to Microsoft programming tools and environments you are free to take advantage of them. Certain Open Specifications are intended for use in conjunction with publicly available standard specifications and network programming art, and assumes that the reader either is familiar with the aforementioned material or has immediate access to it.

Revision Summary

Date	Revision History	Revision Class	Comments
07/20/2007	0.1	Major	MCPP Milestone 5 Initial Availability
09/28/2007	0.1.1	Editorial	Revised and edited the technical content.
10/23/2007	0.2	Minor	Updated to use data types in MS-DTYP.
11/30/2007	0.2.1	Editorial	Revised and edited the technical content.
01/25/2008	0.2.2	Editorial	Revised and edited the technical content.
03/14/2008	0.2.3	Editorial	Revised and edited the technical content.
05/16/2008	1.0	Major	Updated and revised the technical content.
06/20/2008	2.0	Major	Updated and revised the technical content.
07/25/2008	2.1	Minor	Updated the technical content.
08/29/2008	3.0	Major	Updated and revised the technical content.
10/24/2008	4.0	Major	Updated and revised the technical content.
12/05/2008	5.0	Major	Updated and revised the technical content.
01/16/2009	5.1	Minor	Updated the technical content.
02/27/2009	5.1.1	Editorial	Revised and edited the technical content.
04/10/2009	5.1.2	Editorial	Revised and edited the technical content.
05/22/2009	5.2	Minor	Updated the technical content.
07/02/2009	5.3	Minor	Updated the technical content.
08/14/2009	5.3.1	Editorial	Revised and edited the technical content.
09/25/2009	6.0	Major	Updated and revised the technical content.
11/06/2009	7.0	Major	Updated and revised the technical content.
12/18/2009	8.0	Major	Updated and revised the technical content.
01/29/2010	8.1	Minor	Updated the technical content.
03/12/2010	8.1.1	Editorial	Revised and edited the technical content.
04/23/2010	8.1.2	Editorial	Revised and edited the technical content.
06/04/2010	9.0	Major	Updated and revised the technical content.
07/16/2010	10.0	Major	Significantly changed the technical content.

[MS-SMTPNTLM] — v20140502 NT LAN Manager (NTLM) Authentication: Simple Mail Transfer Protocol (SMTP) Extension

Copyright © 2014 Microsoft Corporation.

Date	Revision History	Revision Class	Comments
08/27/2010	10.0	No change	No changes to the meaning, language, or formatting of the technical content.
10/08/2010	11.0	Major Significantly changed the technical content.	
11/19/2010	11.0	No change	No changes to the meaning, language, or formatting of the technical content.
01/07/2011	11.1	Minor	Clarified the meaning of the technical content.
02/11/2011	11.1	No change	No changes to the meaning, language, or formatting of the technical content.
03/25/2011	11.2	Minor	Clarified the meaning of the technical content.
05/06/2011	11.2	No change	No changes to the meaning, language, or formatting of the technical content.
06/17/2011	11.3	Minor	Clarified the meaning of the technical content.
09/23/2011	11.3	No change	No changes to the meaning, language, or formatting of the technical content.
12/16/2011	12.0	Major	Significantly changed the technical content.
03/30/2012	13.0	Major	Significantly changed the technical content.
07/12/2012	14.0	Major	Significantly changed the technical content.
10/25/2012	15.0	Major	Significantly changed the technical content.
01/31/2013	15.0	No change	No changes to the meaning, language, or formatting of the technical content.
08/08/2013	16.0	Major	Significantly changed the technical content.
11/14/2013	16.0	No change	No changes to the meaning, language, or formatting of the technical content.
02/13/2014	16.0	No change	No changes to the meaning, language, or formatting of the technical content.
05/15/2014	16.0	No change	No changes to the meaning, language, or formatting of the technical content.

Contents

1.1 Glossary 6 1.2 References 7 1.2.1 Normative References 7 1.2.2 Informative References 8 1.3 Overview 8 1.3 Relationship to Other Protocols 10 1.5 Prerequisites/Preconditions 10 1.6 Applicability Statement 10 1.7 Versioning and Capability Negotiation 10 1.8 Vendor-Extensible Fields 11 1.9 Standards Assignments 12 2.1 Transport 12 2.1 Transport 12 2.2.1 SMTP AUTH_NTLM_Initiation_Command Message 12 2.2.1.1 SMTP AUTH_NTLM_Initiation_Command Message 12 2.2.1.3 SMTP AUTH_NTLM_INITUR_BLOB Response Message 13 2.2.1.4 SMTP AUTH_NTLM_BLOB Response Message 13 2.2.1.5 SMTP AUTH_NTLM_SLOB Response Message 14 2.2.1.5 SMTP AUTH_NTLM_SLOB Ceceded Response Message 14 2.2.1.5 SMTP AUTH_NTLM_SLOB Ceceded Response Message 14 2.2.1.5	1 Introduction	6
1.2.1 Normative References. 7 1.2.2 Informative References. 8 3.3 Overview. 8 1.4 Relationship to Other Protocols. 10 1.5 Prerequisites/Preconditions. 10 1.6 Applicability Statement. 10 1.7 Versioning and Capability Negotiation. 10 1.8 Vendor-Extensible Fields. 11 1.9 Standards Assignments. 11 2 Messages. 12 2.1 Transport. 12 2.2.1 SMTP AUTH Extensions. 12 2.2.1.1 SMTP AUTH MUTM. Initiation_Command Message. 12 2.2.1.2 SMTP AUTH MUTM. Bubb Response Message. 13 2.2.1.3 SMTP AUTH NILM. Bubb Response Message. 13 2.2.1.4 SMTP AUTH MUTM. Supported Response Message. 14 2.2.1.7 SMTP AUTH NILM Supported Response Message. <td></td> <td></td>		
1.2.2 Informative References 8 1.3 Overview 8 1.4 Relationship to Other Protocols 10 1.5 Prerequisites/Preconditions 10 1.6 Applicability Statement. 10 1.7 Versioning and Capability Negotiation 10 1.8 Vendor-Extensible Fields. 11 1.9 Standards Assignments 11 2 Messages 12 2.1 Transport. 12 2.1 SMTP AUTH Extensions 12 2.2.1.1 SMTP_AUTH MILM_Initiation_Command Message 12 2.2.1.2 SMTP_AUTH MILM_Initiation_Command Message 12 2.2.1.3 SMTP_AUTH_MILM_BLOB_Response Message 13 2.2.1.4 SMTP_AUTH_NILM_BLOB_Command Message 14 2.2.1.5 SMTP_AUTH_NILM_Supported_Response Message 14 2.2.1.6 SMTP_AUTH_NILM_Supported_Response Message 14 2.2.1.3 SMTP_AUTH_NILM_Supported_Response Message 14 2.2.1.4 SMTP_NILM_NOL Supported_Response Message 14 2.2.1.5 SMTP_AUTH_NILM_Supported_Response Message <td></td> <td></td>		
1.3 Overview 8 1.4 Relationship to Other Protocols 10 1.5 Prerequisites/Preconditions 10 1.6 Applicability Statement 10 1.7 Versioning and Capability Negotiation 10 1.8 Vendor-Extensible Fields 11 1.9 Standards Assignments 11 1.9 Standards Assignments 12 2.1 Transport 12 2.1.1 SMTP AUTH Extensions 12 2.2.1.1 SMTP AUTH Mult BLOB Response Message 12 2.2.1.2 SMTP_AUTH_NILM_Initiation_Command Message 12 2.2.1.3 SMTP_AUTH_MILM BLOB Response Message 13 2.2.1.4 SMTP_AUTH_NILM BLOB Response Message 13 2.2.1.5 SMTP_AUTH_NILM Supported Response Message 14 2.2.1.6 SMTP_AUTH_NILM Succeeded Response Message 14 2.2.1.7 SMTP_AUTH_NILM Supported Response Message 14 2.2.1.8 SMTP_AUTH_NILM Succeeded Response Message 14 2.2.1.7 SMTP_AUTH_NILM BLOB Command Message 14 2.2.3 SMTP Client Messages		
1.4 Relationship to Other Protocols 10 1.5 Prerequisites/Preconditions 10 1.6 Applicability Statement 10 1.7 Versioning and Capability Negotiation 10 1.8 Vendor-Extensible Fields 11 1.9 Standards Assignments 11 2 Messages 12 2.1 Transport. 12 2.2.1 SMTP AUTH Extensions 12 2.2.1.1 SMTP AUTH Intum Initiation_Command Message 12 2.2.1.2 SMTP NTLM_Supported_Response Message 12 2.2.1.3 SMTP_AUTH_INTLM_BLOB_Response Message 13 2.2.1.4 SMTP_AUTH_Hail Response Message 13 2.2.1.5 SMTP_AUTH_OTH_BLOB_Command Message 14 2.2.1.6 SMTP_AUTH_NTLM_BLOB_Command Message 14 2.2.1.8 SMTP_NTLM_Not_Supported_Response Message 14 2.2.1.9 EHLO Discovery Message 14 2.2.3 SMTP Client Messages 15 3 Protocol Details 16 3.1.1 Isotialization 17 3.1.4		
1.5 Prerequisites/Preconditions 10 1.6 Applicability Statement 10 1.7 Versioning and Capability Negotiation 10 1.8 Vendor-Extensible Fields 11 1.9 Standards Assignments 11 2 Messages 12 2.1 Transport 12 2.2.1 SMTP AUTH Extensions 12 2.2.1.1 SMTP AUTH AUTH Initiation Command Message 12 2.2.1.2 SMTP AUTH MUTH Initiation Command Message 12 2.2.1.3 SMTP AUTH MUTH BLOB Response Message 13 2.2.1.4 SMTP AUTH Fail Response Message 13 2.2.1.5 SMTP AUTH Other, Failure Response Message 13 2.2.1.7 SMTP AUTH MUTL BLOB Command Message 14 2.2.1.7 SMTP AUTH NUTL Succeeded Response Message 14 2.2.1.8 SMTP AUTH Not Supported Response Message 14 2.2.1.9 EHLO Discovery Messages 14 2.2.1.8 SMTP PAUTH Not Supported Response Message 14 2.2.3 SMTP Client Messages 15 3.1 Client Messages		
1.6 Applicability Statement. 10 1.7 Versioning and Capability Negotilation. 10 1.8 Vendor-Extensible Fields. 11 1.9 Standards Assignments. 11 2 Messages. 12 2.1 Transport. 12 2.2 Message Syntax 12 2.1.1 SMTP AUTH Extensions 12 2.2.1.2 SMTP_NTLM_Supported_Response Message 12 2.2.1.3 SMTP_AUTH_NTLM_ElobB Response Message 13 2.2.1.4 SMTP_AUTH_MILM_BIOB Response Message 13 2.2.1.5 SMTP_AUTH_Other_Failure, Response Message 13 2.2.1.6 SMTP_AUTH_NILM_BLOB Command Message 14 2.2.1.7 SMTP_AUTH_NILM_BLOB Command Message 14 2.2.1.6 SMTP_AUTH_MILM_BLOB Command Message 14 2.2.1.6 SMTP_AUTH_NILM_BLOB Command Message 14 2.2.1.8 SMTP_OTH_MILM_BLOB Command Message 14 2.2.1.9 EHLO Discovery Messages 14 2.2.3 SMTP Client Messages 15 3 Protocol Details 16		
1.7 Versioning and Capability Negotiation. 10 1.8 Vendor-Extensible Fields. 11 1.9 Standards Assignments. 11 2 Messages. 12 2.1 Transport. 12 2.2.1 SMTP AUTH Extensions 12 2.2.1.1 SMTP_AUTH Extensions 12 2.2.1.2 SMTP_AUTH March Response Message 12 2.2.1.3 SMTP_AUTH_NTLM_BLOB Response Message 13 2.2.1.4 SMTP_AUTH_March Response Message 13 2.2.1.5 SMTP_AUTH_Other_Failure Response Message 13 2.2.1.6 SMTP_AUTH_NTLM_Supported Response Message 14 2.2.1.7 SMTP_AUTH_NTLM_Supported Response Message 14 2.2.1.8 SMTP_NTLM_Not_Supported Response Message 14 2.2.1.9 FHLO Discovery Messages 14 2.2.1.9 STMP Discovery Messages 14 2.2.3 SMTP Client Messages 15 3.1 Abstract Data Model 16 3.1.1 SMTP_AUTH_NTLM_INTLM_INIT		
1.8 Vendor-Extensible Fields 11 1.9 Standards Assignments 11 2 Messages 12 2.1 Transport 12 2.2.1 SMTP AUTH Extensions 12 2.2.1 SMTP AUTH Extensions 12 2.2.1.1 SMTP_AUTH_NTLM_Initiation_Command Message 12 2.2.1.2 SMTP_AUTH_NTLM_BLOB Response Message 13 2.2.1.3 SMTP_AUTH_NTLM_BLOB Response Message 13 2.2.1.5 SMTP_AUTH_Other_Failure Response Message 13 2.2.1.6 SMTP_AUTH_Other_Failure Response Message 14 2.2.1.7 SMTP_AUTH_NTLM_BLOB_Command Message 14 2.2.1.8 SMTP_NTLM_NG_Supported Response Message 14 2.2.1.9 EHLO Discovery Message 14 2.2.2 SMTP Client Messages 15 3 Protocol Details 16 3.1.1 Abstract Data Model 16 3.1.1 Abstract Data Model 16 3.1.1 JSMTP AUTH_NTLM_Supported_Response Message 17 3.1.4.1 Sending an SMTP_AUTH_NTLM_Inititation_Command Message 17		
1.9 Standards Assignments 11 2 Messages 12 2.1 Transport. 12 2.2 Message Syntax 12 2.2.1 SMTP AUTH Extensions 12 2.2.1.1 SMTP_AUTH_NTLM_Initiation_Command Message 12 2.2.1.2 SMTP_AUTH_NTLM_Supported_Response Message 12 2.2.1.3 SMTP_AUTH_HELOB_Response Message 13 2.2.1.4 SMTP_AUTH_HELOB_Response Message 13 2.2.1.5 SMTP_AUTH_Other_Failure_Response Message 13 2.2.1.6 SMTP_AUTH_NTLM_BLOB_command Message 14 2.2.1.7 SMTP_AUTH_NOT_Supported_Response Message 14 2.2.1.9 EHLO Discovery Messages 14 2.2.1.9 SHTP_OTHENNOT_Supported_Response Message 14 2.2.2 SMTP Client Messages 15 3 Protocol Details 16 3.1 Client Details 16 3.1.1 Abstract Data Model 16 3.1.2 Itemer Triggered Events 17 3.1.3 Initialization 17 3.1.4 Higher-La		
2 Messages 12 2.1 Transport. 12 2.2 Message Syntax 12 2.2.1 SMTP AUTH Extensions 12 2.2.1.1 SMTP AUTH_NTLM_Initiation_Command Message 12 2.2.1.2 SMTP_AUTH_NTLM_Supported_Response Message 12 2.2.1.3 SMTP_AUTH_NTLM_BLOB_Response Message 13 2.2.1.4 SMTP_AUTH_Other_Failue_Response Message 13 2.2.1.5 SMTP_AUTH_NTLM_BLOB_Command Message 14 2.2.1.5 SMTP_AUTH_NTLM_BubC_Command Message 14 2.2.1.8 SMTP_NTLM_Not_Supported_Response Message 14 2.2.1.9 EHLO Discovery Messages 14 2.2.3 SMTP Client Messages 14 2.2.3 SMTP Client Messages 14 2.2.3 SMTP Client Messages 15 3 Protocol Details 16 3.1.1 Abstract Data Model 16 3.1.2 Timers 17 3.1.4 Higher-Layer Triggered Events 17 3.1.4 Higher-Layer Triggered Events 17 3.1.4.1 Sending		
2.1 Transport. 12 2.2 Message Syntax 12 2.2.1 SMTP AUTH Extensions 12 2.2.1.1 SMTP_AUTH_NTLM_Initiation_Command Message 12 2.2.1.2 SMTP_AUTH_NTLM_Supported Response Message 12 2.2.1.3 SMTP_AUTH_NTLM_BLOB_Response Message 13 2.2.1.4 SMTP_AUTH_Other_Failure Response Message 13 2.2.1.5 SMTP_AUTH_Other_Failure Response Message 13 2.2.1.6 SMTP_AUTH_NTLM_Succeeded_Response Message 14 2.2.1.7 SMTP_AUTH_NTLM_BLOB_Command Message 14 2.2.1.8 SMTP_NUT_Not_Supported_Response Message 14 2.2.1.9 EHLO Discovery Messages 14 2.2.3 SMTP Client Messages 14 2.2.3 SMTP Client Messages 14 2.2.3 SMTP Client Messages 15 3 Protocol Details 16 3.1.1 SMTP State Model 16 3.1.1 SMTP_AUTH_NTLM_BLOB_Command Message 17 3.1.4.1 Sending an SMTP_AUTH_Intitiation_Command Message 17 3.1.1 Sintre State Model <td>1.9 Standards Assignments</td> <td> 11</td>	1.9 Standards Assignments	11
2.1 Transport. 12 2.2 Message Syntax 12 2.2.1 SMTP AUTH Extensions 12 2.2.1.1 SMTP_AUTH_NTLM_Initiation_Command Message 12 2.2.1.2 SMTP_AUTH_NTLM_Supported Response Message 12 2.2.1.3 SMTP_AUTH_NTLM_BLOB_Response Message 13 2.2.1.4 SMTP_AUTH_Other_Failure Response Message 13 2.2.1.5 SMTP_AUTH_Other_Failure Response Message 13 2.2.1.6 SMTP_AUTH_NTLM_Succeeded_Response Message 14 2.2.1.7 SMTP_AUTH_NTLM_BLOB_Command Message 14 2.2.1.8 SMTP_NUT_Not_Supported_Response Message 14 2.2.1.9 EHLO Discovery Messages 14 2.2.3 SMTP Client Messages 14 2.2.3 SMTP Client Messages 14 2.2.3 SMTP Client Messages 15 3 Protocol Details 16 3.1.1 SMTP State Model 16 3.1.1 SMTP_AUTH_NTLM_BLOB_Command Message 17 3.1.4.1 Sending an SMTP_AUTH_Intitiation_Command Message 17 3.1.1 Sintre State Model <th>2. Maaaaaa</th> <th></th>	2. Maaaaaa	
2.2 Message Syntax 12 2.2.1 SMTP AUTH Extensions 12 2.2.1.1 SMTP_AUTH_NTLM_Initiation_Command Message 12 2.2.1.2 SMTP_NTLM_Supported_Response Message 12 2.2.1.3 SMTP_AUTH_NTLM_BLOB_Response Message 13 2.2.1.4 SMTP_AUTH_Fail_Response Message 13 2.2.1.5 SMTP_AUTH_Other_Failure_Response Message 13 2.2.1.6 SMTP_AUTH_Other_Failure_Response Message 14 2.2.1.7 SMTP_AUTH_NTLM_BLOB_Command Message 14 2.2.1.8 SMTP_NTLM_Not_Supported_Response Message 14 2.2.1.9 EHLO Discovery Message 14 2.2.1 SMTP Client Messages 14 2.2.3 SMTP Client Messages 14 2.2.3 SMTP Client Messages 16 3.1.1 Abstract Data Model 16 3.1.1 Sitt P State Model 16 3.1.1 Sitt P AuttH_NTLM_INTLM_Initiation_Command Message 17 3.1.4 Higher-Layer Triggered Events 17 3.1.4 Sitte Model 16 3.1.5 Message Processing Events and		
2.2.1 SMTP AUTH Extensions 12 2.2.1.1 SMTP_AUTH_NTLM_Initiation_Command Message 12 2.2.1.2 SMTP_AUTH_NTLM_ELOB_Response Message 12 2.2.1.3 SMTP_AUTH_NTLM_BLOB_Response Message 13 2.2.1.4 SMTP_AUTH_Other_Failure_Response Message 13 2.2.1.5 SMTP_AUTH_Other_Failure_Response Message 13 2.2.1.6 SMTP_AUTH_NTLM_Succeeded_Response Message 14 2.2.1.7 SMTP_AUTH_NTLM_Supported_Response Message 14 2.2.1.8 SMTP_NTLM_Not_Supported_Response Message 14 2.2.1.9 EHLO Discovery Message 14 2.2.3 SMTP Server Messages 14 2.2.3 SMTP Client Messages 14 2.2.3 SMTP Client Messages 14 2.2.3 SMTP Client Messages 15 3 Protocol Details 16 3.1.1 Abstract Data Model 16 3.1.2 Timers 17 3.1.3 Initialization 17 3.1.4 Higher-Layer Triggered Events 17 3.1.4.1 Sending an SMTP_AUTH_NTLM_Suported_Response Message		
2.2.1.1 SMTP_AUTH_NTLM_Initiation_Command Message 12 2.2.1.2 SMTP_NTLM_Supported_Response Message 13 2.2.1.3 SMTP_AUTH_NTLM_BLOB_Response Message 13 2.2.1.4 SMTP_AUTH_Fail_Response Message 13 2.2.1.5 SMTP_AUTH_Other_Failure_Response Message 13 2.2.1.6 SMTP_AUTH_NTLM_BLOB_Command Message 14 2.2.1.7 SMTP_AUTH_NTLM_BLOB_Command Message 14 2.2.1.8 SMTP_NTLM_Not_Supported_Response Message 14 2.2.1.9 FHLO Discovery Message 14 2.2.2 SMTP Client Messages 14 2.2.3 SMTP Client Messages 15 3 Protocol Details 16 3.1.1 SMTP Server Messages 16 3.1.1 SMTP Client Messages 17 3.1.3 Initialization 17 3.1.4 Abstract Data Model 16 3.1.2 Timers 17 3.1.4 Sending an SMTP_AUTH_NTLM_Initiation_Command Message 17 3.1.4.1 Sending an SMTP_AUTH_NTLM_Supported_Response Message 18 3.1.5.1 Receiving an SM		
2.2.1.2 SMTP_NTLM_Supported_Response Message. 12 2.2.1.3 SMTP_AUTH_NTLM_BLOB_Response Message 13 2.2.1.4 SMTP_AUTH_Fail_Response Message. 13 2.2.1.5 SMTP_AUTH_Other_Failure_Response Message 13 2.2.1.6 SMTP_AUTH_Other_Failure_Response Message 14 2.2.1.7 SMTP_AUTH_NTLM_BLOB_Command Message 14 2.2.1.8 SMTP_NTLM_Not_Supported_Response Message 14 2.2.1.9 EHLO Discovery Message 14 2.2.2 SMTP Server Messages 14 2.2.3 SMTP Client Messages 14 2.2.3 SMTP Client Messages 15 3 Protocol Details 16 3.1.1 ASMTP State Model 16 3.1.2 Timers 17 3.1.3 Initialization 17 3.1.4 Higher-Layer Triggered Events 17 3.1.4.1 Sending an SMTP_AUTH_NTLM_BLOB_Command Message 18 3.1.5.1 Receiving an SMTP_AUTH_NTLM_BLOB_Command Message 18 3.1.5.1 Receiving an SMTP_NTLM_Not_Supported_Response Message 18 3.1.5.1 <		
2.2.1.3 SMTP_AUTH_NTLM_BLOB_Response Message 13 2.2.1.4 SMTP_AUTH_Fail_Response Message 13 2.2.1.5 SMTP_AUTH_Other_Failure_Response Message 13 2.2.1.6 SMTP_AUTH_NTLM_Succeeded_Response Message 14 2.2.1.7 SMTP_AUTH_NTLM_BLOB_Command Message 14 2.2.1.9 EHLO Discovery Message 14 2.2.2 SMTP Server Messages 14 2.2.3 SMTP Client Messages 14 2.2.3 SMTP Client Messages 16 3.1.1 Abstract Data Model 16 3.1.1 SMTP State Model 16 3.1.1 SMTP State Model 16 3.1.2 Timers 17 3.1.3 Initialization 17 3.1.4 Higher-Layer Triggered Events 17 3.1.4.1 Sending an SMTP_AUTH_NTLM_Initiation_Command Message 18 3.1.5.1 Receiving an SMTP_AUTH_NTLM_Supported_Response Message 18 3.1.5.1 Receiving an SMTP_AUTH_NTLM_Supported_Response Message 18 3.1.5.3 Receiving an SMTP_AUTH_NTLM_Supported_Response Message 19 3.1.5.3.1<		
2.2.1.4 SMTP_AUTH_Fail_Response Message 13 2.2.1.5 SMTP_AUTH_Other_Failure_Response Message 13 2.2.1.6 SMTP_AUTH_OTHer_Failure_Response Message 14 2.2.1.7 SMTP_AUTH_NTLM_BLOB_Command Message 14 2.2.1.8 SMTP_NTLM_Not_Supported_Response Message 14 2.2.1.8 SMTP_NTLM_Not_Supported_Response Message 14 2.2.1.9 EHLO Discovery Message 14 2.2.2 SMTP Server Messages 14 2.2.3 SMTP Client Messages 14 2.2.3 SMTP Client Messages 16 3.1 Client Details 16 3.1.1 Abstract Data Model 16 3.1.1 SMTP State Model 16 3.1.1 SMTP State Model 16 3.1.2 Timers 17 3.1.4 Higher-Layer Triggered Events 17 3.1.4.1 Sending an SMTP_AUTH_NTLM_Initiation_Command Message 18 3.1.5.1 Receiving an SMTP_NTLM_Supported_Response Message 18 3.1.5.2 Receiving an SMTP_NTLM_Supported_Response Message 19 3.1.5.3.1 Error fr		
2.2.1.5 SMTP_AUTH_Other_Failure_Response Message 13 2.2.1.6 SMTP_AUTH_NTLM_Succeeded_Response Message 14 2.2.1.7 SMTP_AUTH_NTLM_BLOB_Command Message 14 2.2.1.8 SMTP_NTLM_Not_Supported_Response Message 14 2.2.1.9 EHLO Discovery Message 14 2.2.2 SMTP Server Messages 14 2.2.3 SMTP Client Messages 14 2.2.3 SMTP Client Messages 15 3 Protocol Details 16 3.1 Client Details 16 3.1.1 SMTP State Model 16 3.1.2 Timers 17 3.1.3 Initialization 17 3.1.4 Higher-Layer Triggered Events 17 3.1.4.1 Sending an SMTP_AUTH_NTLM_Initiation_Command Message 18 3.1.5 Message Processing Events and Sequencing Rules 18 3.1.5.1 Receiving an SMTP_AUTH_NTLM_Supported_Response Message 18 3.1.5.2 Receiving an SMTP_AUTH_NTLM_BLOB_Response Message 19 3.1.5.3.1 Error from NTLM 19 3.1.5.3.2 NTLM Reports Success and Returns a		
2.2.1.6 SMTP_AUTH_NTLM_Succeeded_Response Message 14 2.2.1.7 SMTP_AUTH_NTLM_BLOB_Command Message 14 2.2.1.8 SMTP_NTLM_Not_Supported_Response Message 14 2.2.1.9 EHLO Discovery Message 14 2.2.2 SMTP Server Messages 14 2.2.3 SMTP Client Messages 14 2.2.3 SMTP Client Messages 15 3 Protocol Details 16 3.1 Client Details 16 3.1.1 SMTP State Model 16 3.1.2 Timers 17 3.1.3 Initialization 17 3.1.4 Higher-Layer Triggered Events 17 3.1.4.1 Sending an SMTP_AUTH_NTLM_Initiation_Command Message 18 3.1.5.1 Receiving an SMTP_AUTH_NTLM_BLOB_Command Message 18 3.1.5.1 Receiving an SMTP_NTLM_Supported_Response Message 18 3.1.5.2 Receiving an SMTP_NTLM_Not_Supported_Response Message 19 3.1.5.3 Receiving an SMTP_AUTH_NTLM_BLOB_Response Message 19 3.1.5.4 Receiving an SMTP_AUTH_NTLM_Succeeded_Response Message 19		
2.2.1.7 SMTP_AUTH_NTLM_BLOB_Command Message 14 2.2.1.8 SMTP_NTLM_Not_Supported_Response Message 14 2.2.1.9 EHLO Discovery Message 14 2.2.2 SMTP Server Messages 14 2.2.3 SMTP Client Messages 14 2.2.3 SMTP Client Messages 14 2.2.3 SMTP Client Messages 15 3 Protocol Details 16 3.1 Client Details 16 3.1.1 Abstract Data Model 16 3.1.2 Timers 17 3.1.3 Initialization 17 3.1.4 Higher-Layer Triggered Events 17 3.1.4.1 Sending an SMTP_AUTH_NTLM_Initiation_Command Message 18 3.1.5.1 Receiving an SMTP_AUTH_NTLM_BLOB_Command Message 18 3.1.5.1 Receiving an SMTP_NTLM_Supported_Response Message 18 3.1.5.1 Receiving an SMTP_NTLM_Supported_Response Message 19 3.1.5.3 Receiving an SMTP_NTLM_NTLM_BLOB_Response Message 19 3.1.5.4 Receiving an SMTP_AUTH_NTLM_Succeeded_Response Message 19 3.1.5.4 Receiving a		
2.2.1.8 SMTP_NTLM_Not_Supported_Response Message 14 2.2.1.9 EHLO Discovery Message 14 2.2.2 SMTP Server Messages 14 2.2.3 SMTP Client Messages 15 3 Protocol Details 16 3.1 Client Details 16 3.1.1 Abstract Data Model 16 3.1.1.1 SMTP State Model 16 3.1.2 Timers 17 3.1.3 Initialization 17 3.1.4 Higher-Layer Triggered Events 17 3.1.4.1 Sending an SMTP_AUTH_NTLM_Initiation_Command Message 18 3.1.5.1 Receiving an SMTP_AUTH_NTLM_BLOB_Command Message 18 3.1.5.1 Receiving an SMTP_NTLM_Supported_Response Message 18 3.1.5.2 Receiving an SMTP_NTLM_Not_Supported_Response Message 18 3.1.5.3 Receiving an SMTP_AUTH_NTLM_BLOB_Response Message 19 3.1.5.3.1 Error from NTLM 19 3.1.5.3.2 NTLM Reports Success and Returns an NTLM Message 19 3.1.5.4 Receiving an SMTP_AUTH_NTLM_Succeeded_Response Message 19 3.1		
2.2.1.9 EHLO Discovery Message 14 2.2.2 SMTP Server Messages 14 2.2.3 SMTP Client Messages 15 3 Protocol Details 16 3.1 Client Details 16 3.1.1 Abstract Data Model 16 3.1.1 SMTP State Model 16 3.1.2 Timers 17 3.1.3 Initialization 17 3.1.4 Higher-Layer Triggered Events 17 3.1.4.1 Sending an SMTP_AUTH_NTLM_Initiation_Command Message 17 3.1.4.2 Sending an SMTP_AUTH_NTLM_BLOB_Command Message 18 3.1.5.1 Receiving an SMTP_NTLM_Supported_Response Message 18 3.1.5.2 Receiving an SMTP_NTLM_Supported_Response Message 18 3.1.5.3 Receiving an SMTP_AUTH_NTLM_BLOB_Response Message 19 3.1.5.3.1 Error from NTLM 19 3.1.5.3.2 NTLM Reports Success and Returns an NTLM Message 19 3.1.5.4 Receiving an SMTP_AUTH_NTLM_Succeeded_Response Message 19 3.1.5.5 Receiving an SMTP_AUTH_Other_Failure_Response Message 19 3.1.5.6		
2.2.2 SMTP Server Messages 14 2.2.3 SMTP Client Messages 15 3 Protocol Details 16 3.1 Client Details 16 3.1.1 Abstract Data Model 16 3.1.2 Timers 16 3.1.3 Initialization 16 3.1.4 Higher-Layer Triggered Events 17 3.1.4.1 Sending an SMTP_AUTH_NTLM_Initiation_Command Message 17 3.1.4.2 Sending an SMTP_AUTH_NTLM_BLOB_Command Message 18 3.1.5.1 Receiving an SMTP_NTLM_Supported_Response Message 18 3.1.5.2 Receiving an SMTP_NTLM_Not_Supported_Response Message 18 3.1.5.3 Receiving an SMTP_AUTH_NTLM_BLOB_Response Message 19 3.1.5.3.1 Error from NTLM 19 3.1.5.3.2 NTLM Reports Success and Returns an NTLM Message 19 3.1.5.4 Receiving an SMTP_AUTH_NTLM_Succeeded_Response Message 19 3.1.5.5 Receiving an SMTP_AUTH_NTLM_Succeeded_Response Message 19 3.1.5.6 Receiving an SMTP_AUTH_Other_Failure_Response Message 19 3.1.5.7 Receiving an SMTP_AUTH_Other_		
2.2.3 SMTP Client Messages 15 3 Protocol Details 16 3.1 Client Details 16 3.1.1 Abstract Data Model 16 3.1.1 SMTP State Model 16 3.1.2 Timers 17 3.1.3 Initialization 17 3.1.4 Higher-Layer Triggered Events 17 3.1.4.1 Sending an SMTP_AUTH_NTLM_Initiation_Command Message 17 3.1.4.2 Sending an SMTP_AUTH_NTLM_BLOB_Command Message 18 3.1.5.1 Receiving an SMTP_NTLM_Supported_Response Message 18 3.1.5.2 Receiving an SMTP_NTLM_Not_Supported_Response Message 18 3.1.5.3 Receiving an SMTP_AUTH_NTLM_BLOB_Response Message 19 3.1.5.3.1 Error from NTLM 19 3.1.5.3.1 Error from NTLM 19 3.1.5.4 Receiving an SMTP_AUTH_NTLM_Succeeded_Response Message 19 3.1.5.5 Receiving an SMTP_AUTH_NTLM_Succeeded_Response Message 19 3.1.5.6 Receiving an SMTP_AUTH_NTLM_Succeeded_Response Message 19 3.1.5.6 Receiving an SMTP_AUTH_Other_Failure_Response Message 19		
3 Protocol Details. 16 3.1 Client Details. 16 3.1.1 Abstract Data Model 16 3.1.1.1 SMTP State Model 16 3.1.2 Timers 17 3.1.3 Initialization 17 3.1.4 Higher-Layer Triggered Events. 17 3.1.4.1 Sending an SMTP_AUTH_NTLM_Initiation_Command Message. 17 3.1.4.2 Sending an SMTP_AUTH_NTLM_BLOB_Command Message. 18 3.1.5 Message Processing Events and Sequencing Rules. 18 3.1.5.1 Receiving an SMTP_NTLM_Supported_Response Message 18 3.1.5.2 Receiving an SMTP_AUTH_NTLM_BLOB_Response Message 19 3.1.5.3.1 Error from NTLM 19 3.1.5.4 Receiving an SMTP_AUTH_NTLM_Succeeded_Response Message 19 3.1.5.5 Receiving an SMTP_AUTH_NTLM_Succeeded_Response Message 19 3.1.5.5 Receiving an SMTP_AUTH_Cother_Failure_Response Message 19 3.1.5.4 Receiving an SMTP_AUTH_Other_Failure_Response Message 19 3.1.5.6 Receiving an SMTP_AUTH_Cother_Failure_Response Message 19 3.1.5.6		
3.1 Client Details. 16 3.1.1 Abstract Data Model 16 3.1.1 SMTP State Model 16 3.1.2 Timers 17 3.1.3 Initialization 17 3.1.4 Higher-Layer Triggered Events 17 3.1.4.1 Sending an SMTP_AUTH_NTLM_Initiation_Command Message 17 3.1.4.2 Sending an SMTP_AUTH_NTLM_BLOB_Command Message 18 3.1.5 Message Processing Events and Sequencing Rules 18 3.1.5.1 Receiving an SMTP_NTLM_Supported_Response Message 18 3.1.5.2 Receiving an SMTP_AUTH_NTLM_BLOB_Response Message 19 3.1.5.3 Receiving an SMTP_AUTH_NTLM_BLOB_Response Message 19 3.1.5.3.1 Error from NTLM 19 3.1.5.3.2 NTLM Reports Success and Returns an NTLM Message 19 3.1.5.4 Receiving an SMTP_AUTH_NTLM_Succeeded_Response Message 19 3.1.5.5 Receiving an SMTP_AUTH_Cother_Failure_Response Message 19 3.1.5.6 Receiving an SMTP_AUTH_Other_Failure_Response Message 19 3.1.5.6 Receiving an SMTP_AUTH_Other_Failure_Response Message 19		
3.1.1 Abstract Data Model 16 3.1.1.1 SMTP State Model 16 3.1.2 Timers 17 3.1.3 Initialization 17 3.1.4 Higher-Layer Triggered Events 17 3.1.4.1 Sending an SMTP_AUTH_NTLM_Initiation_Command Message 17 3.1.4.2 Sending an SMTP_AUTH_NTLM_BLOB_Command Message 18 3.1.5 Message Processing Events and Sequencing Rules 18 3.1.5.1 Receiving an SMTP_NTLM_Supported_Response Message 18 3.1.5.2 Receiving an SMTP_AUTH_NTLM_BLOB_Response Message 19 3.1.5.3 Receiving an SMTP_AUTH_NTLM_BLOB_Response Message 19 3.1.5.3.1 Error from NTLM 19 3.1.5.3.2 NTLM Reports Success and Returns an NTLM Message 19 3.1.5.4 Receiving an SMTP_AUTH_NTLM_Succeeded_Response Message 19 3.1.5.5 Receiving an SMTP_AUTH_Fail_Response Message 19 3.1.5.6 Receiving an SMTP_AUTH_Other_Failure_Response Message 19 3.1.5.7 Receiving an SMTP_AUTH_Other_Failure_Response Message 19 3.1.5.6 Timer Events 19 <td< th=""><th></th><th></th></td<>		
3.1.1.1 SMTP State Model	3.1 Client Details	16
3.1.2Timers173.1.3Initialization173.1.4Higher-Layer Triggered Events173.1.4.1Sending an SMTP_AUTH_NTLM_Initiation_Command Message173.1.4.2Sending an SMTP_AUTH_NTLM_BLOB_Command Message183.1.5Message Processing Events and Sequencing Rules183.1.5.1Receiving an SMTP_NTLM_Supported_Response Message183.1.5.2Receiving an SMTP_NTLM_Not_Supported_Response Message183.1.5.3Receiving an SMTP_AUTH_NTLM_BLOB_Response Message193.1.5.3.1Error from NTLM193.1.5.4Receiving an SMTP_AUTH_NTLM_Succeeded_Response Message193.1.5.5Receiving an SMTP_AUTH_NTLM_Succeeded_Response Message193.1.5.6Receiving an SMTP_AUTH_Gail_Response Message193.1.5.7Receiving an SMTP_AUTH_Other_Failure_Response Message193.1.5.7Receiving an SMTP_AUTH_Other_Failure_Response Message193.1.5.7Receiving an SMTP_AUTH_Other_Failure_Response Message193.1.5.6Receiving an SMTP_AUTH_Other_Failure_Response Message193.1.6Timer Events193.1.7Other Local Events20		
3.1.3Initialization173.1.4Higher-Layer Triggered Events173.1.4.1Sending an SMTP_AUTH_NTLM_Initiation_Command Message173.1.4.2Sending an SMTP_AUTH_NTLM_BLOB_Command Message183.1.5Message Processing Events and Sequencing Rules183.1.5.1Receiving an SMTP_NTLM_Supported_Response Message183.1.5.2Receiving an SMTP_NTLM_Not_Supported_Response Message183.1.5.3Receiving an SMTP_AUTH_NTLM_BLOB_Response Message193.1.5.3.1Error from NTLM193.1.5.3.2NTLM Reports Success and Returns an NTLM Message193.1.5.5Receiving an SMTP_AUTH_NTLM_Succeeded_Response Message193.1.5.6Receiving an SMTP_AUTH_Cother_Failure_Response Message193.1.6Timer Events193.1.7Other Local Events20	3.1.1.1 SMTP State Model	16
3.1.4Higher-Layer Triggered Events173.1.4.1Sending an SMTP_AUTH_NTLM_Initiation_Command Message173.1.4.2Sending an SMTP_AUTH_NTLM_BLOB_Command Message183.1.5Message Processing Events and Sequencing Rules183.1.5.1Receiving an SMTP_NTLM_Supported_Response Message183.1.5.2Receiving an SMTP_NTLM_Supported_Response Message183.1.5.3Receiving an SMTP_AUTH_NTLM_BLOB_Response Message193.1.5.3.1Error from NTLM193.1.5.3.2NTLM Reports Success and Returns an NTLM Message193.1.5.5Receiving an SMTP_AUTH_NTLM_Succeeded_Response Message193.1.5.6Receiving an SMTP_AUTH_Cother_Failure_Response Message193.1.6Timer Events19		
3.1.4.1 Sending an SMTP_AUTH_NTLM_Initiation_Command Message. 17 3.1.4.2 Sending an SMTP_AUTH_NTLM_BLOB_Command Message. 18 3.1.4.2 Sending an SMTP_AUTH_NTLM_BLOB_Command Message. 18 3.1.5 Message Processing Events and Sequencing Rules. 18 3.1.5.1 Receiving an SMTP_NTLM_Supported_Response Message 18 3.1.5.2 Receiving an SMTP_NTLM_Supported_Response Message 18 3.1.5.3 Receiving an SMTP_AUTH_NTLM_BLOB_Response Message 19 3.1.5.3 Receiving an SMTP_AUTH_NTLM_BLOB_Response Message 19 3.1.5.3.1 Error from NTLM 19 3.1.5.3.2 NTLM Reports Success and Returns an NTLM Message 19 3.1.5.4 Receiving an SMTP_AUTH_NTLM_Succeeded_Response Message 19 3.1.5.5 Receiving an SMTP_AUTH_Fail_Response Message 19 3.1.5.6 Receiving an SMTP_AUTH_Other_Failure_Response Message 19 3.1.6 Timer Events 19 3.1.7 Other Local Events 20	3.1.3 Initialization	17
3.1.4.2 Sending an SMTP_AUTH_NTLM_BLOB_Command Message 18 3.1.5 Message Processing Events and Sequencing Rules 18 3.1.5.1 Receiving an SMTP_NTLM_Supported_Response Message 18 3.1.5.2 Receiving an SMTP_NTLM_Supported_Response Message 18 3.1.5.3 Receiving an SMTP_NTLM_Not_Supported_Response Message 18 3.1.5.3 Receiving an SMTP_AUTH_NTLM_BLOB_Response Message 19 3.1.5.3.1 Error from NTLM 19 3.1.5.3.2 NTLM Reports Success and Returns an NTLM Message 19 3.1.5.4 Receiving an SMTP_AUTH_NTLM_Succeeded_Response Message 19 3.1.5.5 Receiving an SMTP_AUTH_Fail_Response Message 19 3.1.5.6 Receiving an SMTP_AUTH_Other_Failure_Response Message 19 3.1.6 Timer Events 19 3.1.7 Other Local Events 20		
3.1.5 Message Processing Events and Sequencing Rules 18 3.1.5.1 Receiving an SMTP_NTLM_Supported_Response Message 18 3.1.5.2 Receiving an SMTP_NTLM_Not_Supported_Response Message 18 3.1.5.3 Receiving an SMTP_AUTH_NTLM_BLOB_Response Message 19 3.1.5.3.1 Error from NTLM 19 3.1.5.3.2 NTLM Reports Success and Returns an NTLM Message 19 3.1.5.4 Receiving an SMTP_AUTH_NTLM_Succeeded_Response Message 19 3.1.5.5 Receiving an SMTP_AUTH_Fail_Response Message 19 3.1.5.6 Receiving an SMTP_AUTH_Other_Failure_Response Message 19 3.1.5.7 Receiving an SMTP_AUTH_Other_Failure_Response Message 19 3.1.5.6 Receiving an SMTP_AUTH_Other_Failure_Response Message 19 3.1.6 Timer Events 19 3.1.7 Other Local Events 20		
3.1.5.1 Receiving an SMTP_NTLM_Supported_Response Message 18 3.1.5.2 Receiving an SMTP_NTLM_Not_Supported_Response Message 18 3.1.5.3 Receiving an SMTP_AUTH_NTLM_BLOB_Response Message 19 3.1.5.3.1 Error from NTLM 19 3.1.5.3.2 NTLM Reports Success and Returns an NTLM Message 19 3.1.5.4 Receiving an SMTP_AUTH_NTLM_Succeeded_Response Message 19 3.1.5.5 Receiving an SMTP_AUTH_Fail_Response Message 19 3.1.5.6 Receiving an SMTP_AUTH_Other_Failure_Response Message 19 3.1.5.7 Other Local Events 20		
3.1.5.2 Receiving an SMTP_NTLM_Not_Supported_Response Message 18 3.1.5.3 Receiving an SMTP_AUTH_NTLM_BLOB_Response Message 19 3.1.5.3.1 Error from NTLM 19 3.1.5.3.2 NTLM Reports Success and Returns an NTLM Message 19 3.1.5.4 Receiving an SMTP_AUTH_NTLM_Succeeded_Response Message 19 3.1.5.5 Receiving an SMTP_AUTH_Fail_Response Message 19 3.1.5.6 Receiving an SMTP_AUTH_Other_Failure_Response Message 19 3.1.5.7 Other Local Events 20		
3.1.5.3 Receiving an SMTP_AUTH_NTLM_BLOB_Response Message 19 3.1.5.3.1 Error from NTLM 19 3.1.5.3.2 NTLM Reports Success and Returns an NTLM Message 19 3.1.5.4 Receiving an SMTP_AUTH_NTLM_Succeeded_Response Message 19 3.1.5.5 Receiving an SMTP_AUTH_Fail_Response Message 19 3.1.5.6 Receiving an SMTP_AUTH_Other_Failure_Response Message 19 3.1.5.7 Other Local Events 20		
3.1.5.3.1 Error from NTLM 19 3.1.5.3.2 NTLM Reports Success and Returns an NTLM Message 19 3.1.5.4 Receiving an SMTP_AUTH_NTLM_Succeeded_Response Message 19 3.1.5.5 Receiving an SMTP_AUTH_Fail_Response Message 19 3.1.5.6 Receiving an SMTP_AUTH_Other_Failure_Response Message 19 3.1.5.6 Receiving an SMTP_AUTH_Other_Failure_Response Message 19 3.1.6 Timer Events 19 3.1.7 Other Local Events 20		
3.1.5.3.2 NTLM Reports Success and Returns an NTLM Message 19 3.1.5.4 Receiving an SMTP_AUTH_NTLM_Succeeded_Response Message 19 3.1.5.5 Receiving an SMTP_AUTH_Fail_Response Message 19 3.1.5.6 Receiving an SMTP_AUTH_Other_Failure_Response Message 19 3.1.6 Timer Events 19 3.1.7 Other Local Events 20	3.1.5.3 Receiving an SMTP_AUTH_NTLM_BLOB_Response Message	19
3.1.5.4 Receiving an SMTP_AUTH_NTLM_Succeeded_Response Message 19 3.1.5.5 Receiving an SMTP_AUTH_Fail_Response Message 19 3.1.5.6 Receiving an SMTP_AUTH_Other_Failure_Response Message 19 3.1.6 Timer Events 19 3.1.7 Other Local Events 20		
3.1.5.5Receiving an SMTP_AUTH_Fail_Response Message193.1.5.6Receiving an SMTP_AUTH_Other_Failure_Response Message193.1.6Timer Events193.1.7Other Local Events20		
3.1.5.6Receiving an SMTP_AUTH_Other_Failure_Response Message193.1.6Timer Events193.1.7Other Local Events20		
3.1.6 Timer Events 19 3.1.7 Other Local Events 20		
3.1.7 Other Local Events 20	5 5	
3.2 Server Details		
	3.2 Server Details	20

[MS-SMTPNTLM] — v20140502 NT LAN Manager (NTLM) Authentication: Simple Mail Transfer Protocol (SMTP) Extension

Copyright © 2014 Microsoft Corporation.

3.2.1 Abstract Data Model	20
3.2.1.1 SMTP State Model	20
3.2.2 Timers	
3.2.3 Initialization	22
3.2.4 Higher-Layer Triggered Events	22
3.2.5 Message Processing Events and Sequencing Rules	22
3.2.5.1 Receiving an SMTP_AUTH_NTLM_Initiation_Command Message	22
3.2.5.2 Receiving an SMTP_AUTH_NTLM_BLOB_Command Message	22
3.2.5.2.1 NTLM Returns Success, Returning an NTLM Message	23
3.2.5.2.2 NTLM Returns Success, Indicating that the Authentication Completed	
Successfully	23
3.2.5.2.3 NTLM Returns Status, Indicating that the User Name or Password Is	
Incorrect	
3.2.5.2.4 NTLM Returns a Failure Status, Indicating Any Other Error	
3.2.6 Timer Events	
3.2.7 Other Local Events	24
4 Protocol Examples	
4.1 SMTP Client Successfully Authenticating to an SMTP Server	
4.2 SMTP Client Not Successfully Authenticating to an SMTP Server	
5 Security	20
5.1 Security Considerations for Implementers	
5.2 Index of Security Parameters	
6 Appendix A: Product Behavior	
7 Change Tracking	32
8 Index	22
0 IIIUCA	

Copyright © 2014 Microsoft Corporation.

1 Introduction

The NT LAN Manager (NTLM) Authentication: Simple Mail Transfer Protocol (SMTP) Extension specifies the use of **NTLM** authentication (as specified in [MS-NLMP]) by the **Simple Mail Transfer Protocol (SMTP)** to facilitate client authentication to a Windows SMTP server. SMTP specifies a protocol for reliable and efficient transmission of email. A detailed definition of SMTP is specified in [RFC5321] and [RFC5322].

The NT LAN Manager (NTLM) Authentication: Simple Mail Transfer Protocol (SMTP) Extension uses the SMTP-AUTH command (as specified in [RFC2554] section 4) and **SMTP** response codes to negotiate NTLM authentication and send authentication data.

Sections 1.8, 2, and 3 of this specification are normative and can contain the terms MAY, SHOULD, MUST, MUST NOT, and SHOULD NOT as defined in RFC 2119. Sections 1.5 and 1.9 are also normative but cannot contain those terms. All other sections and examples in this specification are informative.

1.1 Glossary

The following terms are defined in [MS-GLOS]:

base64 challenge/response authentication NT LAN Manager (NTLM) Authentication Protocol Simple Authentication and Security Layer (SASL) Simple Mail Transfer Protocol (SMTP)

The following terms are specific to this document:

AUTH command: A **Simple Mail Transfer Protocol (SMTP)** command that is used to send authentication information, as specified in [RFC2554]. The structure of the **AUTH command** (as used in the NT LAN Manager (NTLM) Authentication: Simple Mail Transfer Protocol (SMTP) Extension) is as follows.

AUTH NTLM<CR><LF>

Or, optionally, it is as follows.

AUTH NTLM [initial-response]<CR><LF>

Both command forms are accepted, as required by the RFC.

connection-oriented NTLM: One of the two variants of the NT LAN Manager (NTLM) Authentication Protocol.

NTLM AUTHENTICATE_MESSAGE: The NTLM AUTHENTICATE_MESSAGE packet defines an NTLM authenticate message that is sent from the client to the server after the NTLM CHALLENGE_MESSAGE is processed by the client. Message structure and other details of this packet are specified in [MS-NLMP].

Copyright © 2014 Microsoft Corporation.

- NTLM CHALLENGE_MESSAGE: The NTLM CHALLENGE_MESSAGE packet defines an NTLM challenge message that is sent from the server to the client. NTLM CHALLENGE_MESSAGE is generated by the local NTLM software and passed to the application that supports embedded NTLM authentication. This message is used by the server to challenge the client to prove its identity. Message structure and other details of this packet are specified in [MS-NLMP].
- NTLM message: An NTLM message carries authentication information. Its payload data is passed to the application that supports embedded NTLM authentication by the NTLM software installed on the local computer. NTLM messages are transmitted between the client and server embedded within the application protocol that is using NTLM authentication. There are three types of NTLM messages:
 - NTLM NEGOTIATE_MESSAGE
 - NTLM CHALLENGE_MESSAGE
 - NTLM AUTHENTICATE_MESSAGE
- NTLM NEGOTIATE_MESSAGE: The NEGOTIATE_MESSAGE packet defines an NTLM negotiate message that is sent from the client to the server. The NTLM NEGOTIATE_MESSAGE is generated by the local NTLM software and passed to the application that supports embedded NTLM authentication. This message allows the client to specify its supported NTLM options to the server. Message structure and other details are specified in [MS-NLMP].

NTLM software: Software that implements the NT LAN Manager (NTLM) Authentication Protocol.

MAY, SHOULD, MUST, SHOULD NOT, MUST NOT: These terms (in all caps) are used as specified in [RFC2119]. All statements of optional behavior use either MAY, SHOULD, or SHOULD NOT.

1.2 References

References to Microsoft Open Specifications documentation do not include a publishing year because links are to the latest version of the documents, which are updated frequently. References to other documents include a publishing year when one is available.

1.2.1 Normative References

We conduct frequent surveys of the normative references to assure their continued availability. If you have any issue with finding a normative reference, please contact <u>dochelp@microsoft.com</u>. We will assist you in finding the relevant information.

[MS-NLMP] Microsoft Corporation, "<u>NT LAN Manager (NTLM) Authentication Protocol</u>".

[RFC1521] Borenstein, N., and Freed, N., "MIME (Multipurpose Internet Mail Extensions) Part One: Mechanisms for Specifying and Describing the Format of Internet Message Bodies", RFC 1521, September, 1993, <u>http://www.ietf.org/rfc/rfc1521.txt</u>

[RFC2119] Bradner, S., "Key words for use in RFCs to Indicate Requirement Levels", BCP 14, RFC 2119, March 1997, <u>http://www.rfc-editor.org/rfc/rfc2119.txt</u>

[RFC2554] Myers, J., "SMTP Service Extension for Authentication", RFC 2554, March, 1999, http://www.ietf.org/rfc/rfc2554.txt

[RFC4234] Crocker, D., Ed., and Overell, P., "Augmented BNF for Syntax Specifications: ABNF", RFC 4234, October 2005, <u>http://www.ietf.org/rfc/rfc4234.txt</u>

[MS-SMTPNTLM] — v20140502 NT LAN Manager (NTLM) Authentication: Simple Mail Transfer Protocol (SMTP) Extension

Copyright © 2014 Microsoft Corporation.

[RFC5321] Klensin, J., "Simple Mail Transfer Protocol", RFC 5321, October 2008, <u>http://rfc-editor.org/rfc/rfc5321.txt</u>

[RFC5322] Resnick, P., Ed., "Internet Message Format", RFC 5322, October 2008, http://www.ietf.org/rfc/rfc5322.txt

1.2.2 Informative References

[MS-GLOS] Microsoft Corporation, "Windows Protocols Master Glossary".

[MSKB-163846] Microsoft Corporation, "SID Values For Default Windows NT Installations", Version 2.1, November 2006, <u>http://support.microsoft.com/kb/163846</u>

[SSPI] Microsoft Corporation, "SSPI", <u>http://msdn.microsoft.com/en-us/library/aa380493.aspx</u>

1.3 Overview

Client applications that connect to the Simple Mail Transfer Protocol (SMTP) service on supported operating systems (see section <u>6</u>) can use NT LAN Manager Protocol (NTLM) authentication, as specified in <u>[MS-NLMP]</u>.

The NT LAN Manager (NTLM) Authentication: Simple Mail Transfer Protocol (SMTP) Extension specifies how an SMTP client and SMTP server can use the NTLM Authentication Protocol, as specified in [MS-NLMP], so that the SMTP server can authenticate the SMTP client. The NTLM Authentication Protocol, as specified in [MS-NLMP], is a **challenge/response authentication** protocol that depends on the application layer protocols to transport NTLM packets from client to server and from server to client.

The NT LAN Manager (NTLM) Authentication: Simple Mail Transfer Protocol (SMTP) Extension defines how SMTP is extended to perform authentication using the NTLM Authentication Protocol, as specified in [MS-NLMP]. The SMTP standard defines an extensibility mechanism for arbitrary authentication protocols to be plugged in to the core protocol. This mechanism is the SMTP-AUTH mechanism.

The NT LAN Manager (NTLM) Authentication: Simple Mail Transfer Protocol (SMTP) Extension is an embedded protocol in which NTLM authentication data is first transformed into a **base64** representation (as specified in [RFC1521]) and then formatted by padding with SMTP status codes and SMTP keywords, as defined by the AUTH mechanism. The base64 encoding and the formatting are very rudimentary and solely intended to make the NTLM data look like other SMTP commands and responses. The following diagram illustrates the sequence of transformations performed on an **NTLM message** to produce a message that can be sent over SMTP.

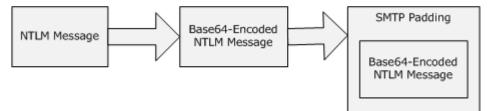


Figure 1: Relationship between NTLM message and SMTP (NTLM Authentication Protocol message)

The NT LAN Manager (NTLM) Authentication: Simple Mail Transfer Protocol (SMTP) Extension is a pass-through protocol that does not specify the structure of NTLM information. Instead, the protocol

[MS-SMTPNTLM] — v20140502 NT LAN Manager (NTLM) Authentication: Simple Mail Transfer Protocol (SMTP) Extension

Copyright © 2014 Microsoft Corporation.

relies on the software that implements the NTLM Authentication Protocol (as specified in [MS-NLMP]) to process each NTLM message to be sent or received.

The NT LAN Manager (NTLM) Authentication: Simple Mail Transfer Protocol (SMTP) Extension defines both server and client roles.

When SMTP requests NTLM authentication, it interacts with the **NTLM software** appropriately. An overview of this interaction follows:

If acting as an SMTP client:

- 1. The NTLM software returns the first NTLM message to the client to be sent to the server.
- 2. The client should apply both the base64 encoding and SMTP padding transformations mentioned earlier (and described in detail later in this document) to produce an SMTP message, and then send this message to the server.
- 3. The client should wait for a response from the server. When the response is received, the client determines whether the response indicates either the end of authentication (success or failure) or the continuation of authentication.
- 4. If the authentication is continuing, the response message is stripped of the SMTP padding, is base64 decoded, and is passed into the NTLM software, on which the NTLM software may return another NTLM message that needs to be sent to the server. Steps 2 through 4 are repeated until authentication succeeds or fails.

If acting as an SMTP server:

- 1. The server waits to receive the first SMTP authentication message from the client.
- 2. When an SMTP message is received from the client, the SMTP padding is removed, the message is base64-decoded, and the resulting NTLM message is passed into the NTLM software.
- 3. The NTLM software will return a status indicating whether authentication completed successfully, failed, or more NTLM messages need to be exchanged to complete the authentication.
- 4. If the authentication is continuing, the NTLM software will return an NTLM message that needs to be sent to the client. This message is base64-encoded, and the SMTP padding is applied and sent to the client. Steps 2 through 4 are repeated until authentication succeeds or fails.

The sequence that follows shows the typical flow of packets between a client and server once NTLM authentication has been selected:

- 1. The SMTP client sends an **NTLM NEGOTIATE_MESSAGE** embedded in an <u>SMTP_AUTH_NTLM_BLOB_Command</u> packet to the server.
- 2. On receiving the SMTP packet with NTLM NEGOTIATE_MESSAGE, the server sends an **NTLM CHALLENGE_MESSAGE** embedded in an SMTP packet to the client.
- In response, the SMTP client sends an NTLM AUTHENTICATE_MESSAGE embedded in an SMTP packet.
- 4. The server then sends an SMTP response to the client to successfully complete the authentication process.

The NTLM NEGOTIATE_MESSAGE, NTLM CHALLENGE_MESSAGE, and NTLM AUTHENTICATE_MESSAGE packets contain NTLM authentication data that must be processed by the

[MS-SMTPNTLM] — v20140502 NT LAN Manager (NTLM) Authentication: Simple Mail Transfer Protocol (SMTP) Extension

Copyright © 2014 Microsoft Corporation.

NTLM software installed on the local computer. How to retrieve and process NTLM messages is specified in [MS-NLMP].

Implementers of the NT LAN Manager (NTLM) Authentication: Simple Mail Transfer Protocol (SMTP) Extension must possess a working knowledge of the following:

- Simple Mail Transfer Protocol (SMTP), as specified in [RFC5321] and [RFC5322]
- Multipurpose Internet Mail Extensions (MIME) base64 encoding method, as specified in [RFC1521]
- NTLM Authentication Protocol, as specified in [MS-NLMP]

1.4 Relationship to Other Protocols

The NT LAN Manager (NTLM) Authentication: Simple Mail Transfer Protocol (SMTP) Extension uses the SMTP-AUTH extension mechanism, as specified in [RFC2554], and is an embedded protocol. Unlike stand-alone application protocols, such as Telnet or Hypertext Transfer Protocol (HTTP), NTLM Authentication: SMTP Extension packets are embedded in Simple Mail Transfer Protocol (SMTP) commands and server responses.

SMTP specifies only the sequence in which an SMTP server and an SMTP client must exchange NTLM messages to successfully authenticate the client to the server. It does not specify how the client obtains NTLM messages from the local NTLM software or how the SMTP server should process NTLM messages. The SMTP client and SMTP server implementations depend on the availability of an implementation of the NTLM Authentication Protocol (as specified in [MS-NLMP]) to obtain and process NTLM messages and on the availability of the base64 encoding and decoding mechanisms (as specified in [RFC1521]) to encode and decode the NTLM messages embedded in SMTP packets.

1.5 Prerequisites/Preconditions

Because the NT LAN Manager (NTLM) Authentication: Simple Mail Transfer Protocol (SMTP) Extension depends on NTLM to authenticate the client to the server, both server and client must have access to an implementation of the NTLM Authentication Protocol (as specified in [MS-NLMP]) that is capable of supporting **connection-oriented NTLM**.<1>

1.6 Applicability Statement

The NT LAN Manager (NTLM) Authentication: Simple Mail Transfer Protocol (SMTP) Extension must be used by an SMTP client and an SMTP server when the SMTP client authenticates to the SMTP server by using NTLM authentication.

1.7 Versioning and Capability Negotiation

This document covers versioning issues in the following areas:

- Security and Authentication Methods: The NT LAN Manager (NTLM) Authentication: Simple Mail Transfer Protocol (SMTP) Extension supports the NTLM version 1 and NTLM version 2 authentication methods, as specified in [MS-NLMP].
- Capability Negotiation: The NTLM Authentication: SMTP Extension does not support negotiation of the NTLM Authentication Protocol (as specified in [MS-NLMP]) version to use. Instead, the NTLM Authentication Protocol (as specified in [MS-NLMP]) version must be configured on both the client and the server prior to authentication. NTLM Authentication Protocol (as specified in [MS-NLMP]) version mismatches are handled by the NTLM Authentication Protocol (as specified in [MS-NLMP]) implementation, and not by SMTP.

Copyright © 2014 Microsoft Corporation.

The SMTP Service Extension for Authentication (as specified in [RFC2554]) does document the framework within which SMTP clients may discover (and SMTP servers may advertise) the capability to perform any given authentication mechanism, including (in particular) NTLM.

The client discovers if the server supports NTLM AUTH through the SMTP-EHLO, at which time the server responds with a standard EHLO response, as specified in [RFC2821]. The EHLO keyword that is advertised if NTLM authentication is supported is "NTLM". NTLM is an **SASL** mechanism (as defined in [RFC2554] section 3 bullet 3). The messages involved are formally specified in other sections of this document.

1.8 Vendor-Extensible Fields

None.

1.9 Standards Assignments

None.

2 Messages

2.1 Transport

The NT LAN Manager (NTLM) Authentication: Simple Mail Transfer Protocol (SMTP) Extension does not establish transport connections. Instead, its messages are encapsulated in SMTP commands and responses. How NTLM Authentication: SMTP Extension messages must be encapsulated in SMTP commands is specified in section <u>2.2</u>.

2.2 Message Syntax

NT LAN Manager (NTLM) Authentication: Simple Mail Transfer Protocol (SMTP) Extension messages are divided into two categories, depending on whether the message is sent by the server or the client.

The formal syntax of messages is provided in Augmented Backus-Naur Form (ABNF), as specified in [RFC4234].

2.2.1 SMTP AUTH Extensions

The first category of SMTP messages is within the SMTP-AUTH extensibility framework. These messages are defined in [RFC2554]. The NT LAN Manager (NTLM) Authentication: Simple Mail Transfer Protocol (SMTP) Extension introduces the following messages, as specified in sections 2.2.1.1 through 2.2.1.9.

The client can receive any one of the following responses during authentication:

- <u>SMTP AUTH NTLM BLOB Response</u>
- <u>SMTP AUTH Fail Response</u>
- <u>SMTP AUTH Other Failure Response</u>
- <u>SMTP AUTH NTLM Succeeded Response</u>

Note that the syntax and meaning of these messages are completely defined by [RFC2554] except for the SMTP_AUTH_NTLM_BLOB_Response message, for which [RFC2554] does not define the data encapsulated within the SMTP message and leaves the definition and processing of that data to the extension mechanism. This specification will focus on precisely defining that data.

2.2.1.1 SMTP_AUTH_NTLM_Initiation_Command Message

The SMTP_AUTH_NTLM_Initiation_Command message initiates the NTLM authentication process for SMTP.

[RFC2554] section 4 defines the syntax of the SMTP **AUTH command** and related commands (for example, EHLO) to initiate authentication. The mechanism name for NTLM authentication is defined to be the string "NTLM" for the NTLM Authentication: SMTP Extension.

2.2.1.2 SMTP_NTLM_Supported_Response Message

The SMTP_NTLM_Supported_Response message indicates that the server supports NTLM authentication for SMTP.

Copyright © 2014 Microsoft Corporation.

If the [initial-response] string is not supplied in the client <u>SMTP_AUTH_NTLM_Initiation_Command</u> message, and NTLM is supported, the SMTP server will respond with an SMTP message prefixed with a status code of 334 to indicate that NTLM is supported. The only data in this message that is useful is the status code 334. The remaining data is a human-readable ASCII string whose contents are constrained by the specifications in section 4.5.3 in [RFC2821]. This data has no bearing on the authentication. The syntax of this command is shown as follows.

334 <human-readable-string><CR><LF>

A human-readable-string is formally defined in ABNF as follows.

human-readable-string = *CHAR

Note CHAR is the US-ASCII character set, excluding NULL.

2.2.1.3 SMTP_AUTH_NTLM_BLOB_Response Message

The SMTP_AUTH_NTLM_BLOB_Response message is defined as follows. This message is partially defined in [RFC2554] section 4 as a "server challenge response". The 334 status code indicates ongoing authentication and indicates that the <base64-encoded-NTLM-message> is to be processed by the authentication subsystem.

334 <base64-encoded-NTLM-message><CR><LF>

Note that status code 334 is also returned by the <u>SMTP_NTLM_Supported_Response</u> message.

2.2.1.4 SMTP_AUTH_Fail_Response Message

SMTP_AUTH_Fail_Response is defined as follows. This message, identified by the 535 status code, is defined in [RFC2554] section 4, and indicates that the authentication has terminated unsuccessfully because the user name or password is incorrect.

535 5.7.3 <human-readable-string><CR><LF>

2.2.1.5 SMTP_AUTH_Other_Failure_Response Message

The SMTP_AUTH_Other_Failure_Response message is defined as follows. This is actually a class of messages whose syntax and interpretation are defined in [RFC2821] section 4.2 and [RFC2554] sections 4 and 6. They indicate an abnormal termination of the NTLM authentication negotiation, which may occur for various reasons such as software errors, lack of system resources, and so on. For the purposes of this document, SMTP_AUTH_Other_Failure_Response is defined as any SMTP message other than <u>SMTP_AUTH_NTLM_Succeeded_Response</u>, <u>SMTP_AUTH_Fail_Response</u>, and <u>SMTP_AUTH_NTLM_BLOB_Response</u>. The interpretation of SMTP_AUTH_Other_Failure_Response, and the suggested client action when receiving such a message, is defined in [RFC2821] section 4.3. This message represents an exit from AUTH and, as such, is not really a part of AUTH negotiation.

Copyright © 2014 Microsoft Corporation.

2.2.1.6 SMTP_AUTH_NTLM_Succeeded_Response Message

The SMTP_AUTH_NTLM_Succeeded_Response message is defined as follows. This message is defined in [RFC2554] section 4 and indicates that the authentication negotiation has completed with the client successfully authenticating to the server.

235 <human-readable-string><CR><LF>

2.2.1.7 SMTP_AUTH_NTLM_BLOB_Command Message

NTLM messages encapsulated by the client and sent to the server are referred to as SMTP_AUTH_NTLM_BLOB_Command messages in this document. They have the following syntax defined and conform to the prescription of [RFC2554] section 4.

<base64-encoded-NTLM-message><CR><LF>

2.2.1.8 SMTP_NTLM_Not_Supported_Response Message

The SMTP_NTLM_Not_Supported_Response_Message is defined as follows. This message is defined in [RFC2554] section 4 and indicates that the authentication mechanism is not supported by the server. The server rejects the AUTH command with the following message.

504 <human-readable-string><CR><LF>

2.2.1.9 EHLO Discovery Message

The NT LAN Manager (NTLM) Authentication: Simple Mail Transfer Protocol (SMTP) Extension also supports the discovery of supported authentication procedures.

When the EHLO command is sent to the SMTP server, the SMTP server will list available authentication mechanisms using the syntax defined in [RFC2821] section 4.1.1.1. The NTLM mechanism is indicated by using the "NTLM" EHLO keyword value if NTLM authentication is enabled for the SMTP server. An example of such an advertisement of supported authentication procedures by the server can be found in [RFC2554] section 4. The line "S: 250 AUTH CRAM-MD5 DIGEST-MD5" in the conversation indicates that the server advertises the supported authentication procedures as CRAM-MD5, DIGEST-MD5.

The server responds with an EHLO-Response (including the EHLO-keyword AUTH) when the client sends the EHLO command with or without an argument.

[RFC2821] section 4.1.1.1 states that clients SHOULD send EHLO with an argument. The definition of SHOULD in [RFC2119] allows the client to exclude the EHLO argument in exceptional circumstances. The SMTP server MUST support such clients.

2.2.2 SMTP Server Messages

This section defines the creation of <u>SMTP_AUTH_NTLM_BLOB_Response</u> messages. These are NTLM messages that are sent by the server, and MUST be encapsulated as follows to conform to syntax specified by the SMTP-AUTH mechanism:

Copyright © 2014 Microsoft Corporation.

- 1. Encode the NTLM message data as base64 (as specified in <u>[RFC1521]</u>). This is required because NTLM messages contain data outside the ASCII character range whereas SMTP only supports the sending of ASCII characters within the context of SMTP-AUTH.
- 2. To the base64-encoded string, prefix the SMTP response code "334 " (that is, the numerals 334 followed by the ASCII space character 0x20).
- 3. Suffix the <CR> and <LF> characters (ASCII values 0x0D and 0x0A), as required by SMTP.

The definition of a server message is as follows:

334 <base64-encoded-NTLM-message><CR><LF>

De-encapsulation of these messages by the client follows the reverse logic:

- 1. Remove the <CR> and <LF> characters (ASCII values 0x0D and 0x0A).
- 2. Remove the SMTP response code "334" (that is, the numerals 334 followed by the ASCII space character 0x20).
- 3. base64 decode the SMTP data to produce the original NTLM message data.

2.2.3 SMTP Client Messages

This section defines the creation of <u>SMTP_AUTH_NTLM_BLOB_Command</u> messages. These NTLM messages sent by the client are encapsulated as follows to conform to the SMTP-AUTH mechanism:

- 1. base64-encode (as specified in [RFC1521]) the NTLM message data. This is required because NTLM messages contain data outside the ASCII character range whereas SMTP only supports ASCII characters to be sent within the context of SMTP-AUTH.
- 2. Suffix the <CR> and <LF> characters (ASCII values 0x0D and 0x0A), as required by SMTP.

The definition of a client message is as follows:

<base64-encoded-NTLM-message><CR><LF>

De-encapsulation of these messages by the server follows the reverse logic:

- 1. Remove the <CR> and <LF> characters (ASCII values 0x0D and 0x0A).
- 2. base64 decode the SMTP data to produce the original NTLM message data.

3 Protocol Details

3.1 Client Details

This section specifies details of the SMTP client role. An implementation of the Simple Mail Transfer Protocol (SMTP) Extension SHOULD support the client role.

3.1.1 Abstract Data Model

3.1.1.1 SMTP State Model

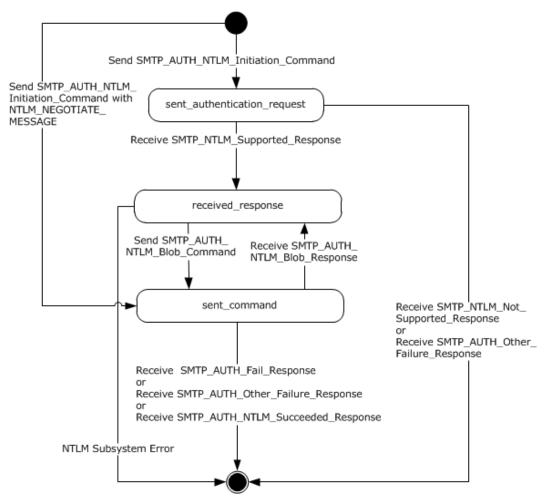


Figure 2: SMTP NTLM authentication client state model

The abstract data model for the NT LAN Manager (NTLM) Authentication: Simple Mail Transfer Protocol (SMTP) Extension has the following states:

1. start

This is the state of the client before the <u>SMTP_AUTH_NTLM_Initiation_Command</u> message has been sent.

[MS-SMTPNTLM] — v20140502 NT LAN Manager (NTLM) Authentication: Simple Mail Transfer Protocol (SMTP) Extension

Copyright © 2014 Microsoft Corporation.

2. sent_authentication_request

This is the state of the client after the SMTP_AUTH_NTLM_Initiation_Command message has been sent.

3. received_response

This is the state entered by the client after it has received an <u>SMTP_NTLM_Supported_Response</u> message, or when the client receives an <u>SMTP_AUTH_NTLM_BLOB_Response</u> message.

When the client enters this state after receiving a SMTP_NTLM_Supported_Response message, the client invokes the NTLM software to get the NTLM_NEGOTIATE_MESSAGE and sends it to the server embedded inside the first <u>SMTP_AUTH_NTLM_Blob_Command</u>. The client transitions the state to sent_command after it sends the SMTP_AUTH_NTLM_Blob_Command.

The client returns to this state from the sent_command state after it receives SMTP_AUTH_NTLM_BLOB_Response from the server.

The client transitions the state to completed_authentication if it encounters an NTLM software error.

4. sent_command

This is the state entered by the client after it has sent an SMTP_AUTH_NTLM_Initiation_Command message with NTLM_NEGOTIATE_MESSAGE. During this state the client waits for a response from the server. When SMTP_AUTH_NTLM_BLOB_Response is received, the client transitions the state to received_response.

The client returns to this state from the received_response state after it sends the SMTP_AUTH_NTLM Blob_Command to the server.

The client transitions to completed_authentication if it receives <u>SMTP_AUTH_FAIL_Response</u>, <u>SMTP_AUTH_Other_Failure_Response</u>, or <u>SMTP_AUTH_NTLM_Succeeded_Response</u>.

5. completed_authentication

This is the state of the client on completion of authentication (successful or otherwise).. Section 3.1.5 defines the rules for how this state is reached. The completed_authentication represents the end state of the authentication protocol.

This document does not address the behavior of SMTP in this state.

3.1.2 Timers

None.

3.1.3 Initialization

None.

3.1.4 Higher-Layer Triggered Events

3.1.4.1 Sending an SMTP_AUTH_NTLM_Initiation_Command Message

This section defines the creation of SMTP_AUTH_NTLM_Initiation_Command messages. These NTLM messages are sent by the client when the state equals start. They SHOULD $\leq 2>$ contain an NTLM

[MS-SMTPNTLM] — v20140502 NT LAN Manager (NTLM) Authentication: Simple Mail Transfer Protocol (SMTP) Extension

Copyright © 2014 Microsoft Corporation.

NEGOTIATE_MESSAGE encapsulated in the [initial response]. The encapsulation of this message is as specified in section 2.2.3.

3.1.4.2 Sending an SMTP_AUTH_NTLM_BLOB_Command Message

This section defines the creation of <u>SMTP_AUTH_NTLM_BLOB_Command</u> messages. These NTLM messages are sent by the client when the state equals received_response and are encapsulated as specified in section <u>2.2.3</u> to conform to the SMTP-AUTH mechanism.

3.1.5 Message Processing Events and Sequencing Rules

The NT LAN Manager (NTLM) Authentication: Simple Mail Transfer Protocol (SMTP) Extension is driven by a series of message exchanges between an SMTP server and an SMTP client. The rules governing the sequencing of commands and the internal states of the client and server are defined by a combination of [RFC2554] and [MS-NLMP]. Section 3.1.1 completely defines how the rules specified in [RFC2554] and [MS-NLMP] govern SMTP authentication.

3.1.5.1 Receiving an SMTP_NTLM_Supported_Response Message

When the client state equals sent_authentication_request and on receiving this message, a client MUST generate the first NTLM message by calling the NTLM software. The NTLM software then generates NTLM NEGOTIATE_MESSAGE, as specified in [MS-NLMP]. The client MUST then encapsulate the NTLM message, as defined in section 2.2.3, and send it to the server.

Note The server will send the <u>SMTP_NTLM_Supported_Response</u> message only if the client did not embed an NTLM_NEGOTIATE_MESSAGE in the <u>SMTP_AUTH_NTLM_Initiation_Command</u> [initial-response] optional parameter.

The state of the client MUST be changed to received_response.

The command sent by the client determines whether the server response is interpreted as an SMTP_NTLM_Supported_Response or an <u>SMTP_AUTH_NTLM_BLOB_Response</u>. Based on ABNF syntax alone, SMTP_NTLM_Supported_Response and SMTP_AUTH_NTLM_BLOB_Response messages appear identical, making a successful distinction between the two impossible. Therefore, the parser MUST distinguish between these messages as follows:

- If the client previously sent an SMTP_AUTH_NTLM_Initiation_Command without an [initial-response], the server response MUST be parsed as an SMTP_NTLM_Supported_Response message with a human-readable-string. The human-readable-string SHOULD be ignored by the client, except to facilitate troubleshooting and debugging. This string has no consequence on the operation of the protocol.
- If the client previously sent an SMTP_AUTH_NTLM_Initiation_Command with an [initial-response], the server response MUST be parsed as an SMTP_AUTH_NTLM_BLOB_Response message with a base64-encoded string. The client MUST NOT ignore the base64-encoded string and it MUST be processed by the NTLM software, as described in this document.

Note Status code 334 is also returned by the SMTP_AUTH_NTLM_BLOB_Response message.

3.1.5.2 Receiving an SMTP_NTLM_Not_Supported_Response Message

When the client state equals sent_authentication_request, the SMTP client MUST change its internal state to completed_authentication and consider that the authentication has failed. The client can then take any appropriate action. This document does not mandate any specific course of action.

Note This response MUST be interpreted using the rules specified in [RFC2821]. These rules include the use of the three-digit status code to infer whether the failure is permanent or temporary, whether or not to generate non-delivery notifications for messages queued on the client, and so on. As implemented, this will be an exception code: 504, which indicates a permanent error.

3.1.5.3 Receiving an SMTP_AUTH_NTLM_BLOB_Response Message

When the client state equals sent_command and on receiving this message, a client MUST change its internal state to received_response, de-encapsulate it to obtain the embedded NTLM message, and then pass it to the NTLM software for processing. The NTLM software then extracts the NTLM_CHALLENGE_MESSAGE and produces an NTLM_AUTHENTICATE_MESSAGE response. The client MUST then encapsulate the NTLM message, as defined in section <u>3.1.4.2</u>, send it to the server, and transition to the sent_command state.

3.1.5.3.1 Error from NTLM

If the NTLM software reports an error, the implementation of this extension MUST change its internal state to completed_authentication and fail the authentication. Handling of failures is specified in [RFC2554], section 4.

3.1.5.3.2 NTLM Reports Success and Returns an NTLM Message

The NTLM message MUST be encapsulated and sent to the server. A change MUST NOT occur in the state of the client.

3.1.5.4 Receiving an SMTP_AUTH_NTLM_Succeeded_Response Message

When this message is received and the client state equals sent_command, the SMTP client MUST change its internal state to completed_authentication and consider that the authentication has succeeded. The client then takes any action it considers appropriate. This document does not mandate any specific course of action.

3.1.5.5 Receiving an SMTP_AUTH_Fail_Response Message

When this message is received and the client state equals sent_command, the SMTP client MUST change its internal state to completed_authentication and consider that the authentication has failed. The client then takes any action it considers appropriate. This document does not mandate any specific course of action.

3.1.5.6 Receiving an SMTP_AUTH_Other_Failure_Response Message

When this message is received and the client state equals sent_command, the SMTP client MUST change its internal state to completed_authentication and consider that the authentication has failed. The client then takes any action it considers appropriate. This document does not mandate any specific course of action.

Note This response MUST be interpreted using the rules specified in [RFC2821]. These rules include using the three-digit status code to infer whether the failure is permanent or temporary, whether or not to generate non-delivery notifications for messages queued on the client, and so on.

3.1.6 Timer Events

None.

Copyright © 2014 Microsoft Corporation.

3.1.7 Other Local Events

None.

3.2 Server Details

This section specifies details of the SMTP server role. An implementation of the Simple Mail Transfer Protocol (SMTP) Extension $MAY_{\leq 3>}$ support the server role.

3.2.1 Abstract Data Model

The SMTP state model is described in this section. A state machine is created and maintained for each client connection to the server.

3.2.1.1 SMTP State Model

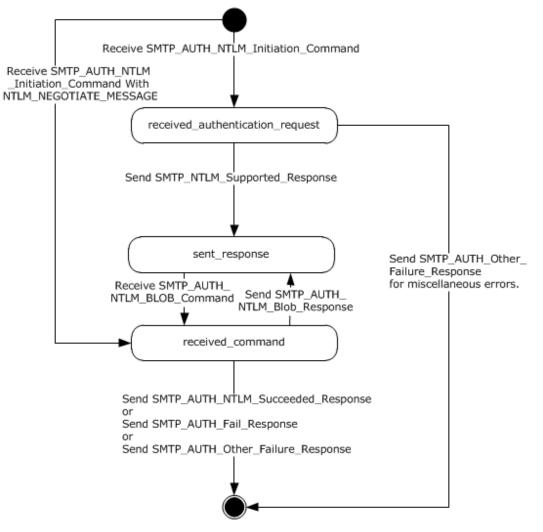


Figure 3: SMTP NTLM authentication server state model

[MS-SMTPNTLM] — v20140502 NT LAN Manager (NTLM) Authentication: Simple Mail Transfer Protocol (SMTP) Extension

Copyright © 2014 Microsoft Corporation.

The abstract data model for the NT LAN Manager (NTLM) Authentication: Simple Mail Transfer Protocol (SMTP) Extension has the following states:

1. start

This is the state of the server before the <u>SMTP AUTH NTLM Initiation Command (section</u> 2.2.1.1) message has been received.

2. received_authentication_request

This is the state of the server after the SMTP_AUTH_NTLM_Initiation_Command message has been received.

3. sent_response

This is the state entered by the server after it has sent an <u>SMTP_NTLM_Supported_Response</u> (section 2.2.1.2) or <u>SMTP_AUTH_NTLM_BLOB_Response</u> (section 2.2.1.3) message.

During this state the server waits for <u>SMTP_AUTH_NTLM_BLOB_Command (section 2.2.1.7)</u> from the client and transition the state to received_response after receiving the SMTP_AUTH_NTLM_BLOB_Command.

The server comes back to this state after it has sent SMTP_AUTH_NTLM_BLOB_Response to the client.

4. received_command

This is the state entered by the server after it has received the SMTP_AUTH_NTLM_Initiation_Command with NTLM_NEGOTIATE_MESSAGE or SMTP_AUTH_NTLM_BLOB_Command.

During this state the server passes the SMTP_AUTH_NTLM_Initiation_Command with NTLM_NEGOTIATE_MESSAGE or SMTP_AUTH_NTLM_BLOB_Command to the NTLM software. If the NTLM software returns SMTP_AUTH_NTLM_BLOB_Response message the server sends it back to the client.

The server transitions the state to sent_response after it sends the SMTP_AUTH_NTLM_BLOB_Response.

The server comes back to this state after receiving SMTP_AUTH_NTLM_BLOB_Command.

The server MUST transition the state to completed_authentication when it sends <u>SMTP AUTH NTLM Succeeded Response (section 2.2.1.6)</u> or <u>SMTP AUTH Fail Response</u> (section 2.2.1.4) or <u>SMTP AUTH Other Failure Response (section 2.2.1.5)</u> to the client.

5. completed_authentication

This is the state of the server upon successfully or unsuccessfully completing authentication. Section 3.1.5 defines the rules for how this state is reached. The completed_authentication represents the end state of the authentication protocol.

This document does not address the behavior of SMTP in this state.

3.2.2 Timers

None.

Copyright © 2014 Microsoft Corporation.

3.2.3 Initialization

None.

3.2.4 Higher-Layer Triggered Events

None.

3.2.5 Message Processing Events and Sequencing Rules

The NT LAN Manager (NTLM) Authentication: Simple Mail Transfer Protocol (SMTP) Extension is driven by a series of message exchanges between an SMTP server and an SMTP client. The rules governing the sequencing of commands and the internal states of the client and server are defined by a combination of [RFC2554] and [MS-NLMP]. Section 3.2.1 completely defines how the rules specified in [RFC2554] and [MS-NLMP] govern SMTP authentication.

3.2.5.1 Receiving an SMTP_AUTH_NTLM_Initiation_Command Message

When this message is received and the server state equals start, the server examines the received message to determine if the [initial-response] parameter is present in the message.

De-encapsulation of these messages by the server follows the logic:

- 1. Remove the <CR> and <LF> characters (ASCII values 0x0D and 0x0A).
- 2. base64 decode the SMTP data to produce the original NTLM message data.

There are two actions possible, depending on whether or not the client has included the [initial-response] parameter in this message:

 If the client has included the [initial-response] parameter, the server MUST change its internal state to received_command and de-encapsulate the NTLM NEGOTIATE_MESSAGE embedded within the [initial-response] and pass it to the NTLM software with the GSS_Accept_sec_context call, as specified in [MS-NLMP] section 3.2.4. Further, the NTLM Authentication Protocol is used with the connection-oriented NTLM negotiation option.

The NTLM software does one of the following, as specified in [MS-NLMP]:

- Report success in processing the message. The server MUST send a <u>SMTP_AUTH_NTLM_BLOB_Response</u> message to the client and change its internal state to sent_response.
- Report that the authentication failed, which could be due to some other software error or message corruption. The server MUST change its state to completed_authentication and return an <u>SMTP_AUTH_Other_Failure_Response</u> message.
- If the client has not included the [initial-response] parameter, the server MUST change its state to received_authenticaton_request and reply with the <u>SMTP_NTLM_Supported_Response</u> message if it supports NTLM and change its state to the sent_response state.

3.2.5.2 Receiving an SMTP_AUTH_NTLM_BLOB_Command Message

Expected state is sent_response.

When the server state equals sent_response and on receiving this message, a server MUST change its internal state to received_command, de-encapsulate the message, obtain the embedded NTLM

Copyright © 2014 Microsoft Corporation.

Release: Thursday, May 15, 2014

message, and pass it to the NTLM software with the **GSS_Accept_sec_context** call, as specified in [MS-NLMP] section 3.2.4.

De-encapsulation of these messages by the server follows the logic:

- 1. Remove the <CR> and <LF> characters (ASCII values 0x0D and 0x0A).
- 2. base64 decode the SMTP data to produce the original NTLM message data.

Once the message has been obtained, the NTLM software does one of the following, as specified in [MS-NLMP]:

- Report success in processing the message and return an NTLM message to continue the authentication.
- Report that authentication completed successfully.
- Report that the authentication failed due to a bad user name or password, as specified in [MS-NLMP].
- Report that the authentication failed, which could be due to some other software error or message corruption.

For an overview of SMTP server authentication, see the SMTP server state model specified in section 3.2.1.1.

3.2.5.2.1 NTLM Returns Success, Returning an NTLM Message

When this message is received and the server state equals received_command, the server MUST encapsulate the NTLM message, send it to the client, and change its internal state to sent_response.

3.2.5.2.2 NTLM Returns Success, Indicating that the Authentication Completed Successfully

When this message is received and the server state equals received_command, the server MUST return the <u>SMTP_AUTH_NTLM_Succeeded_Response</u> message and change its internal state to completed_authentication.<4>

3.2.5.2.3 NTLM Returns Status, Indicating that the User Name or Password Is Incorrect

When this message is received and the server state equals received_command, the server MUST return the <u>SMTP_AUTH_Fail_Response</u> message and change its internal state to completed_authentication.

3.2.5.2.4 NTLM Returns a Failure Status, Indicating Any Other Error

When this message is received and the server state equals received_command, the server MUST return the <u>SMTP_AUTH_Other_Failure_Response</u> message and change its internal state to completed_authentication.

3.2.6 Timer Events

None.

Copyright © 2014 Microsoft Corporation.

3.2.7 Other Local Events

None.

Copyright © 2014 Microsoft Corporation.

Release: Thursday, May 15, 2014

4 Protocol Examples

4.1 SMTP Client Successfully Authenticating to an SMTP Server

This section illustrates the NT LAN Manager (NTLM) Authentication: Simple Mail Transfer Protocol (SMTP) Extension with an example scenario in which an SMTP client successfully authenticates to an SMTP server using NTLM.

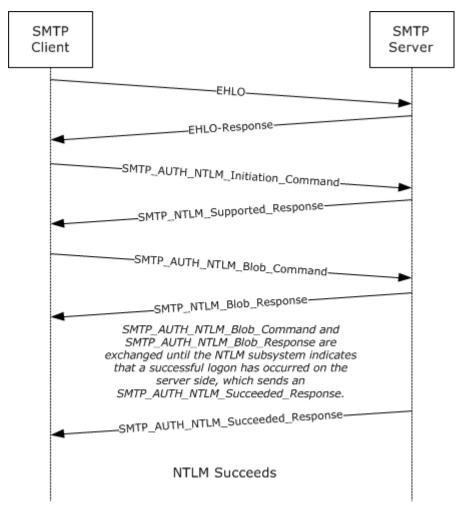


Figure 4: SMTP client successfully authenticating to SMTP server

1. The client sends an EHLO to the server. This command is specified in [RFC2821].

EHLO test.com

The server responds with an EHLO-Response (including the EHLO-keyword AUTH) to indicate that the authentication is supported. Among the parameters to the AUTH EHLO-response keyword is the keyword "NTLM", indicating that NTLM authentication is available.

250-exch-cli-66 Hello [127.0.0.1]

Copyright © 2014 Microsoft Corporation.

Release: Thursday, May 15, 2014

- 250-AUTH GSSAPI NTLM 250-TURN 250-SIZE 2097152 250-ETRN 250-PIPELINING 250-DSN 250-ENHANCEDSTATUSCODES 250-8bitmime 250-BINARYMIME 250-CHUNKING 250-VRFY 250 OK
- 3. The client then sends the SMTP AUTH command, <u>SMTP AUTH NTLM Initiation Command</u>, initiating auth. In this example, the AUTH command being sent is without the optional [initial-response] data.

AUTH NTLM

4. The server sends the <u>SMTP_NTLM_Supported_Response</u> message, indicating that it can perform NTLM authentication.

334 ntlm supported

5. The client sends an <u>SMTP_AUTH_NTLM_BLOB_Command</u> message containing a base64-encoded NTLM NEGOTIATE_MESSAGE.

6. The server sends an <u>SMTP_AUTH_NTLM_BLOB_Response</u> message containing a base64-encoded NTLM_CHALLENGE_MESSAGE.

7. The client sends an SMTP_AUTH_NTLM_BLOB_Command message containing a base64-encoded NTLM AUTHENTICATE_MESSAGE.

TlRMTVNTUAADAAAAGAAYAHwAAAAYABgAlaAAABYAFgBIAAAACAAIAF4AAAAWABYAZgA AABAAEACsAAAANYKI4gUCzg4AAAAPZQB4AGMAaAAtAGMAbABpAC0ANgA2AHQAZQBzAH QARQBYAEMASAAtAEMATABJAC0ANgA2AAZKKK42dvN2AAAAAAAAAAAAAAAAAAAAAAAAAA ZdJZ0NxuuMANT5PPn5aZ6imuk9cPZkPUjEYNIRezkCGmTwS5G0=

8. The server sends an <u>SMTP_AUTH_NTLM_Succeeded_Response</u> message.

235 2.7.0 Authentication successful

Copyright © 2014 Microsoft Corporation.

4.2 SMTP Client Not Successfully Authenticating to an SMTP Server

This section illustrates the NT LAN Manager (NTLM) Authentication: Simple Mail Transfer Protocol (SMTP) Extension with an example scenario in which an SMTP client attempts NTLM authentication to an SMTP server, and the authentication fails.

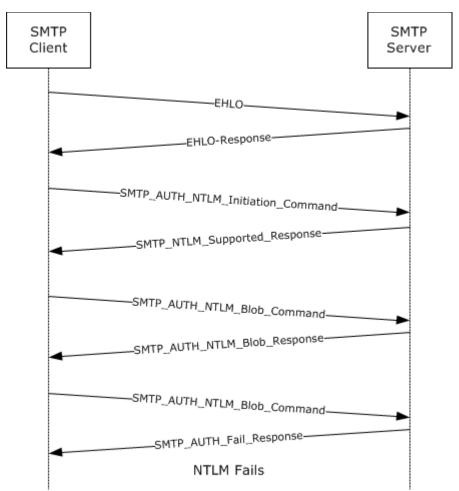


Figure 5: SMTP client unsuccessfully attempts authentication to SMTP server

- As described in the previous example for unsuccessful AUTH, the SMTP client determines if the server supports NTLM authentication by sending the EHLO command and parsing the EHLO response.
- 2. The client sends an <u>SMTP AUTH NTLM Initiation Command</u> to the server.

AUTH NTLM

3. The server sends the <u>SMTP_NTLM_Supported_Response</u> message, indicating that it can perform NTLM authentication.

334 ntlm supported

[MS-SMTPNTLM] — v20140502 NT LAN Manager (NTLM) Authentication: Simple Mail Transfer Protocol (SMTP) Extension

Copyright © 2014 Microsoft Corporation.

Release: Thursday, May 15, 2014

4. The client sends an <u>SMTP_AUTH_NTLM_BLOB_Command</u> message.

5. The server responds with an <u>SMTP_AUTH_NTLM_BLOB_Response</u> message.

6. The client then sends an SMTP_AUTH_NTLM_BLOB_Command message.

TlRMTVNTUAADAAAAGAAYAHwAAAAYABgAlAAAABYAFgBIAAAACAAIAF4AAAAWABYAZgAAABAAEACSAAAANYKI4g UCzg4AAAAPZQB4AGMAaAAtAGMAbABpACOANgA2AHQAZQBZAHQARQBYAEMASAAtAEMATABJACOANgA2AIqeV65h hASwAAAAAAAAAAAAAAAAAAAAAAAAAHZHDVfwTU5ci0RY04eRmWy0/VWZfIfjsqdUu2WmxYUKy83PyyxzbA8=

7. The server sends an <u>SMTP AUTH Fail Response</u> message.

535 5.7.3 Authentication unsuccessful

5 Security

5.1 Security Considerations for Implementers

Implementers of the NT LAN Manager (NTLM) Authentication: Simple Mail Transfer Protocol (SMTP) Extension should be aware of the security considerations of using NTLM authentication (see [MS-NLMP] section 5.1).

5.2 Index of Security Parameters

Security parameter	Section
NTLM	<u>2</u> and <u>3</u>

6 Appendix A: Product Behavior

The information in this specification is applicable to the following Microsoft products or supplemental software. References to product versions include released service packs:

- Microsoft .NET Framework 2.0
- Microsoft .NET Framework 3.0
- Microsoft .NET Framework 3.5
- Microsoft .NET Framework 4.0
- Microsoft .NET Framework 4.5
- Windows 2000 operating system
- Windows XP operating system
- Windows Server 2003 operating system
- Windows Vista operating system
- Windows Server 2008 operating system
- Windows 7 operating system
- Windows Server 2008 R2 operating system
- Windows 8 operating system
- Windows Server 2012 operating system
- Windows 8.1 operating system
- Windows Server 2012 R2 operating system

Exceptions, if any, are noted below. If a service pack or Quick Fix Engineering (QFE) number appears with the product version, behavior changed in that service pack or QFE. The new behavior also applies to subsequent service packs of the product unless otherwise specified. If a product edition appears with the product version, behavior is different in that product edition.

Unless otherwise specified, any statement of optional behavior in this specification that is prescribed using the terms SHOULD or SHOULD NOT implies product behavior in accordance with the SHOULD or SHOULD NOT prescription. Unless otherwise specified, the term MAY implies that the product does not follow the prescription.

<<u>1> Section 1.5</u>: A Windows SMTP server and SMTP client use Security Support Provider Interface (SSPI) to obtain and process NTLM messages. For more information on SSPI, see [SSPI].

<2> Section 3.1.4.1: Windows-based email clients that use the ISMTPTransport interface, Office Outlook 2003, Office Outlook 2007, Outlook 2010, and Outlook 2013 do not send the NTLM_NEGOTIATE_MESSAGE with the SMTP_AUTH_NTLM_Initiation_Command message.

<3> Section 3.2: Windows 2000, Windows XP, Windows Server 2003, Windows Server 2008, Windows Server 2008 R2, Windows Server 2012, and Windows Server 2012 R2 support the server role.

[MS-SMTPNTLM] — v20140502 NT LAN Manager (NTLM) Authentication: Simple Mail Transfer Protocol (SMTP) Extension

Copyright © 2014 Microsoft Corporation.

Release: Thursday, May 15, 2014

<4> Section 3.2.5.2.2: A Windows SMTP server does not permit a client to authenticate using credentials for the user identified as the "BUILTIN\Administrator" account, for security reasons. Internally, the NTLM software reports to the SMTP server that the authentication succeeded, but Windows SMTP then checks the user credentials and fails the authentication, sending the <u>SMTP AUTH Fail Response</u> message even though NTLM actually succeeded the authentication.

For additional information on built-in accounts and groups, see "SID Values For Default Windows NT Installations", [MSKB-163846].

Copyright © 2014 Microsoft Corporation.

7 Change Tracking

No table of changes is available. The document is either new or has had no changes since its last release.

8 Index

A

Abstract data model client 16 server 20 Applicability 10

С

Capability negotiation 10 Change tracking 32 Client <u>abstract data model</u> 16 <u>higher-layer triggered events</u> 17 <u>initialization</u> 17 <u>local events</u> 20 <u>message processing</u> 18 <u>sequencing rules</u> 18 <u>timer events</u> 19 <u>timers</u> 17

D

Data model - abstract <u>client</u> 16 <u>server</u> 20

F

Fields - vendor-extensible 11

G

Glossary 6

Н

Higher-layer triggered events client 17 server 22

Ι

Implementer - security considerations 29 Index of security parameters 29 Informative references 8 Initialization <u>client</u> 17 <u>server</u> 22 Introduction 6

L

Local events client 20 server 24

М

Message processing <u>client</u> 18 <u>server</u> 22 Messages <u>syntax</u> 12 <u>transport</u> 12

Ν

Normative references 7 <u>NTLM error</u> 19 <u>NTLM reports success - returns NTLM message</u> 19

0

Overview 8

Ρ

Parameters - security index 29 Preconditions 10 Prerequisites 10 Product behavior 30

R

References <u>informative</u> 8 <u>normative</u> 7 <u>Relationship to other protocols</u> 10

S

Security implementer considerations 29 parameter index 29 Sequencing rules client 18 server 22 Server abstract data model 20 higher-layer triggered events 22 initialization 22 local events 24 message processing 22 sequencing rules 22 timer events 23 timers 21 SMTP AUTH extensions 12 SMTP client messages (section 2.2.3 15, section 3.1.4.2 18) SMTP server messages 14 SMTP state model (section 3.1.1.1 16, section 3.2.1.1 20) SMTP AUTH NTLM BLOB Response 19 SMTP AUTH NTLM Initiation Command message 22 SMTP AUTH Success Response 19 SMTP Authentication Failed Response 19

[MS-SMTPNTLM] — v20140502 NT LAN Manager (NTLM) Authentication: Simple Mail Transfer Protocol (SMTP) Extension

Copyright © 2014 Microsoft Corporation.

Release: Thursday, May 15, 2014

SMTP Authentication Other Failure Response 19 SMTP NTLM AUTH BLOB Command message 22 SMTP NTLM Not Supported Message 18 SMTP NTLM Supported Message 18 Standards assignments 11 Syntax 12

Т

Timer events <u>client</u> 19 <u>server</u> 23 Timers <u>client</u> 17 <u>server</u> 21 <u>Tracking changes</u> 32 <u>Transport</u> 12 Triggered events - higher-layer <u>client</u> 17 <u>server</u> 22

V

Vendor-extensible fields 11 Versioning 10

Copyright © 2014 Microsoft Corporation.