# [MS-RDPEXPS]:

# Remote Desktop Protocol: XML Paper Specification (XPS) Print Virtual Channel Extension

#### **Intellectual Property Rights Notice for Open Specifications Documentation**

- Technical Documentation. Microsoft publishes Open Specifications documentation for protocols, file formats, languages, standards as well as overviews of the interaction among each of these technologies.
- **Copyrights.** This documentation is covered by Microsoft copyrights. Regardless of any other terms that are contained in the terms of use for the Microsoft website that hosts this documentation, you may make copies of it in order to develop implementations of the technologies described in the Open Specifications and may distribute portions of it in your implementations using these technologies or your documentation as necessary to properly document the implementation. You may also distribute in your implementation, with or without modification, any schema, IDL's, or code samples that are included in the documentation. This permission also applies to any documents that are referenced in the Open Specifications.
- No Trade Secrets. Microsoft does not claim any trade secret rights in this documentation.
- Patents. Microsoft has patents that may cover your implementations of the technologies described in the Open Specifications. Neither this notice nor Microsoft's delivery of the documentation grants any licenses under those or any other Microsoft patents. However, a given Open Specification may be covered by Microsoft Open Specification Promise or the Community Promise. If you would prefer a written license, or if the technologies described in the Open Specifications are not covered by the Open Specifications Promise or Community Promise, as applicable, patent licenses are available by contacting iplq@microsoft.com.
- Trademarks. The names of companies and products contained in this documentation may be covered by trademarks or similar intellectual property rights. This notice does not grant any licenses under those rights. For a list of Microsoft trademarks, visit www.microsoft.com/trademarks.
- **Fictitious Names.** The example companies, organizations, products, domain names, email addresses, logos, people, places, and events depicted in this documentation are fictitious. No association with any real company, organization, product, domain name, email address, logo, person, place, or event is intended or should be inferred.

**Reservation of Rights.** All other rights are reserved, and this notice does not grant any rights other than specifically described above, whether by implication, estoppel, or otherwise.

**Tools.** The Open Specifications do not require the use of Microsoft programming tools or programming environments in order for you to develop an implementation. If you have access to Microsoft programming tools and environments you are free to take advantage of them. Certain Open Specifications are intended for use in conjunction with publicly available standard

specifications and network programming art, and assumes that the reader either is familiar with the aforementioned material or has immediate access to it.

# **Revision Summary**

Date	Revision History	Revision Class	Comments
06/01/2007	0.01		MCPP Milestone 3 +90
07/03/2007	1.0	Major	MLonghorn+90
07/20/2007	1.0.1	Editorial	Revised and edited the technical content.
08/10/2007	1.1	Minor	Updated content based on feedback.
09/28/2007	1.2	Minor	Made technical and editorial changes based on feedback.
10/23/2007	1.3	Minor	Made technical and editorial changes based on feedback.
11/30/2007	1.4	Minor	Made technical and editorial changes based on feedback.
01/25/2008	1.5	Minor	Updated the technical content.
03/14/2008	1.5.1	Editorial	Revised and edited the technical content.
05/16/2008	1.5.2	Editorial	Revised and edited the technical content.
06/20/2008	1.6	Minor	Updated the technical content.
07/25/2008	1.7	Minor	Updated the technical content.
08/29/2008	1.7.1	Editorial	Revised and edited the technical content.
10/24/2008	1.7.2	Editorial	Revised and edited the technical content.
12/05/2008	1.7.3	Editorial	Revised and edited the technical content.
01/16/2009	1.7.4	Editorial	Revised and edited the technical content.
02/27/2009	1.7.5	Editorial	Revised and edited the technical content.
04/10/2009	1.7.6	Editorial	Revised and edited the technical content.
05/22/2009	1.7.7	Editorial	Revised and edited the technical content.
07/02/2009	2.0	Major	Updated and revised the technical content.
08/14/2009	2.0.1	Editorial	Revised and edited the technical content.
09/25/2009	2.1	Minor	Updated the technical content.
11/06/2009	2.1.1	Editorial	Revised and edited the technical content.

Date	Revision History	Revision Class	Comments
12/18/2009	3.0	Major	Updated and revised the technical content.
01/29/2010	3.0.1	Editorial	Revised and edited the technical content.
03/12/2010	4.0	Major	Updated and revised the technical content.
04/23/2010	5.0	Major	Updated and revised the technical content.
06/04/2010	6.0	Major	Updated and revised the technical content.
07/16/2010	7.0	Major	Significantly changed the technical content.
08/27/2010	7.0	No change	No changes to the meaning, language, or formatting of the technical content.
10/08/2010	7.1	Minor	Clarified the meaning of the technical content.
11/19/2010	7.1	No change	No changes to the meaning, language, or formatting of the technical content.
01/07/2011	7.1	No change	No changes to the meaning, language, or formatting of the technical content.
02/11/2011	8.0	Major	Significantly changed the technical content.
03/25/2011	8.0	No change	No changes to the meaning, language, or formatting of the technical content.
05/06/2011	8.0	No change	No changes to the meaning, language, or formatting of the technical content.
06/17/2011	8.1	Minor	Clarified the meaning of the technical content.
09/23/2011	8.1	No change	No changes to the meaning, language, or formatting of the technical content.
12/16/2011	9.0	Major	Significantly changed the technical content.
03/30/2012	9.0	No change	No changes to the meaning, language, or formatting of the technical content.
07/12/2012	9.0	No change	No changes to the meaning, language, or formatting of the technical content.
10/25/2012	9.0	No change	No changes to the meaning, language, or formatting of the technical content.
01/31/2013	9.0	No change	No changes to the meaning, language, or formatting of the technical content.
08/08/2013	10.0	Major	Significantly changed the technical content.
11/14/2013	10.0	No change	No changes to the meaning, language, or formatting of the technical content.

Date	Revision History	Revision Class	Comments
02/13/2014	10.0	No change	No changes to the meaning, language, or formatting of the technical content.
05/15/2014	10.0	No change	No changes to the meaning, language, or formatting of the technical content.

# **Contents**

1	Introducti	on	. 11
_		γ	
		ces	
		mative References	
		rmative References	
		W	
		Basics	
		Print Virtual Channel Protocol	
		Interface Manipulation	
		.1 Interface Query	
	1.3.2.1		
		Printer Ticket Interface	
	1322	.1 Printer Ticket Interface Initialization Messages	15
		.2 Printer Ticket Interface Capability Negotiation Messages	
		Printer Driver Interface	
		.1 Printer Driver Interface Initialization Messages	
		.2 Printer Driver Interface Capability Negotiation Messages	
	1 3 2 3	.3 User Interface Messages	. ፲/ 1있
		ship to Other Protocols	
		isites/Preconditions	
		pility Statement	
		ing and Capability Negotiation	
		Extensible Fields	
		ds Assignments	
	115 Standar	00 / 00 igiiii cito iiii iii iii ii ii ii ii ii ii ii ii i	
2	Messages.		. 22
2		ort	
2	2.1 Transpo	orte Syntax	. 22 . 22
2	2.1 Transpo	rt	. 22 . 22
2	2.1 Transpo 2.2 Messag 2.2.1 Sha	orte Syntax	. 22 . 22 . 22
2	2.1 Transpo 2.2 Messag 2.2.1 Sha 2.2.2 Inte	orte Syntaxred Message Header (SHARED_MSG_HEADER)	. 22 . 22 . 22 . 24
2	2.1 Transpo 2.2 Messag 2.2.1 Sha 2.2.2 Inte 2.2.2.1	orte Syntaxred Message Header (SHARED_MSG_HEADER)erface Manipulation	. 22 . 22 . 22 . 24 . 24
2	2.1 Transpo 2.2 Messag 2.2.1 Sha 2.2.2 Inte 2.2.2.1 2.2.2.1 2.2.2.1	orte Syntax	. 22 . 22 . 24 . 24 . 24 . 25
2	2.1 Transpo 2.2 Messag 2.2.1 Sha 2.2.2 Inte 2.2.2.1 2.2.2.1 2.2.2.1 2.2.2.2	orte Syntax	. 22 . 22 . 24 . 24 . 24 . 25
2	2.1 Transpo 2.2 Messag 2.2.1 Sha 2.2.2 Inte 2.2.2.1 2.2.2.1 2.2.2.1 2.2.2.2	orte Syntax	. 22 . 22 . 24 . 24 . 24 . 25
2	2.1 Transpo 2.2 Messag 2.2.1 Sha 2.2.2 Inte 2.2.2.1 2.2.2.1 2.2.2.1 2.2.2.2 2.2.3 Prin	orte Syntax	. 22 . 22 . 24 . 24 . 25 . 25
2	2.1 Transpo 2.2 Messag 2.2.1 Sha 2.2.2 Inte 2.2.2.1 2.2.2.1 2.2.2.1 2.2.2.2 2.2.3 Prin 2.2.3.1	ort	. 22 . 22 . 24 . 24 . 25 . 25 . 26
2	2.1 Transpo 2.2 Messag 2.2.1 Sha 2.2.2 Inte 2.2.2.1 2.2.2.1 2.2.2.1 2.2.2.2 2.2.3 Prin 2.2.3.1	ort	. 22 . 22 . 24 . 24 . 25 . 25 . 26
2	2.1 Transpo 2.2 Messag 2.2.1 Sha 2.2.2 Inte 2.2.2.1 2.2.2.1 2.2.2.2 2.2.3 Prin 2.2.3.1 2.2.3.1	ort	. 22 . 22 . 24 . 24 . 25 . 25 . 26
2	2.1 Transpo 2.2 Messag 2.2.1 Sha 2.2.2 Inte 2.2.2.1 2.2.2.1 2.2.2.2 2.2.3 Prin 2.2.3.1 2.2.3.1 2.2.3.1	ort	. 22 . 22 . 24 . 24 . 25 . 25 . 26
2	2.1 Transpo 2.2 Messag 2.2.1 Sha 2.2.2 Inte 2.2.2.1 2.2.2.1 2.2.2.2 2.2.3 Prin 2.2.3.1 2.2.3.1 2.2.3.1	ort	. 22 . 22 . 24 . 24 . 25 . 25 . 26
2	2.1 Transpo 2.2 Messag 2.2.1 Sha 2.2.2 Inte 2.2.2.1 2.2.2.1 2.2.2.2 2.2.3 Prir 2.2.3.1 2.2.3.1 2.2.3.1 2.2.3.1	ort	. 22 . 22 . 24 . 24 . 25 . 25 . 26 . 26
2	2.1 Transpo 2.2 Messag 2.2.1 Sha 2.2.2 Inte 2.2.2.1 2.2.2.1 2.2.2.2 2.2.3 Prir 2.2.3.1 2.2.3.1 2.2.3.1 2.2.3.1 2.2.3.1	red Message Header (SHARED_MSG_HEADER)  reface Manipulation  Interface Query  .1 Query Interface Request (QI_REQ)  .2 Query Interface Response (QI_RSP)  Interface Release (IFACE_RELEASE)  ter Ticket Interface  Initialization Messages  .1 Server Get Supported Versions Request     (GET_SUPPORTED_VERSIONS_REQ)  .2 Client Get Supported Versions Response     (GET_SUPPORTED_VERSIONS_RSP)  .3 Server Bind Printer Request (BIND_PRINTER_REQ)  .4 Client Bind Printer Response (BIND_PRINTER_RSP)  Capability Negotiation Messages	. 22 . 22 . 24 . 24 . 25 . 25 . 26 . 26 . 27 . 27
2	2.1 Transpo 2.2 Messag 2.2.1 Sha 2.2.2 Inte 2.2.2.1 2.2.2.1 2.2.2.2 2.2.3 Prir 2.2.3.1 2.2.3.1 2.2.3.1 2.2.3.1 2.2.3.1	red Message Header (SHARED_MSG_HEADER)  reface Manipulation  Interface Query  .1 Query Interface Request (QI_REQ)  .2 Query Interface Response (QI_RSP)  Interface Release (IFACE_RELEASE)  ter Ticket Interface  Initialization Messages  .1 Server Get Supported Versions Request     (GET_SUPPORTED_VERSIONS_REQ)  .2 Client Get Supported Versions Response     (GET_SUPPORTED_VERSIONS_RSP)  .3 Server Bind Printer Request (BIND_PRINTER_REQ)  .4 Client Bind Printer Response (BIND_PRINTER_RSP)  Capability Negotiation Messages	. 22 . 22 . 24 . 24 . 25 . 25 . 26 . 26 . 27 . 27
2	2.1 Transpo 2.2 Messag 2.2.1 Sha 2.2.2 Inte 2.2.2.1 2.2.2.1 2.2.2.2 2.2.3 Prir 2.2.3.1 2.2.3.1 2.2.3.1 2.2.3.1 2.2.3.1 2.2.3.1 2.2.3.1	red Message Header (SHARED_MSG_HEADER)  reface Manipulation  Interface Query  .1 Query Interface Request (QI_REQ)  .2 Query Interface Response (QI_RSP)  Interface Release (IFACE_RELEASE)  ter Ticket Interface  Initialization Messages  .1 Server Get Supported Versions Request     (GET_SUPPORTED_VERSIONS_REQ)  .2 Client Get Supported Versions Response     (GET_SUPPORTED_VERSIONS_RSP)  .3 Server Bind Printer Request (BIND_PRINTER_REQ)  .4 Client Bind Printer Response (BIND_PRINTER_RSP)  Capability Negotiation Messages	. 22 . 22 . 24 . 24 . 25 . 25 . 26 . 26 . 27 . 27 . 28 . 29 . 29
2	2.1 Transpo 2.2 Messag 2.2.1 Sha 2.2.2 Inte 2.2.2.1 2.2.2.1 2.2.2.2 2.2.3 Prir 2.2.3.1 2.2.3.1 2.2.3.1 2.2.3.1 2.2.3.1 2.2.3.1 2.2.3.1	red Message Header (SHARED_MSG_HEADER)  reface Manipulation  Interface Query  .1 Query Interface Request (QI_REQ)  .2 Query Interface Response (QI_RSP)  Interface Release (IFACE_RELEASE)  ter Ticket Interface  Initialization Messages  .1 Server Get Supported Versions Request     (GET_SUPPORTED_VERSIONS_REQ)  .2 Client Get Supported Versions Response     (GET_SUPPORTED_VERSIONS_RSP)  .3 Server Bind Printer Request (BIND_PRINTER_REQ)  .4 Client Bind Printer Response (BIND_PRINTER_RSP)  Capability Negotiation Messages  .1 Server Query Device Namespace Request (QUERY_DEV_NS_REQ)  .2 Client Query Device Namespace Response (QUERY_DEV_NS_RSP)  .3 Server Print Ticket to Devmode Request	. 22 . 22 . 24 . 24 . 25 . 25 . 26 . 26 . 27 . 28 . 29 . 29
2	2.1 Transpo 2.2 Messag 2.2.1 Sha 2.2.2 Inte 2.2.2.1 2.2.2.1 2.2.2.2 2.2.3 Prin 2.2.3.1 2.2.3.1 2.2.3.1 2.2.3.1 2.2.3.1 2.2.3.1 2.2.3.1 2.2.3.1	ert	. 22 . 22 . 24 . 24 . 25 . 25 . 26 . 26 . 27 . 28 . 29 . 29
2	2.1 Transpo 2.2 Messag 2.2.1 Sha 2.2.2 Inte 2.2.2.1 2.2.2.1 2.2.2.2 2.2.3 Prin 2.2.3.1 2.2.3.1 2.2.3.1 2.2.3.1 2.2.3.1 2.2.3.1 2.2.3.1 2.2.3.1	erte Syntax red Message Header (SHARED_MSG_HEADER) erface Manipulation Interface Query	. 22 . 22 . 24 . 24 . 25 . 25 . 26 . 26 . 27 . 28 . 29 . 29

2.2.3.2.5	Server Devmode to Print Ticket Request	
	(DEVMODE_TO_PRINT_TKT_REQ)	31
2.2.3.2.6	Client Devmode to Print Ticket Response	
	(DEVMODE_TO_PRINT_TKT_RSP)	32
2.2.3.2.7	Server Print Caps Request (PRINT_CAPS_REQ)	33
2.2.3.2.8		33
2.2.3.2.9	Server Print Caps From Print Ticket Request	
	(PRINT_CAPS_FROM_PRINT_TKT_REQ)	34
2.2.3.2.10	Client Print Caps From Print Ticket Response	
	(PRINT_CAPS_FROM_PRINT_TKT_RSP)	34
	Server Validate Print Ticket Request (VALIDATE_PRINT_TKT_REQ)	
	Client Validate Print Ticket Response (VALIDATE_PRINT_TKT_RSP)	
	Driver Interface	
2.2.4.1 Init	tialization Messages	
2.2.4.1.1	Server Initialize Printer Request (INIT_PRINTER_REQ)	
2.2.4.1.2	Client Initialize Printer Response (INIT_PRINTER_RSP)	37
	pability Negotiation Messages	
2.2.4.2.1	Server Get All Dev Caps Request (GET_ALL_DEV_CAPS_REQ)	38
	Client Get All Dev Caps Response (GET_ALL_DEV_CAPS_RSP)	
2.2.4.2.3	Server Convert Devmode Request (CONVERT_DEVMODE_REQ)	39
2.2.4.2.4	Client Convert Devmode Response (CONVERT_DEVMODE_RSP)	40
2.2.4.2.5	Server Get Device Capability Request (GET_DEVICE_CAP_REQ)	41
2.2.4.2.6	Client Get Device Capability Response (GET_DEVICE_CAP_RSP)	42
2.2.4.2.7	Server Document Properties Request (DOC_PROPERTIES_REQ)	42
2.2.4.2.8	Client Document Properties Response (DOC_PROPERTIES_RSP)	43
2.2.4.2.9	Server Get Device Adjustment Request	
	(MXDC_GETPDEV_ADJUSTMENT_REQ)	45
2.2.4.2.10	Client Get Device Adjustment Reply	
	(MXDC_GETPDEV_ADJUSTMENT_RSP)	46
2.2.4.3 Use	er Interface Messages	
2.2.4.3.1	Printer Properties UI	47
2.2.4.3.3		
	(ASYNC_PRINTER_PROPS_REQ)	47
2.2.4.3.3	1.2 Client Async Printer Properties Response	
	(ASYNC_PRINTER_PROPS_RSP)	48
2.2.4.3.3		
	(PRINTER_PROPS_CALLBACK_REQ)	48
2.2.4.3.3	1.4 Server Printer Properties Callback Response	
	(PRINTER_PROPS_CALLBACK_RSP)	49
2.2.4.3.3	1.5 Server Cancel Async Printer Properties Request	
	(CANCEL_ASYNC_PRINTER_PROPS_REQ)	49
2.2.4.3.3	1.6 Client Cancel Async Printer Properties Response	
	(CANCEL_ASYNC_PRINTER_PROPS_RSP)	49
2.2.4.3.2	Document Properties UI	50
2.2.4.3.2	2.1 Server Async Document Properties Request	
	(ASYNC_DOC_PROPS_REQ)	50
2.2.4.3.2	2.2 Client Async Document Properties Response	
	(ASYNC_DOC_PROPS_RSP)	51
2.2.4.3.2	2.3 Client Document Properties Callback Request	
	(DOC_PROPS_CALLBACK_REQ)	51
2.2.4.3.2	2.4 Server Document Properties Callback Response	
	(DOC_PROPS_CALLBACK_RSP)	52

	2.2.4.3.2.5	Server Cancel Async Document Properties Request (CANCEL_ASYNC_DOC_PROPS_REQ)	ES
	224226	Client Council Asyma Decument Departies December	55
	2.2.4.3.2.6	Client Cancel Async Document Properties Response (CANCEL_ASYNC_DOC_PROPS_RSP)	гэ
	2.2.4.3.2.7		53
	2.2.4.3.2./	(MOVE_DOC_PROPERTIES_REQ)	E 2
	2.2.4.3.2.8	Client Mayo Decument Proporties Window Bonk	55
	2.2.4.3.2.6	Client Move Document Properties Window Reply (MOVE_DOC_PROPERTIES_RSP)	Ε1
225	VMI Dagum		
2.2.5	Dovice Can	nent (XML_DOCUMENT)abilities (TSDEVICE CAPABILITIES)	54
		perty (TSPRINTER PROPERTY)	
2.2./	Printer Prop	Derty (TSPRINTER_PROPERTY)	90
		ls	
		ata Model	
		n	
		er Triggered Events	
		Events and Sequencing Rules	
3.1.	5.1 Process	sing a Shared Message Header	58
		ce Manipulation	
		erface Query Message	
	3.1.5.2.1.1	Sending an Interface Query Message	59
	3.1.5.2.1.2	Receiving an Interface Query Message	59
		erface Release Message	
		Sending an Interface Release Message	
	3.1.5.2.2.2	Receiving an Interface Release Message	59
		ts	
3.1.7	Other Loca	l Events	59
		ata Model	
3.2.2	Timers		59
3.2.3	Initializatio	n	60
3.2.4	Higher-Lay	er Triggered Events	60
3.2.5	Processing	Events and Sequencing Rules	60
3.2.	5.1 Interfa	ce Manipulation	60
3.	2.5.1.1 Into	erface Query Message	60
	3.2.5.1.1.1	Processing a Query Interface Request	60
	3.2.5.1.1.2	Sending a Query Interface Response	60
		Ticket Interface	
3.	2.5.2.1 Init	ialization Messages	60
	3.2.5.2.1.1	Processing a Get Supported Versions Request	60
	3.2.5.2.1.2	Sending a Get Supported Versions Response	60
	3.2.5.2.1.3	Processing a Bind Printer Request	60
	3.2.5.2.1.4	Sending a Bind Printer Response	61
3.	2.5.2.2 Cap	pability Negotiation Messages	61
	3.2.5.2.2.1	Processing a Query Device Namespace Request	
	3.2.5.2.2.2	Sending a Query Device Namespace Response	
	3.2.5.2.2.3	Processing a Print Ticket to Devmode Request	61
	3.2.5.2.2.4	Sending a Print Ticket to Devmode Response	
	3.2.5.2.2.5	Processing a Devmode to Print Ticket Request	
	3.2.5.2.2.6	Sending a Devmode to Print Ticket Response	
	3.2.5.2.2.7	Processing a Print Caps Request	
	•	· ' '	_

3.2.5.2.2.8 Sending a Print Caps Response	
3.2.5.2.2.10 Sending a Print Caps From Print Ticket Response	
3.2.5.2.2.11 Processing a Validate Print Ticket Request	
3.2.5.2.2.12 Sending a Validate Print Ticket Response	
3.2.5.3 Printer Driver Interface	
3.2.5.3.1 Initialization Messages	
3.2.5.3.1.1 Processing an Initialize Printer Request	
3.2.5.3.1.2 Sending an Initialize Printer Response	
3.2.5.3.2 Capability Negotiation Messages	63
3.2.5.3.2.1 Processing a Get All Dev Caps Request	
3.2.5.3.2.2 Sending a Get All Dev Caps Response	
3.2.5.3.2.3 Processing a Convert Devmode Request	
3.2.5.3.2.4 Sending a Convert Devmode Response	
3.2.5.3.2.5 Processing a Get Device Capability Request	
3.2.5.3.2.6 Sending a Get Device Capability Response	63
3.2.5.3.2.7 Processing a Document Properties Request	63
3.2.5.3.2.8 Sending a Document Properties Response	64
3.2.5.3.2.9 Processing a Get Device Adjustment Request	
3.2.5.3.2.10 Sending a Get Device Adjustment Response	
3.2.5.3.3 User Interface Messages	
3.2.5.3.3.1 Printer Properties UI	
3.2.5.3.3.1.1 Processing an Async Printer Properties Request	
3.2.5.3.3.1.2 Sending an Async Printer Properties Response	
3.2.5.3.3.1.3 Sending a Printer Properties Callback Request	
3.2.5.3.3.1.4 Processing a Printer Properties Callback Response	
3.2.5.3.3.1.5 Processing a Cancel Async Printer Properties Request	
3.2.5.3.3.1.6 Sending a Cancel Async Printer Properties Response	
3.2.5.3.3.2 Document Properties UI	
3.2.5.3.3.2.1 Processing an Async Document Properties Request	65
3.2.5.3.3.2.2 Sending an Async Document Properties Response	65
3.2.5.3.3.2.3 Sending a Document Properties Callback Request	
3.2.5.3.3.2.4 Processing a Document Properties Callback Response	
3.2.5.3.3.2.5 Processing a Cancel Async Document Properties Request	
3.2.5.3.3.2.6 Sending a Cancel Async Document Properties Response	
3.2.5.3.3.3 Processing a Move Document Properties Window Request 3.2.5.3.3.4 Sending a Move Document Properties Window Reply	
3.2.6 Timer Events	
3.2.7 Other Local Events	
3.3 Server Details	
3.3.1 Abstract Data Model	
3.3.2 Timers	
3.3.3 Initialization	
3.3.4 Higher-Layer Triggered Events	
3.3.5 Processing Events and Sequencing Rules	
3.3.5.1 Printer Ticket Interface	
3.3.5.1.1 Initialization Messages	
3.3.5.1.1.1 Sending a Get Supported Versions Request	
3.3.5.1.1.2 Processing a Get Supported Versions Response	
3.3.5.1.1.3 Sending a Bind Printer Request	
3.3.5.1.1.4 Processing a Bind Printer Response	
3.3.5.1.2 Capability Negotiation Messages	
3.3.5.1.2.1 Sending a Query Device Namespace Request	67

3.3.5.1.2.2 Processing a Query Device Namespace Response	
3.3.5.1.2.3 Sending a Print Ticket to Devmode Request	68
3.3.5.1.2.4 Processing a Print Ticket to Devmode Response	
3.3.5.1.2.5 Sending a Devmode to Print Ticket Request	
3.3.5.1.2.6 Processing a Devmode to Print Ticket Response	
3.3.5.1.2.7 Sending a Print Caps Request	
3.3.5.1.2.8 Processing a Print Caps Response	
3.3.5.1.2.9 Sending a Print Caps from Print Ticket Request	
3.3.5.1.2.10 Processing a Print Caps from Print Ticket Response	
3.3.5.1.2.11 Sending a Validate Print Ticket Request	
3.3.5.1.2.12 Processing a Validate Print Ticket Response	
3.3.5.2 Printer Driver Interface	
3.3.5.2.1 Initialization Messages	
3.3.5.2.1.1 Sending an Initialize Printer Request	65
3.3.5.2.2 Capability Negotiation Messages	
3.3.5.2.2.1 Sending a Get All Dev Caps Request	
3.3.5.2.2.2 Processing a Get All Dev Caps Response	
3.3.5.2.2.3 Sending a Convert Dev Mode Request	60
3.3.5.2.2.4 Processing a Convert Dev Mode Response	
3.3.5.2.2.5 Sending a Get Device Capability Request	70
3.3.5.2.2.6 Processing a Get Device Capability Response	
3.3.5.2.2.7 Sending a Document Properties Request	
3.3.5.2.2.8 Processing a Document Properties Response	
3.3.5.2.2.9 Sending a Get Device Adjustment Request	
3.3.5.2.2.10 Processing a Get Device Adjustment Response	
3.3.5.2.3 User Interface Messages	71
3.3.5.2.3.1 Printer Properties UI	71
3.3.5.2.3.1.1 Sending an Async Printer Properties Request	
3.3.5.2.3.1.2 Processing an Async Printer Properties Response	
3.3.5.2.3.1.3 Processing a Printer Properties Callback Request	
3.3.5.2.3.1.4 Sending a Printer Properties Callback Response	
3.3.5.2.3.1.5 Sending a Cancel Async Printer Properties Request	
3.3.5.2.3.1.6 Processing a Cancel Async Printer Properties Response	
3.3.5.2.3.2 Document Properties UI	
3.3.5.2.3.2.1 Sending an Async Document Properties Request	
3.3.5.2.3.2.3 Processing an Async Document Properties Response	
3.3.5.2.3.2.4 Sending a Document Properties Callback Response	
3.3.5.2.3.2.5 Sending a Document Properties Caliback Response	
3.3.5.2.3.2.6 Processing a Cancel Async Document Properties Response	
3.3.5.2.3.3 Sending a Move Document Properties Window Request	
3.3.5.2.3.4 Processing a Move Document Properties Window Reply	
3.3.6 Timer Events	
3.3.7 Other Local Events	
4 Protocol Examples	74
5 Security	87
5.1 Security Considerations for Implementers	
5.2 Index of Security Parameters	
,	
6 Appendix A: Product Behavior	88

7	Change Tracking	89
8	Index	90

#### 1 Introduction

The Remote Desktop Protocol: XML Paper Specification (XPS) Print Virtual Channel Extension is an extension of the Remote Desktop Protocol: Basic Connectivity and Graphics Remoting (as specified in [MS-RDPBCGR]). The Remote Desktop Protocol: XML Paper Specification (XPS) Print Virtual Channel Extension runs over a dynamic virtual channel, as specified in [MS-RDPEDYC]. The Remote Desktop Protocol: XPS Print Virtual Channel Extension is used to redirect printing jobs from the **terminal server** to the terminal client. It specifies the communication between a **virtual printer driver** installed on the terminal client.

Sections 1.8, 2, and 3 of this specification are normative and can contain the terms MAY, SHOULD, MUST, MUST NOT, and SHOULD NOT as defined in RFC 2119. Sections 1.5 and 1.9 are also normative but cannot contain those terms. All other sections and examples in this specification are informative.

### 1.1 Glossary

The following terms are defined in [MS-GLOS]:

binary large object (BLOB) client computer globally unique identifier (GUID) terminal server Unicode Unicode string

The following terms are specific to this document:

**client printer driver:** An original equipment manufacturer (OEM) **printer driver** installed on the client. The **client printer driver** services actual printer hardware to render any printing information.

**DEVMODE:** A binary BLOB (binary large object) of data that identifies various printing capabilities such as driver version, paper size, print quality, and custom fields that the **printer driver** uses to render a document on paper. The actual data stored in the **DEVMODE** depends on the driver implementation. Also, see the description of **DEVMODE** available on MSDN, at http://msdn.microsoft.com/en-us/library/dd183565(VS.85).aspx. This protocol does not process the content of a **DEVMODE**.

**interface:** A collection of messages used together. **Interfaces** support inheritance and extensibility through the Interface Query message.

**print ticket:** An XML representation of a **DEVMODE**. The actual schema depends on the implementation of the **printer driver**.

**printer driver:** A software module that translates drawing commands from an application into drawing commands that are interpreted by the printer hardware.

**printer port:** Hardware port that transfers drawing commands to the printer hardware.

**printer queue:** A collection of **printer drivers** and **printer ports**. It maintains a list of print jobs to the printer.

- **printing subsystem:** A server-side operating system component that manages a **printer** driver. Within the context of this protocol, the **printing subsystem** communicates with the virtual printer driver.
- **virtual printer driver:** A **printer driver** installed on a server computer that does not require printer hardware. Instead, it acts as a proxy to the **client printer driver**.
- **XML Paper Specification (XPS):** A Microsoft XML-based document format, introduced in Windows Vista. **XPS** describes the set of conventions for the use of XML and other widely available technologies to describe the content and appearance of paginated documents.
- MAY, SHOULD, MUST, SHOULD NOT, MUST NOT: These terms (in all caps) are used as described in <a href="[RFC2119">[RFC2119]</a>. All statements of optional behavior use either MAY, SHOULD, or SHOULD NOT.

#### 1.2 References

References to Microsoft Open Specifications documentation do not include a publishing year because links are to the latest version of the documents, which are updated frequently. References to other documents include a publishing year when one is available.

#### 1.2.1 Normative References

We conduct frequent surveys of the normative references to assure their continued availability. If you have any issue with finding a normative reference, please contact <a href="mailto:dochelp@microsoft.com">dochelp@microsoft.com</a>. We will assist you in finding the relevant information.

[MS-DTYP] Microsoft Corporation, "Windows Data Types".

[MS-ERREF] Microsoft Corporation, "Windows Error Codes".

[MS-RDPBCGR] Microsoft Corporation, "Remote Desktop Protocol: Basic Connectivity and Graphics Remoting".

[MS-RDPEDYC] Microsoft Corporation, "Remote Desktop Protocol: Dynamic Channel Virtual Channel Extension".

[MS-RDPEFS] Microsoft Corporation, "Remote Desktop Protocol: File System Virtual Channel Extension".

[MS-RDPEPC] Microsoft Corporation, "Remote Desktop Protocol: Print Virtual Channel Extension".

[MS-RDPERP] Microsoft Corporation, "Remote Desktop Protocol: Remote Programs Virtual Channel Extension".

[RFC2119] Bradner, S., "Key words for use in RFCs to Indicate Requirement Levels", BCP 14, RFC 2119, March 1997, <a href="http://www.rfc-editor.org/rfc/rfc2119.txt">http://www.rfc-editor.org/rfc/rfc2119.txt</a>

#### 1.2.2 Informative References

[MS-GLOS] Microsoft Corporation, "Windows Protocols Master Glossary".

[MSFT-XMLPAPER] Microsoft Corporation, "XML Paper Specification", <a href="http://www.microsoft.com/whdc/xps/default.mspx">http://www.microsoft.com/whdc/xps/default.mspx</a>

#### 1.3 Overview

In a typical terminal server scenario, the physical printer device is located on the **client computer**, while applications are running on the terminal server. Clients often need to print documents using the printer that is physically connected to the client computer. The Remote Desktop Protocol: XPS Print Virtual Channel Extension allows these jobs to be redirected to the client printer. The platform-independent **XML Paper Specification (XPS)** document format specifies the content-specific and document-specific properties of the print jobs.

The Remote Desktop Protocol: XPS Print Virtual Channel Extension specifies communication between a virtual printer driver installed on a terminal server and a printer driver installed on the client computer. The primary purpose of this protocol is to acquire printing capabilities and to display a printer-specific user interface on the client computer.

This protocol extension consists of the following interfaces.

**Printer Ticket Interface:** See section <u>1.3.2.2</u>. This interface is a group of messages that specifies how a particular document is rendered in XPS format. It also supplies a means for translating between older types of document properties.

**Printer Driver Interface:** See section <u>1.3.2.3</u>. This interface is a group of messages that specifies printer capabilities that are negotiated between the client and the server. It also assists in displaying a printer-specific user interface on the client computer.

To maintain backward compatibility, as well as to extend the lifetime of the two interfaces, the Remote Desktop Protocol: XPS Print Virtual Channel Extension includes helper messages for interface manipulation (as specified in section 1.3.2.1), which are applicable to both interfaces.

	Server	Client	
Printing subsystem			
Virtual Print Driver		Client Printer Driver	
Printer Driver Interface Print Ticket		Printer Driver Interface	Print Ticket interface
RDPEXPS server protocol		RDPEXPS client protocol	
	Virtual	channel	

# Figure 1: Client and server stack illustrating the relationship of the protocol to the printing subsystem, virtual print driver, and client printer driver

#### 1.3.1 XPS Basics

The XML Paper Specification describes XPS documents. It provides a straight mapping between printer-agnostic and printer-specific data. Every XPS document includes descriptive content for each page of a document, the embedded images and fonts, and digital rights management information. For more information, see [MSFT-XMLPAPER].

#### 1.3.2 XPS Print Virtual Channel Protocol

#### 1.3.2.1 Interface Manipulation

In the context of the Remote Desktop Protocol: XPS Print Virtual Channel Extension, interfaces are groups of messages with a common identifier. The Remote Desktop Protocol: XPS Print Virtual Channel Extension includes a common infrastructure for manipulating these interfaces, called Interface Manipulation. This infrastructure consists of <a href="Interface Query">Interface Query</a> and <a href="Interface Release">Interface Release</a> messages. A newer version of an interface MAY be retrieved by sending an Interface Query message. In addition, to keep the number of active interfaces on the network low, an interface is terminated by means of an Interface Release message.

Interfaces are identified by interface identifiers (**InterfaceIds**, section 3.1.1). An **InterfaceId**, together with a function ID (**FunctionId**, section 3.1.1), uniquely identifies the request message. **FunctionIds** are explicitly specified only in request messages. Reply packets contain only message IDs (**MessageId**, section 3.1.1), and hence implicitly contain the **FunctionId** for which they were associated. A further differentiation exists between **InterfaceIds** and **MessageIds** originating from either the client or the server side of the connection. The uniqueness of these IDs is guaranteed only for those **InterfaceIds** that originate from the same side of the connection. This means that a request from server to client with **InterfaceId** 1 and **MessageId** 2 is different than a request with the same IDs from the client side. The same is true for replies.

#### 1.3.2.1.1 Interface Query

An Interface Query is a request/reply exchange. It establishes a new interface ID that MAY be used as part of a different interface. For example, version 1.0 of the protocol supports messages AA, AB, and AC. These messages are always available for processing on both sides of the connection, and MAY be called without any explicit query interface exchanges. If a new server or client is introduced with improved interface exchanges, an implementer MAY add two new messages—BA and BB. These two new messages form a new interface, which is identified by a **GUID**. To establish whether the remote side of the interface supports these new messages, an Interface Query message is sent as a request, and the interface GUID is specified. If the interface is not supported, the remote side returns a failure message. Otherwise, it returns a new interface ID, which is used in the headers of message BA and message BB packets to identify this new interface.

#### 1.3.2.1.2 Interface Release

After a particular interface is no longer needed, an Interface Release message is sent. From this point forward, the interface ID being released is invalid and MUST NOT participate in any packet exchanges until it is acquired using another <a href="Interface Query">Interface Query</a> message, or a packet exchange that contains an interface ID. An Interface Release message MUST NOT be issued until all replies for any outstanding requests on that interface have been satisfied. An Interface Release message MUST only be issued from the side that received the interface ID in a reply to an Interface Query request message.

#### 1.3.2.2 Printer Ticket Interface

The Printer Ticket Interface is a set of messages used to negotiate **print tickets** between the client and the server. The protocol does not marshal or by any means examine the contents of the print ticket. It provides a transport for the server to use to query the print ticket from the printer driver on the client. This interface is used to implement a virtual printer driver on the server. For example, whenever the system queries this virtual driver for a print ticket, the driver uses the Printer Ticket Interface to query the printer driver on the client for the actual ticket.

#### 1.3.2.2.1 Printer Ticket Interface Initialization Messages

There are two types of Printer Ticket Interface initialization messages:

- Bind Printer
- Get Supported Versions

These messages are invoked by the operating system to initialize the printer driver and inspect its version before any other messages in the Printer Ticket Interface.

#### 1.3.2.2.2 Printer Ticket Interface Capability Negotiation Messages

These messages are used to acquire capabilities from the print ticket.

The first figure in section 1.3.2.3 shows a sample exchange of the Printer Ticket Interface (the message exchange for this interface is represented by the gray arrows in the diagram).

#### 1.3.2.3 Printer Driver Interface

The Printer Driver Interface is supported by a virtual printer driver on the server. It behaves like a proxy between the virtual printer driver and the actual printer driver on the client. The set of messages in this interface is used to initialize, query printer driver capabilities, and display custom printing user interfaces (UIs) to the user. Some of the data sent in these messages is defined by the printer driver and is not validated or changed in any way by the Printer Driver Interface when transferring between client and server.

The first two figures show sample exchanges of Printer Driver and Printer Ticket Interface messages.

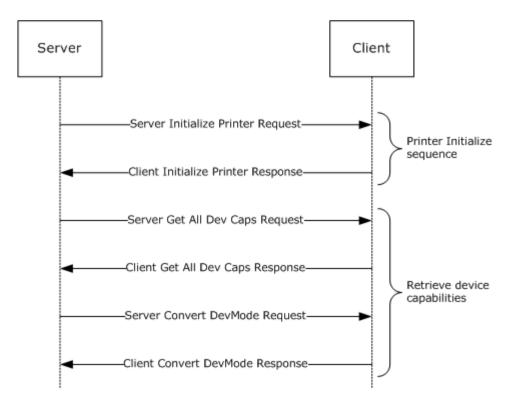


Figure 2: Initializing printer sequence

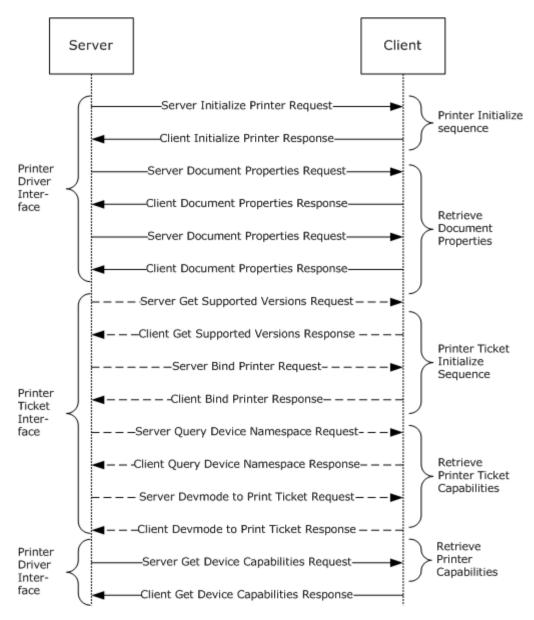


Figure 3: Printing a document sequence

### 1.3.2.3.1 Printer Driver Interface Initialization Messages

Printer Driver Interface initialization messages are expected first, before any capability negotiation messages. No other Printer Driver Interface initialization messages are expected after this sequence. The first figure in section  $\underline{1.3.2.3}$  shows a typical initialization message exchange sequence.

#### 1.3.2.3.2 Printer Driver Interface Capability Negotiation Messages

Capability negotiation messages are typically used when printing or displaying printing capabilities.

The second figure in section  $\underline{1.3.2.3}$  shows a typical message exchange sequence during capability negotiation.

### 1.3.2.3.3 User Interface Messages

Every printer driver is responsible for displaying two custom user interfaces: one for document properties and one for printer properties. Because a custom UI is difficult to negotiate over a network, the virtual server printer driver exposes its own custom UI by delegating these requests to the **client printer driver**. The client printer driver contains the actual implementation of these interfaces. The following two figures show a typical packet exchange for displaying UI. In the first figure, the UI is opened and closed by the user on the client machine. In the second figure, the UI is displayed on the client but then canceled by the server. This sequence is typical in situations that cause the UI to disappear, such as the locking of the user's desktop.

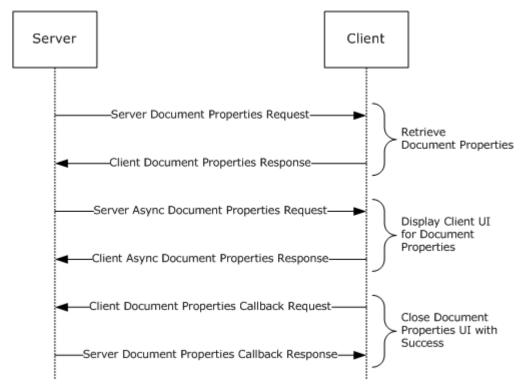


Figure 4: Open and close document properties UI

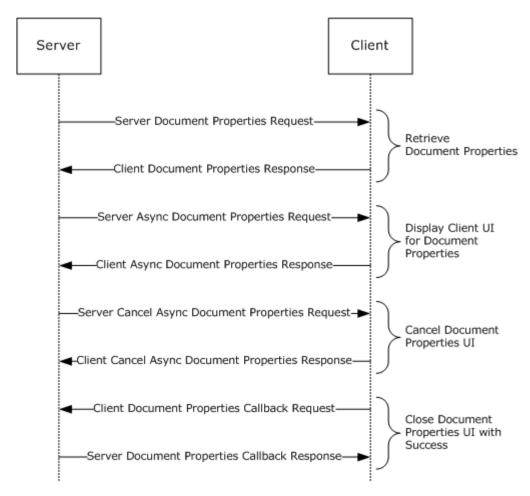


Figure 5: Open and cancel document properties UI

### 1.4 Relationship to Other Protocols

The Remote Desktop Protocol: XPS Print Virtual Channel Extension is embedded in dynamic virtual channel transport, as specified in [MS-RDPEDYC] section 1.3.3.1.

This protocol extension works in conjunction with the Remote Desktop Protocol: Print Virtual Channel Extension (as specified in [MS-RDPEPC]), which creates **printer queues** for redirected printers (described in sections 3.2.5.1.1 and 3.3.5.1.1), and also carries the printer output from print jobs initiated by the server applications. The Remote Desktop Protocol: XPS Print Virtual Channel Extension helps redirect user interface elements and allows users to set printing properties for the printer queues that have been already created by the Remote Desktop Protocol: Print Virtual Channel Extension. This protocol is activated if the printer queue supports XPS Mode as described in section 3.1.1.2 of [MS-RDPEPC]. This protocol will be active only for that printer queue.

If the protocol [MS-RDPERP] is present and active, this protocol uses it to maintain a **WindowHandle** as described in the Abstract Data Model (section 3.1.1) of this document.

The following diagram illustrates dependencies between the various protocols mentioned here.

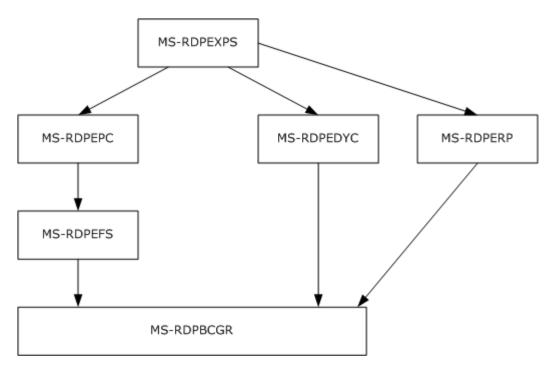


Figure 6: Relationships among protocols

### 1.5 Prerequisites/Preconditions

The Remote Desktop Protocol: XPS Print Virtual Channel Extension operates only after the dynamic virtual channel transport is fully established. If the dynamic virtual channel transport is terminated, no other communication over this protocol extension occurs.

This protocol is message-based and assumes preservation of the packet as a whole and does not allow for fragmentation. Packet reassembly is based on the information provided by the underlying dynamic virtual channel transport. This document assumes packet chunks have already been reassembled based on that information.

#### 1.6 Applicability Statement

The Remote Desktop Protocol: XPS Print Virtual Channel Extension is designed to be run within the context of an RDP virtual channel established between a client and a server (see section 2.1, Transport). This protocol extension is applicable when applications running on the terminal server need to redirect print jobs to a printer physically located on a client machine.

#### 1.7 Versioning and Capability Negotiation

Versioning is supported through the use of interface manipulation messages, as specified in section 1.3.2.1.

#### 1.8 Vendor-Extensible Fields

The Remote Desktop Protocol: XPS Print Virtual Channel Extension uses HRESULTs as specified in <a href="MS-ERREF">[MS-ERREF]</a> section 2.1. Vendors are free to choose their own values, as long as the C bit (0x20000000) is set, indicating that it is a customer code.

20 / 92

[MS-RDPEXPS] - v20140502

Remote Desktop Protocol: XML Paper Specification (XPS) Print Virtual Channel Extension

Copyright © 2014 Microsoft Corporation.

Release: Thursday, May 15, 2014

This protocol also uses Win32 error codes. These values are taken from the Windows error number space as specified in <a href="MS-ERREF">[MS-ERREF]</a> section 2.2. Vendors SHOULD reuse those values with their indicated meanings. Choosing any other value runs the risk of a collision in the future.

Vendors MAY define their own interfaces and use them through the interface manipulation mechanism, as specified in section 1.3.2.1.

## 1.9 Standards Assignments

None.

# 2 Messages

### 2.1 Transport

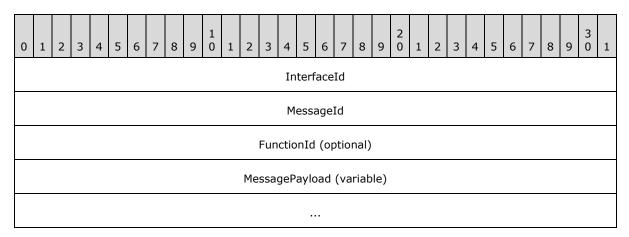
The Remote Desktop Protocol: XPS Print Virtual Channel Extension is designed to operate over dynamic virtual channels, as specified in <a href="MS-RDPEDYC">[MS-RDPEDYC</a>] section 1.3.3.1, using the names TSVCTKT (used to transport Printer Ticket Interface messages) and XPSRD (used to transport Printer Driver Interface messages). If <a href="MS-RDPEDYC">[MS-RDPEDYC</a>] supports version 2 as it is described in section <a href="1.7">1.7</a>, then both channels (TSVCTKT and XPSRD) are created with a priority class of 0; otherwise, the channels have no priority assigned to them.

### 2.2 Message Syntax

The following sections specify Remote Desktop Protocol: XPS Print Virtual Channel Extension message syntax.

#### 2.2.1 Shared Message Header (SHARED\_MSG\_HEADER)

Every Remote Desktop Protocol: XPS Print Virtual Channel Extension packet contains a common header.



InterfaceId (4 bytes): A 32-bit unsigned integer that represents the common identifier for the interface. The default value is 0x00000000, and if the message uses this default interface ID, it is interpreted as the main interface for which this channel has been instantiated. All other values MUST be retrieved either from an Interface Query message response (QI RSP) or from responses that contain interface IDs. For example, in section 2.2.4.3.1.1 the Callback parameter describes an interface, and it represents an ID suitable for use as an interface ID in another set of request/reply sequences.

This ID is valid until an <a href="IFACE\_RELEASE">IFACE\_RELEASE</a> message is sent/received with that ID. After an IFACE\_RELEASE message, this ID is considered invalid. A packet with an invalid <a href="Invalid InterfaceId">InterfaceId</a> causes channel termination from the packet parser on the receiving end.

**MessageId (4 bytes):** A 32-bit unsigned integer that represents a unique ID for the request and response pair. Requests and responses are matched, in part, based on this ID.

**FunctionId (4 bytes):** A 32-bit unsigned integer. This field MUST be present only in request packets. Its value is either used in interface manipulation messages or defined for a specific interface. The following values are categorized by the interface for which they are defined.

#### Common IDs for all interfaces are as follows.

Value	Meaning
RIMCALL_RELEASE 0x00000001	Release the given interface ID
RIMCALL_QUERYINTERFACE 0x00000002	Query for a new interface

## Printer Ticket FunctionIds are as follows.

Value	Meaning
GET_SUPPORTED_VERSIONS_REQ 0x00000100	Server Get Supported Versions request
BIND_PRINTER_REQ 0x00000101	Server Bind Printer request
QUERY_DEV_NS_REQ 0x00000102	Server Query Device Namespace request
PRINT_TKT_TO_DEVMODE_REQ 0x00000103	Server Print Ticket to Devmode request
DEVMODE_TO_PRINT_TKT_REQ 0x00000104	Server Devmode to Print Ticket request
PRINT_CAPS_REQ 0x00000105	Server Print Caps request
PRINT_CAPS_FROM_PRINT_TKT_REQ 0x00000106	Server Print Caps From Print Ticket request
VALIDATE_PRINT_TKT_REQ 0x00000107	Server Validate Print Ticket request

#### Printer Driver FunctionIds are as follows.

Value	Meaning
INIT_PRINTER_REQ 0x00000100	Server Initialize Printer request
GET_ALL_DEV_CAPS_REQ 0x00000101	Server Get All Dev Caps request
CONVERT_DEVMODE_REQ 0x00000102	Server Convert Devmode request
GET_DEVICE_CAP_REQ 0x00000104	Server Get Device Capability request
DOC_PROPERTIES_REQ 0x00000105	Server Document Properties request

Value	Meaning
ASYNC_PRINTER_PROPS_REQ 0x00000107	Server Async Printer Properties request
CANCEL_ASYNC_PRINTER_PROPS_REQ 0x0000010A	Server Cancel Async Printer Properties request
ASYNC_DOC_PROPS_REQ 0x00000106	Server Async Document Properties request
CANCEL_ASYNC_DOC_PROPS_REQ 0x00000109	Server Cancel Async Document Properties request
MOVE_DOC_PROPERTIES_REQ 0x0000010B	Server Move Document Properties Window request
MXDC_GETPDEV_ADJUSTMENT_REQ 0x0000010C	Server Get Device Adjustments request

Printer Properties Callback FunctionIds are as follows.

Value	Meaning							
PRINTER_PROPS_CALLBACK_REQ 0x00000100	Client Printer Properties Callback request							

Document Properties Callback FunctionIds are as follows.

Value	Meaning
DOC_PROPS_CALLBACK_REQ 0x00000100	Client Document Properties Callback request

**MessagePayload (variable):** An array of unsigned 8-bit integers. The remainder of the message is interpreted based on the interface for which the packet is sent. This field is optional based on the packet length.

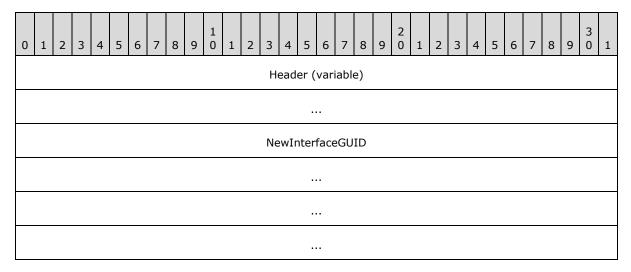
## 2.2.2 Interface Manipulation

#### 2.2.2.1 Interface Query

The Interface Query message is used to query for new interface versions based on a GUID, as defined in [MS-DTYP] section 2.3.4.

## 2.2.2.1.1 Query Interface Request (QI\_REQ)

The QI\_REQ request message is sent from either the client side or the server side, and is used to request a new interface ID.

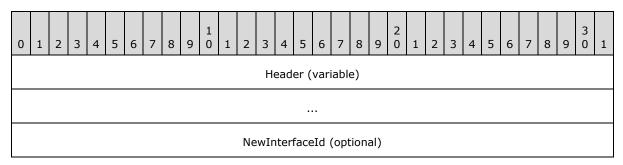


**Header (variable):** The common message header (as specified in section <u>2.2.1</u>). The **FunctionId** field in the common header MUST be set to RIMCALL\_QUERYINTERFACE (0x00000002).

**NewInterfaceGUID (16 bytes):** A 16-byte GUID that identifies the new interface.

### 2.2.2.1.2 Query Interface Response (QI\_RSP)

The QI\_RSP message is a response to the QI\_REQ request message.

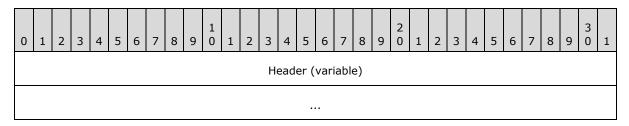


**Header (variable):** The common message header (as specified in section 2.2.1). The **InterfaceId** field and the **MessageId** field in this common message header MUST contain the same values as the **InterfaceId** and **MessageId** fields from the corresponding QI\_REQ request message.

**NewInterfaceId (4 bytes):** A 32-bit unsigned integer representing a new interface ID. This ID is valid until an <a href="IFACE\_RELEASE">IFACE\_RELEASE</a> message is sent as a response from the receiving side. If **NewInterfaceId** is omitted from the response, it MUST be assumed that the requested interface is not supported by the remote side.

# 2.2.2.2 Interface Release (IFACE\_RELEASE)

Terminates the lifetime of the interface. This message is one-way only.



**Header (variable):** The common message header (as specified in section 2.2.1). The **FunctionId** field MUST be set to RIMCALL\_RELEASE (0x00000001). The **MessageId** field MAY be ignored because this message does not require a reply. The **InterfaceId** field MUST be set to the **InterfaceId** of the interface that is being terminated. This message contains no payload.

#### 2.2.3 Printer Ticket Interface

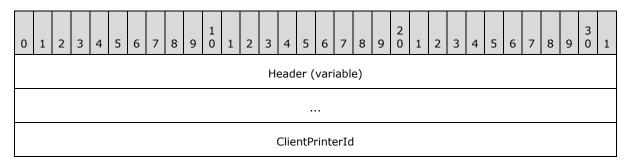
The Printer Ticket Interface is identified by the default interface ID 0x00000000. The default interface does not require <a href="Query Interface Request">Query Interface Request</a> (QI\_REQ) or <a href="Query Interface Response">Query Interface Response</a> (QI\_RSP) messages to initialize the interface. All requests flow from server to client and all responses flow from client to server.

Certain fields in this interface are payload between the client printer driver and the **printing subsystem**. The content and meaning of these fields depends on internal structures for these two systems and is not interpreted in any way by this protocol. Special consideration has to be taken regarding the implementation on both sides when they are based on different operating systems. The implementation has to translate these operating system-specific differences between the client printer driver and the printing subsystem.

#### 2.2.3.1 Initialization Messages

# 2.2.3.1.1 Server Get Supported Versions Request (GET\_SUPPORTED\_VERSIONS\_REQ)

This request retrieves an array of integers from the printer driver. The content of this array is not interpreted by this protocol and is passed only as payload.



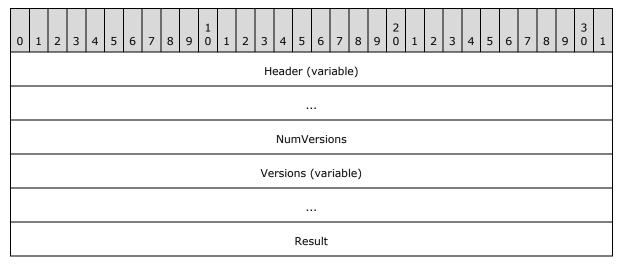
**Header (variable):** The common message header (as specified in section <u>2.2.1</u>). The **InterfaceId** field MUST be set to 0x00000000. The **FunctionId** field MUST be set to GET\_SUPPORTED\_VERSIONS\_REQ (0x00000100).

ClientPrinterId (4 bytes): A 32-bit unsigned integer. This ID is exchanged by the Remote Desktop Protocol: File System Virtual Channel Extension, as specified in [MS-RDPEFS]. The ClientPrinterId value MUST be the same as the DeviceId field in the DEVICE\_ANNOUNCE

header (as specified in <a href="MS-RDPEFS">[MS-RDPEFS</a>] section 2.2.1.3) that is embedded in the **DeviceList** field of the DR\_CORE\_DEVICELIST\_ANNOUNCE\_REQ packet (as specified in <a href="MS-RDPEFS">[MS-RDPEFS]</a>] section 2.2.2.9).

# 2.2.3.1.2 Client Get Supported Versions Response (GET\_SUPPORTED\_VERSIONS\_RSP)

GET\_SUPPORTED\_VERSIONS\_RSP is a reply message to <u>GET\_SUPPORTED\_VERSIONS\_REQ</u> and flows from client to server.



**Header (variable):** The common message header (as specified in section <u>2.2.1</u>). The **InterfaceId** field and the **MessageId** field in this message header MUST contain the same values as the **InterfaceId** and **MessageId** fields in the corresponding GET\_SUPPORTED\_VERSIONS\_REQ request message.

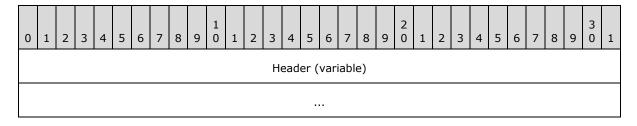
**NumVersions (4 bytes):** A 32-bit unsigned integer. This value contains the number of 4-byte elements in the **Versions** field.

**Versions (variable):** An array of 32-bit unsigned integers. The total number of bytes is NumVersions \* 4. The content of this array is generated by the client printer driver and is passed as payload by this protocol.

**Result (4 bytes):** An HRESULT that describes the result of the call.

## 2.2.3.1.3 Server Bind Printer Request (BIND\_PRINTER\_REQ)

When a redirected server printer is initialized by the server-side operating system, it calls into the server printer driver to establish the printer driver context. This message redirects such a call to the client side.



27 / 92

[MS-RDPEXPS] - v20140502

Remote Desktop Protocol: XML Paper Specification (XPS) Print Virtual Channel Extension

Copyright © 2014 Microsoft Corporation.

Release: Thursday, May 15, 2014



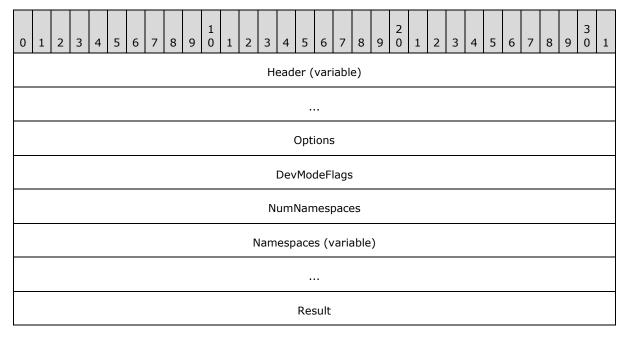
**Header (variable):** The common message header (as specified in section 2.2.1). The **InterfaceId** field MUST be set to 0x00000000. The **FunctionId** field MUST be set to BIND\_PRINTER\_REQ (0x00000101).

ClientPrinterId (4 bytes): A 32-bit unsigned integer. This ID is exchanged by the Remote Desktop Protocol: File System Virtual Channel Extension, as specified in [MS-RDPEFS]. The ClientPrinterId value MUST be the same as the DeviceId field in the DEVICE\_ANNOUNCE header (as specified in [MS-RDPEFS] section 2.2.1.3) that is embedded in the DeviceList field of the DR\_CORE\_DEVICELIST\_ANNOUNCE\_REQ packet (as specified in [MS-RDPEFS] section 2.2.2.9). This value uniquely identifies a printer on the client side.

**Version (4 bytes):** A 32-bit unsigned integer. This field is passed by the printing subsystem as a payload and is not interpreted by this protocol in any way.

#### 2.2.3.1.4 Client Bind Printer Response (BIND\_PRINTER\_RSP)

A reply to a <u>BIND\_PRINTER\_REQ</u> (Server Bind Printer Request) message, flowing from client to server.



**Header (variable):** The common message header (as specified in section 2.2.1). The **InterfaceId** field and the **MessageId** field in this message header MUST contain the same values as the **InterfaceId** and **MessageId** fields in the corresponding BIND\_PRINTER\_REQ request message.

**Options (4 bytes):** A 32-bit unsigned integer. Returned by the client printer driver. The content is treated as payload in this protocol.

**DevModeFlags (4 bytes):** A 32-bit unsigned integer. Returned by the client printer driver. The content is treated as payload in this protocol.

**NumNamespaces (4 bytes):** A 32-bit unsigned integer. The number of Namespace strings in the **Namespaces** field.

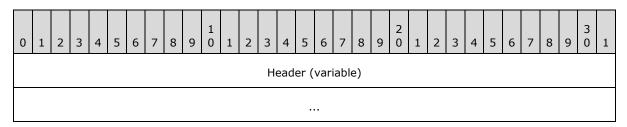
**Namespaces (variable):** An array of multiple zero-terminated Unicode 16-bit strings. The number is specified in the **NumNamespaces** field. Returned by the client printer driver. The content is treated as payload in this protocol.

**Result (4 bytes):** An HRESULT that describes the result of the call. This SHOULD match the HRESULT returned by the client-side driver.

#### 2.2.3.2 Capability Negotiation Messages

# 2.2.3.2.1 Server Query Device Namespace Request (QUERY\_DEV\_NS\_REQ)

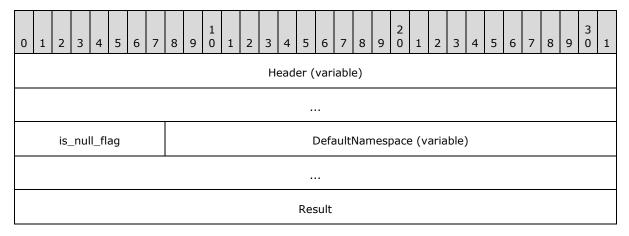
The QUERY\_DEV\_NS\_REQ request message is a server request for a default namespace from the printer driver on the client.



**Header (variable):** The common message header (as specified in section 2.2.1). The **InterfaceId** field MUST be set to 0x00000000. The **FunctionId** field MUST be set to QUERY\_DEV\_NS\_REQ (0x00000102). This message contains no additional payload.

#### 2.2.3.2.2 Client Query Device Namespace Response (QUERY\_DEV\_NS\_RSP)

The QUERY\_DEV\_NS\_RSP message returns the default namespace requested in the QUERY\_DEV\_NS\_REQ request message.



**Header (variable):** The common message header (as specified in section 2.2.1). The **InterfaceId** field and the **MessageId** field in this message header MUST contain the same

values as the **InterfaceId** and **MessageId** fields in the corresponding QUERY\_DEV\_NS\_REQ request message.

**is\_null\_flag (1 byte):** An 8-bit unsigned integer. This value determines whether the following optional **DefaultNamespace** field is present. It MUST be one of the following values.

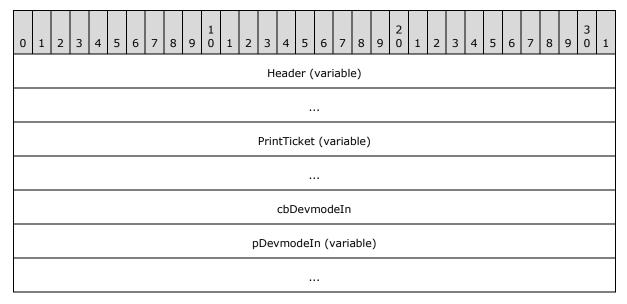
Value	Meaning						
0x00	DefaultNamespace field is present.						
0x01	DefaultNamespace field is not present.						

**DefaultNamespace (variable):** A null-terminated Unicode 16-bit string that contains the default namespace returned by the client printer driver. The content is treated as payload in this protocol.

**Result (4 bytes):** An HRESULT that describes the result of the call.

# 2.2.3.2.3 Server Print Ticket to Devmode Request (PRINT\_TKT\_TO\_DEVMODE\_REQ)

A PRINT\_TKT\_TO\_DEVMODE\_REQ request, flowing from the server to the client, is a request to convert an XML-based print ticket to a **DEVMODE binary large object (BLOB)**.



**Header (variable):** The common message header (as specified in section 2.2.1). The **InterfaceId** field MUST be set to 0x00000000. The **FunctionId** field MUST be set to PRINT TKT TO DEVMODE REQ (0x00000103).

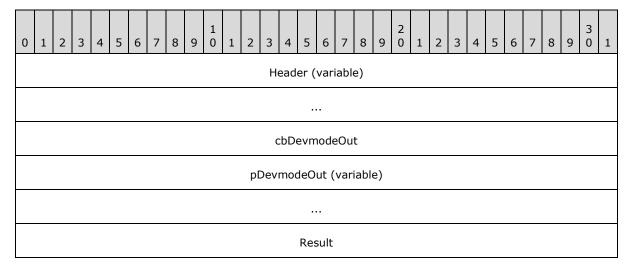
**PrintTicket (variable):** A print ticket in <u>XML\_DOCUMENT</u> format to be converted into a DEVMODE BLOB. The content is treated as payload in this protocol.

**cbDevmodeIn (4 bytes):** A 32-bit unsigned integer. This value MUST be the number of bytes in the **pDevmodeIn** byte array field.

**pDevmodeIn (variable):** A DEVMODE structure sent as an array of bytes. The content is generated by the printing subsystem and is treated as payload in this protocol.

# 2.2.3.2.4 Client Print Ticket to Devmode Response (PRINT\_TKT\_TO\_DEVMODE\_RSP)

Returns the updated DEVMODE packet in reply to <u>PRINT\_TKT\_TO\_DEVMODE\_REQ</u> (Server Print Ticket to Devmode Request) from client to server.



**Header (variable):** The common message header (as specified in section 2.2.1). The **InterfaceId** field and the **MessageId** field in this message header MUST contain the same values as the **InterfaceId** and **MessageId** fields in the corresponding PRINT TKT TO DEVMODE REQ request message.

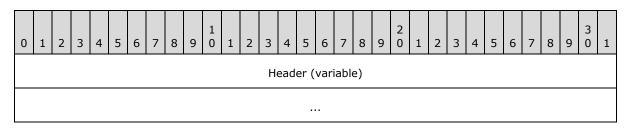
**cbDevmodeOut (4 bytes):** A 32-bit unsigned integer. This value MUST be the number of bytes in the **pDevmodeOut** byte array field.

**pDevmodeOut (variable):** This field contains an updated DEVMODE BLOB returned by the client printer driver, sent as an array of bytes. The content is treated as payload in this protocol.

**Result (4 bytes):** An HRESULT that describes the result of the call.

# 2.2.3.2.5 Server Devmode to Print Ticket Request (DEVMODE\_TO\_PRINT\_TKT\_REQ)

The DEVMODE\_TO\_PRINT\_TKT\_REQ server-to-client request is used to convert a DEVMODE BLOB into an XML-based print ticket.



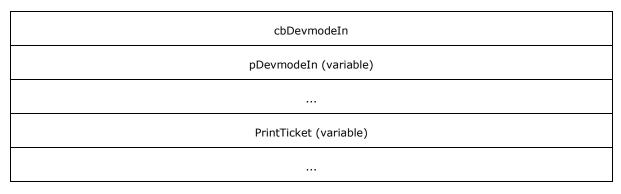
31 / 92

[MS-RDPEXPS] - v20140502

Remote Desktop Protocol: XML Paper Specification (XPS) Print Virtual Channel Extension

Copyright © 2014 Microsoft Corporation.

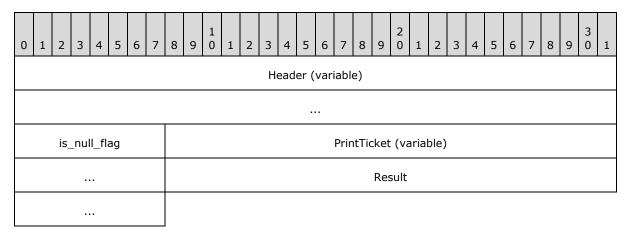
Release: Thursday, May 15, 2014



- **Header (variable):** The common message header (as specified in section 2.2.1). The **InterfaceId** field MUST be set to 0x00000000. The **FunctionId** field MUST be set to DEVMODE\_TO\_PRINT\_TKT\_REQ (0x00000104).
- **cbDevmodeIn (4 bytes):** A 32-bit unsigned integer. This value MUST be the number of bytes in the **pDevmodeIn** byte array field.
- **pDevmodeIn (variable):** A DEVMODE BLOB, represented as an array of bytes. The content is generated by the printing subsystem and is treated as payload in this protocol.
- **PrintTicket (variable):** A print ticket in <u>XML DOCUMENT</u> format, that is updated with information from the **pDevmodeIn** BLOB. The content is generated by the printing subsystem and is treated as payload in this protocol.

# 2.2.3.2.6 Client Devmode to Print Ticket Response (DEVMODE\_TO\_PRINT\_TKT\_RSP)

The DEVMODE\_TO\_PRINT\_TKT\_RSP response message is a response to the DEVMODE TO PRINT TKT REQ request message that contains an updated print ticket.



- **Header (variable):** The common message header (as specified in section <u>2.2.1</u>). The **InterfaceId** field and the **MessageId** field in this message header MUST contain the same values as the **InterfaceId** and **MessageId** fields in the corresponding DEVMODE TO PRINT TKT REQ request message.
- **is\_null\_flag (1 byte):** An 8-bit unsigned integer. This value determines whether the following optional **PrintTicket** field is present. **is\_null\_flag** MUST be one of the following values.

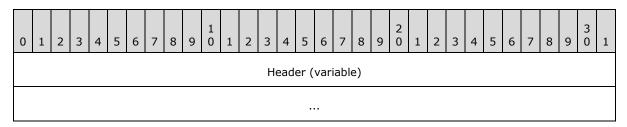
Value	Meaning						
0x00	PrintTicket field is present.						
0x01	PrintTicket field is not present.						

**PrintTicket (variable): PrintTicket**, if present, MUST contain the updated version of the print ticket, in <u>XML\_DOCUMENT</u> format, received in the DEVMODE\_TO\_PRINT\_TKT\_REQ request message that is returned by the client printer driver. The content is treated as payload in this protocol.

Result (4 bytes): An HRESULT that describes the result of the call.

# 2.2.3.2.7 Server Print Caps Request (PRINT\_CAPS\_REQ)

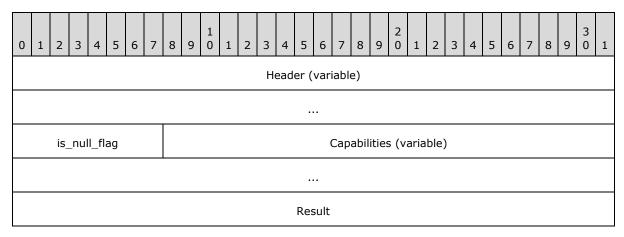
The PRINT\_CAPS\_REQ request message is used to request client printer capabilities. Each printer exposes certain capabilities such as duplex printing, stapling, or color support. These capabilities are redirected by using this message and the corresponding <a href="PRINT\_CAPS\_RSP">PRINT\_CAPS\_RSP</a> response message. The data contained in this message is opaque to the Remote Desktop Protocol: XPS Print Virtual Channel Extension.



**Header (variable):** The common message header (as specified in section 2.2.1). The **InterfaceId** field MUST be set to 0x00000000. The **FunctionId** field MUST be set to PRINT\_CAPS\_REQ (0x00000105). This message contains no payload.

## 2.2.3.2.8 Client Print Caps Response (PRINT\_CAPS\_RSP)

The PRINT\_CAPS\_RSP response message returns client print capabilities in response to a <a href="PRINT\_CAPS\_REQ">PRINT\_CAPS\_REQ</a> message.



- **Header (variable):** The common message header (as specified in section 2.2.1). The **InterfaceId** field and the **MessageId** field in this message header MUST contain the same values as the **InterfaceId** and **MessageId** fields in the corresponding PRINT\_CAPS\_REQ request message.
- **is\_null\_flag (1 byte):** An 8-bit unsigned integer. This field determines whether the following optional **Capabilities** field is present. **is\_null\_flag** MUST be one of the following values.

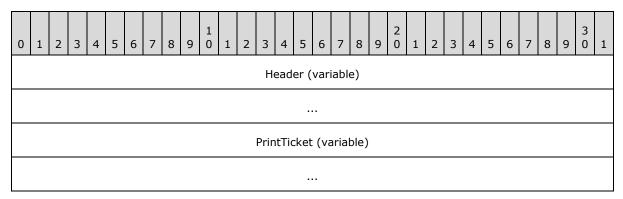
Value	Meaning						
0x00	Capabilities field is present.						
0x01	Capabilities field is not present.						

**Capabilities (variable):** This field describes the requested printer capabilities in <a href="XML DOCUMENT">XML DOCUMENT</a> format returned by the client printer driver. The content is treated as payload in this protocol.

Result (4 bytes): An HRESULT that describes the result of the call.

# 2.2.3.2.9 Server Print Caps From Print Ticket Request (PRINT\_CAPS\_FROM\_PRINT\_TKT\_REQ)

The PRINT\_CAPS\_FROM\_PRINT\_TKT\_REQ message is a server-to-client request for print capabilities from a given print ticket.



**Header (variable):** The common message header (as specified in section 2.2.1). The **InterfaceId** field MUST be set to 0x00000000. The **FunctionId** field MUST be set to PRINT\_CAPS\_FROM\_PRINT\_TKT\_REQ (0x00000106).

**PrintTicket (variable):** A print ticket for which printer capabilities MUST be retrieved, in <a href="XML\_DOCUMENT">XML\_DOCUMENT</a> format; the printer capabilities are retrieved for the specified print ticket only. The content is generated by the printing subsystem and is treated as payload in this protocol.

# 2.2.3.2.10 Client Print Caps From Print Ticket Response (PRINT\_CAPS\_FROM\_PRINT\_TKT\_RSP)

A client reply to a <u>PRINT\_CAPS\_FROM\_PRINT\_TKT\_REQ</u> message sent from the server, containing print capabilities.

0	1	2	3	4	5	6	7	8	9	1 0	1	2	3	4	5	6	7	8	9	2 0	1	2	3	4	5	6	7	8	9	3	1
	Header (variable)																														
	is_null_flag Capabilities (variable)																														
	Result																														

**Header (variable):** The common message header (as specified in section 2.2.1). The **InterfaceId** field and the **MessageId** field in this message header MUST contain the same values as the **InterfaceId** and **MessageId** fields in the corresponding PRINT\_CAPS\_FROM\_PRINT\_TKT\_REQ request message.

**is\_null\_flag (1 byte):** An 8-bit unsigned integer. This field determines whether the following optional **Capabilities** field is present. **is\_null\_flag** MUST be one of the following values.

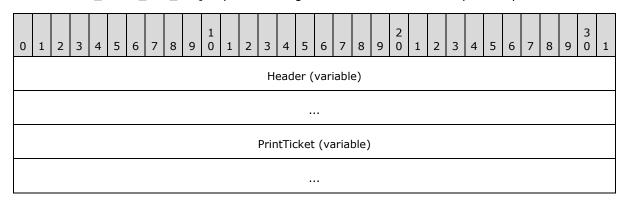
Value	Meaning						
0x00	Capabilities field is present.						
0x01	Capabilities field is not present.						

**Capabilities (variable):** The printer capabilities, in <u>XML DOCUMENT</u> format, returned by the client printer driver. The content is treated as payload in this protocol.

**Result (4 bytes):** An HRESULT that describes the result of the call.

#### 2.2.3.2.11 Server Validate Print Ticket Request (VALIDATE\_PRINT\_TKT\_REQ)

The VALIDATE\_PRINT\_TKT\_REQ request message is used to validate and update a print ticket.

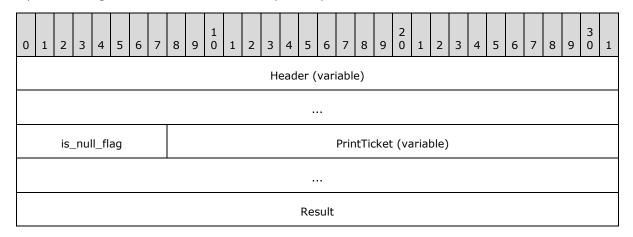


**Header (variable):** The common message header (as specified in section 2.2.1). The **InterfaceId** field MUST be set to 0x00000000. The **FunctionId** field MUST be set to VALIDATE\_PRINT\_TKT\_REQ (0x00000107).

**PrintTicket (variable):** The print ticket to validate, in <u>XML\_DOCUMENT</u> format. The content is generated by the printing subsystem and is treated as payload in this protocol.

#### 2.2.3.2.12 Client Validate Print Ticket Response (VALIDATE\_PRINT\_TKT\_RSP)

The VALIDATE\_PRINT\_TKT\_RSP response message is a reply to a <u>VALIDATE\_PRINT\_TKT\_REQ</u> request message and is used to return an updated print ticket.



**Header (variable):** The common message header (as specified in section 2.2.1). The **InterfaceId** field and the **MessageId** field in this message header MUST contain the same values as the **InterfaceId** and **MessageId** fields in the corresponding VALIDATE\_PRINT\_TKT\_REQ request message.

is\_null\_flag (1 byte): An 8-bit unsigned integer. This field determines whether the following optional PrintTicket field is present. is\_null\_flag MUST be one of the values in the following table.

Value	Meaning						
0x00	PrintTicket field is present.						
0x01	PrintTicket field is not present.						

**PrintTicket (variable):** The updated print ticket, in <u>XML\_DOCUMENT</u> format, to be returned by the client printer driver. The content is treated as payload in this protocol.

Result (4 bytes): An HRESULT describing the result of the call.

# 2.2.4 Printer Driver Interface

The Printer Driver Interface is identified by the default interface ID 0x00000000. The default interface does not require <u>Query Interface Request</u> (QI\_REQ) or <u>Query Interface Response</u> (QI\_RSP) messages to initialize the interface. The Printer Driver Interface negotiates parameters for rendering a print job on the client. This interface consists of three message types: initialization, capabilities, and user interface.

Certain fields in this interface are payload between the client printer driver and the printing subsystem. The content and the meaning of these fields depend on internal structures for these two systems, and are not interpreted in any way by the Printer Driver Interface. Special consideration has to be taken regarding the implementation on both sides when they are based on different

36 / 92

[MS-RDPEXPS] - v20140502

Remote Desktop Protocol: XML Paper Specification (XPS) Print Virtual Channel Extension

Copyright © 2014 Microsoft Corporation.


Release: Thursday, May 15, 2014

operating systems. The implementation has to translate these operating system-specific differences between the client printer driver and the printing subsystem.

## 2.2.4.1 Initialization Messages

## 2.2.4.1.1 Server Initialize Printer Request (INIT\_PRINTER\_REQ)

The INIT\_PRINTER\_REQ message MUST be the first message, sent from the server to the client, in the <u>Printer Driver Interface</u>. This message establishes a link between a particular client-side printer and the dynamic virtual channel connection. After this link is established, any messages coming on the same channel implicitly refer to the same client printer driver.

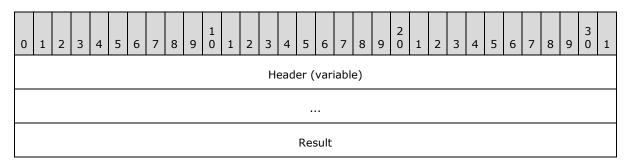


**Header (variable):** The common message header (as specified in section 2.2.1). The **InterfaceId** field MUST be set to 0x00000000. The **FunctionId** field MUST be set to INIT\_PRINTER\_REQ (0x00000100).

**ClientPrinterId (4 bytes):** A 32-bit unsigned integer. This ID is exchanged by the Remote Desktop Protocol: File System Virtual Channel Extension, as specified in <a href="MS-RDPEFS">[MS-RDPEFS]</a>. The **ClientPrinterId** value MUST be the same as the **DeviceId** field in the DEVICE\_ANNOUNCE packet (as specified in <a href="MS-RDPEFS">[MS-RDPEFS]</a> section 2.2.1.3).

#### 2.2.4.1.2 Client Initialize Printer Response (INIT\_PRINTER\_RSP)

The INIT\_PRINTER\_RSP message is a reply to an <u>INIT\_PRINTER\_REQ</u> (Server Initialize Printer Request).



**Header (variable):** The common message header (as specified in section 2.2.1). The **InterfaceId** field and the **MessageId** field in this message header MUST contain the same values as the **InterfaceId** and **MessageId** fields in the corresponding INIT\_PRINTER\_REQ request message.

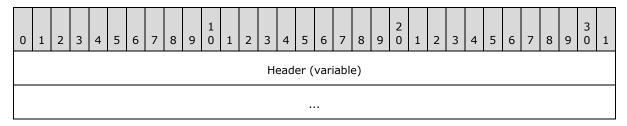
**Result (4 bytes):** An HRESULT that describes the result of the call.

## 2.2.4.2 Capability Negotiation Messages

This set of messages is used to negotiate printer and document capabilities.

## 2.2.4.2.1 Server Get All Dev Caps Request (GET\_ALL\_DEV\_CAPS\_REQ)

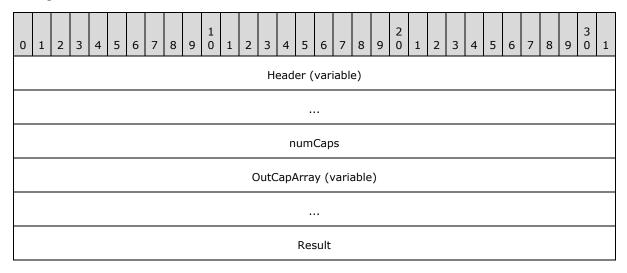
The GET\_ALL\_DEV\_CAPS\_REQ request is sent from the server to the client to retrieve all printer capabilities from the client.



**Header (variable):** The common message header (as specified in section <u>2.2.1</u>). The **FunctionId** field MUST be set to GET\_ALL\_DEV\_CAPS\_REQ (0x00000101). This message contains no payload.

## 2.2.4.2.2 Client Get All Dev Caps Response (GET\_ALL\_DEV\_CAPS\_RSP)

The GET\_ALL\_DEV\_CAPS\_RSP message is a response to the paired GET\_ALL\_DEV\_CAPS\_REQ message.



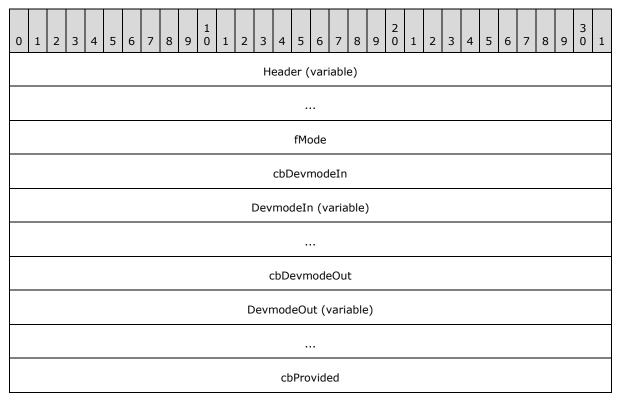
**Header (variable):** The common message header (as specified in section 2.2.1). The **InterfaceId** field and the **MessageId** field in this message header MUST contain the same values as the **InterfaceId** and **MessageId** fields in the corresponding GET\_ALL\_DEV\_CAPS\_REQ request message.

**numCaps (4 bytes):** A 32-bit unsigned integer. This field MUST contain the number of <a href="ISDEVICE CAPABILITIES">ISDEVICE CAPABILITIES</a> structures in the **OutCapArray** field.

**OutCapArray (variable):** An array of TSDEVICE\_CAPABILITIES structures, each containing capabilities for a particular device. The content is generated by the client printer driver and is treated as payload in the <a href="Printer Driver Interface">Printer Driver Interface</a>.

#### 2.2.4.2.3 Server Convert Devmode Request (CONVERT\_DEVMODE\_REQ)

When the server operating system installs the virtual printer driver, it calls into it to convert an internal DEVMODE structure into a printer-specific DEVMODE structure. This message redirects this call to be processed by the client-side printer driver.



**Header (variable):** The common message header (as specified in section <u>2.2.1</u>). The **InterfaceId** field MUST be set to 0x00000000. The **FunctionId** field MUST be set to CONVERT DEVMODE REQ (0x00000102).

**fMode (4 bytes):** A 32-bit unsigned integer. The content is generated by the printing subsystem and is treated as payload in this protocol.

**cbDevmodeIn (4 bytes):** A 32-bit unsigned integer. The number of bytes in the **DevmodeIn** field.

**DevmodeIn (variable):** An array of 8-bit unsigned integers. The content is generated by the printing subsystem and is treated as payload in this protocol.

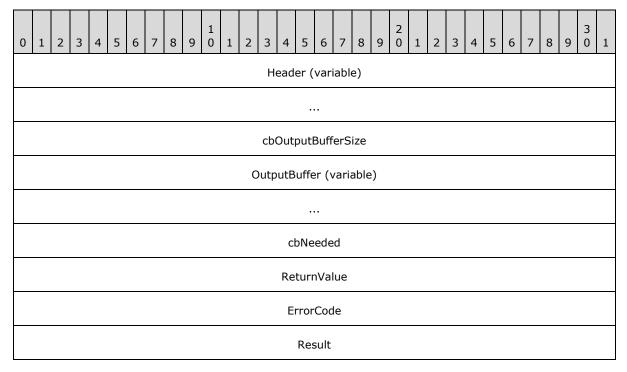
**cbDevmodeOut (4 bytes):** A 32-bit unsigned integer. The number of bytes in the **DevmodeOut** field.

**DevmodeOut (variable):** An array of 8-bit unsigned integers. The content is generated by the client printer driver and is treated as payload in the <a href="Printer Driver Interface">Printer Driver Interface</a>.

**cbProvided (4 bytes):** A 32-bit unsigned integer. The maximum number of bytes in the **OutputBufferSize** field of the <u>CONVERT\_DEVMODE\_RSP</u> response that corresponds to this request.

#### 2.2.4.2.4 Client Convert Devmode Response (CONVERT\_DEVMODE\_RSP)

The CONVERT\_DEVMODE\_RSP response is a reply to a <u>CONVERT\_DEVMODE\_REQ</u> request message. The client-side printer driver converts the DEVMODE supplied in the request to the requested format. The resultant DEVMODE BLOB is returned by this message.



**Header (variable):** The common message header (as specified in section 2.2.1). The **InterfaceId** field and the **MessageId** field in this message header MUST contain the same values as the **InterfaceId** and **MessageId** fields in the corresponding CONVERT\_DEVMODE\_REQ request message.

**cbOutputBufferSize (4 bytes):** A 32-bit unsigned integer. This field MUST contain the number of bytes in the following **OutputBuffer** field. This value MUST NOT be larger than the value contained in the **cbProvided** field of the corresponding CONVERT\_DEVMODE\_REQ request message.

**OutputBuffer (variable):** An array of 8-bit unsigned integers. The content is generated by the client printer driver and is treated as payload in this protocol.

cbNeeded (4 bytes): This value MUST be greater than or equal to the value of the cbOutputBufferSize field. If the value of cbOutputBufferSize is less than the value contained in the cbProvided field in the CONVERT\_DEVMODE\_REQ request, the value of cbNeeded indicates the real size of the requested data.

**ReturnValue (4 bytes):** A 32-bit unsigned integer. This value is used to determine the failure or success of the request. **ReturnValue** MUST contain one of the following values.

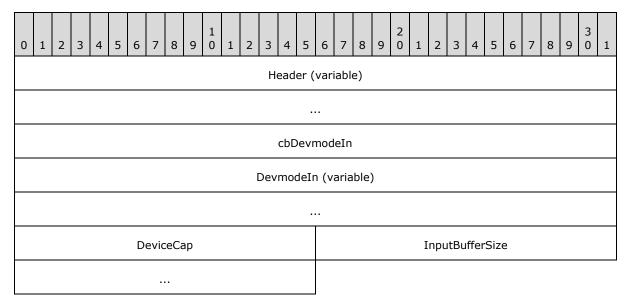
Value	Meaning
FALSE 0x00000000	The request failed. The following <b>ErrorCode</b> field contains a valid WIN32 error code.
TRUE 0x00000001	The request succeeded. The following <b>ErrorCode</b> field is equal to ERROR_SUCCESS (0x00000000).

**ErrorCode (4 bytes):** A WIN32 error code for the request.

Result (4 bytes): An HRESULT that describes the result of the call.

## 2.2.4.2.5 Server Get Device Capability Request (GET\_DEVICE\_CAP\_REQ)

This message is sent by the server side to query a particular printer capability from the client-side printer driver.



**Header (variable):** The common message header (as specified in section 2.2.1). The **InterfaceId** field MUST be set to 0x00000000. The **FunctionId** field MUST be set to GET\_DEVICE\_CAP\_REQ (0x00000104).

**cbDevmodeIn (4 bytes):** A 32-bit unsigned integer. This field MUST contain the size, in bytes, of the following **DevmodeIn** field.

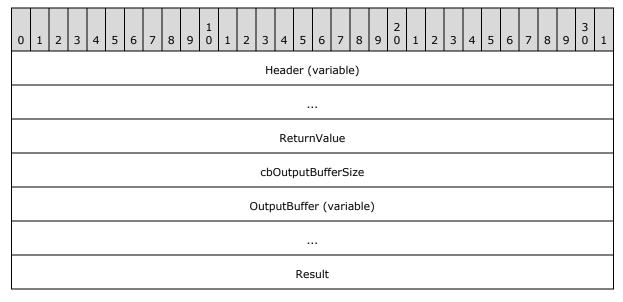
**DevmodeIn (variable):** An array of 8-bit unsigned integers. The content is generated by the printing subsystem and is treated as payload in the <a href="Printer Driver Interface">Printer Driver Interface</a>.

**DeviceCap (2 bytes):** A 16-bit unsigned integer. The content is generated by the printing subsystem and is treated as payload in the Printer Driver Interface.

**InputBufferSize (4 bytes):** A 32-bit unsigned integer. MUST contain the maximum size in bytes of the **OutputBuffer** field in the corresponding <u>GET\_DEVICE\_CAP\_RSP</u> response to this request message.

## 2.2.4.2.6 Client Get Device Capability Response (GET\_DEVICE\_CAP\_RSP)

This message is sent in response to the device capability request. The message contains the value for the given device capability obtained from the client-side printer driver.



**Header (variable):** The common message header (as specified in section 2.2.1). The **InterfaceId** field and the **MessageId** field in this message header MUST contain the same values as the **InterfaceId** and **MessageId** fields in the corresponding GET DEVICE CAP REQ request message.

ReturnValue (4 bytes): A WIN32 error code for this request.

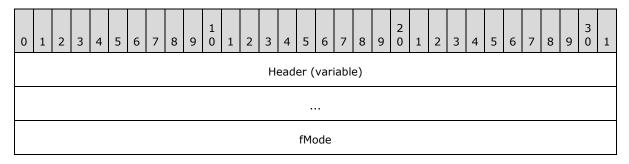
**cbOutputBufferSize (4 bytes):** A 32-bit unsigned integer. This field MUST contain the number of bytes in the following **OutputBuffer** field.

**OutputBuffer (variable):** An array of 8-bit unsigned integers. The content is generated by the client printer driver and is treated as payload in the <a href="Printer Driver Interface">Printer Driver Interface</a>.

Result (4 bytes): An HRESULT that describes the result of the call.

## 2.2.4.2.7 Server Document Properties Request (DOC\_PROPERTIES\_REQ)

When an application on a server invokes the document properties dialog box on the server side, a call to the printer driver results. A call for this scenario is redirected by this message.



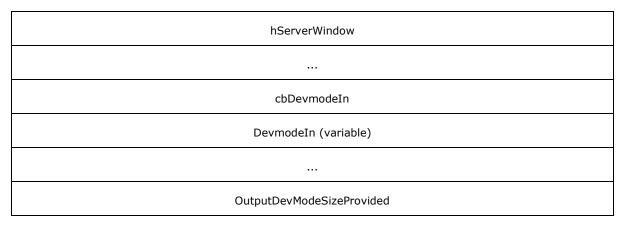
42 / 92

[MS-RDPEXPS] - v20140502

Remote Desktop Protocol: XML Paper Specification (XPS) Print Virtual Channel Extension

Copyright © 2014 Microsoft Corporation.

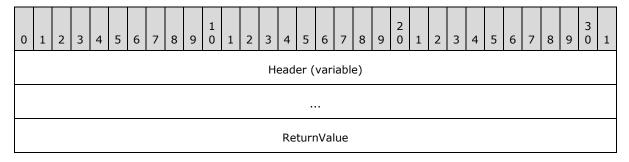
Release: Thursday, May 15, 2014



- **Header (variable):** The common message header (as specified in section 2.2.1). The **InterfaceId** field MUST be set to 0x00000000. The **FunctionId** field MUST be set to DOC\_PROPERTIES\_REQ (0x00000105).
- **fMode (4 bytes):** A 32-bit unsigned integer. This field MUST identify the mode in which the server obtains document properties from the client printer driver; the server retrieves document properties for the specified mode only. The content of this field is generated by the printing subsystem and is treated as a payload in the Printer Driver Interface.
- **hServerWindow (8 bytes):** A 64-bit unsigned integer. On the server side, when a call is made to a printer driver to show a document properties user interface (UI), it also specifies a **WindowHandle** to be used for parenting any UI that is displayed by the printer driver. The **WindowHandle** is passed in this field.
- **cbDevmodeIn (4 bytes):** A 32-bit unsigned integer. The field MUST contain the number of bytes in the **DevmodeIn** field.
- **DevmodeIn (variable):** An array of 8-bit unsigned integers. The content is generated by the printing subsystem and is treated as payload in the <a href="Printer Driver Interface">Printer Driver Interface</a>.
- OutputDevModeSizeProvided (4 bytes): A 32-bit unsigned integer. This field MUST contain the maximum number of bytes in the DevmodeOut field of the corresponding <a href="DOC PROPERTIES RSP">DOC PROPERTIES RSP</a> response message to this request.

#### 2.2.4.2.8 Client Document Properties Response (DOC\_PROPERTIES\_RSP)

This message is sent in response to the <u>DOC\_PROPERTIES\_REQ</u> (Server Document Properties Request). It contains the DEVMODE BLOB that was supplied by the client printer driver.



ErrorCode
cbOutDevModeSize
OutDevMode (variable)
Result

**Header (variable):** The common message header (as specified in section 2.2.1). The **InterfaceId** field and the **MessageId** field in this message header MUST contain the same values as the **InterfaceId** and **MessageId** fields in the corresponding DOC\_PROPERTIES\_REQ request message.

**ReturnValue (4 bytes):** A 32-bit signed integer. If the **fMode** field of the DOC\_PROPERTIES\_REQ message was set to 0, this field MUST use one and only one of the following values.

Value	Meaning
0x00000000	The data that the client printer driver has to return is not greater than the value of the <code>OutputDevModeSizeProvided</code> field of the corresponding <code>DOC_PROPERTIES_REQ</code> request message. In this case, the <code>OutDevMode</code> field contains the aforementioned data, and the <code>cbOutDevModeSize</code> field contains the data size.
0x0000001 — 0x7fffffff	The size of the data that the client printer driver has to return in the <b>OutDevMode</b> field if its size is greater than the value of the <b>OutputDevModeSizeProvided</b> field of the corresponding DOC_PROPERTIES_REQ request message. In this case, the <b>OutDevMode</b> field MUST be empty and the <b>cbOutDevModeSize</b> field MUST be zero.
0x80000000 — 0xffffffff	Any negative value for <b>ReturnValue</b> indicates that the contents of the <b>OutDevMode</b> field cannot be provided because of an error. An error-specific code is provided in the <b>ErrorCode</b> field.

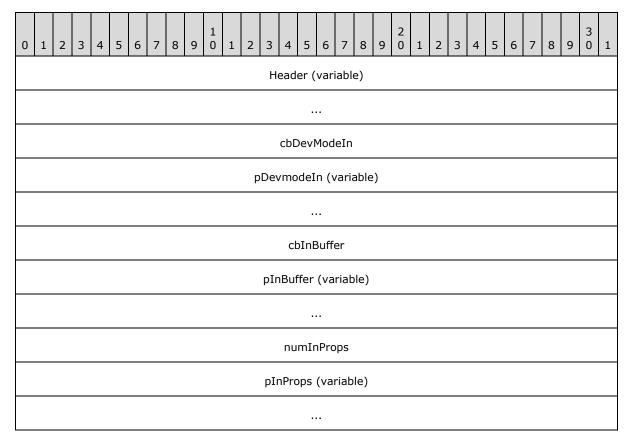
If the **fMode** field of the DOC\_PROPERTIES\_REQ message was not set to 0, this field MUST use one and only one of the following values.

Value	Meaning
0x00000000	The call was canceled by the user. The content in <b>OutDevMode</b> MUST be ignored. Identical in meaning to values in the range 0x00000002 to 0x7fffffff.
0x0000001	The call was successful and <b>OutDevMode</b> contains the data as it is returned by the client printer driver.
0x00000002 — 0x7fffffff	The call was canceled by the user. The content in <b>OutDevMode</b> MUST be ignored. Identical in meaning to 0x000000000.
0x80000000 — 0xfffffff	The contents of the <b>OutDevMode</b> field cannot be provided because of an error.

- **ErrorCode (4 bytes):** A WIN32 error code returned from the client printer. If the **ReturnValue** is not set to 0xffffffff, this value of field MUST be ignored.
- **cbOutDevModeSize (4 bytes):** A 32-bit unsigned integer. This field MUST contain the number of bytes in the **OutDevMode** field.
- **OutDevMode (variable):** An array of 8-bit unsigned integers. The content is generated by the client printer driver and is treated as payload in the <u>Printer Driver Interface</u>.
- **Result (4 bytes):** An HRESULT that describes the result of the call.

# 2.2.4.2.9 Server Get Device Adjustment Request (MXDC\_GETPDEV\_ADJUSTMENT\_REQ)

This server-to-client request is sent to retrieve device adjustment information.

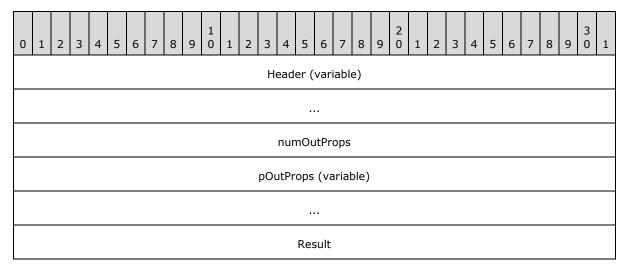


- **Header (variable):** The common message header (as specified in section 2.2.1). The **InterfaceId** field MUST be set to 0x00000000. The **FunctionId** field MUST be set to MXDC\_GETPDEV\_ADJUSTMENT\_REQ (0x0000010C).
- **cbDevModeIn (4 bytes):** A 32-bit unsigned integer. This field MUST contain the number of bytes in the **pDevmodeIn** field.
- **pDevmodeIn (variable):** A DEVMODE structure sent as an array of bytes. The content is generated by the printing subsystem and is treated as payload in the Printer Driver Interface.

- **cbInBuffer (4 bytes):** A 32-bit unsigned integer. This field MUST contain the number of bytes in the **pInBuffer** field.
- **pInBuffer (variable):** An array of bytes. Opaque payload passed by the Printer Driver Interface from the printing subsystem to the client printer driver.
- **numInProps (4 bytes):** A 32-bit unsigned integer. This field MUST contain the number of items in the **pInProps** field.
- **pInProps (variable):** An array of <u>TSPRINTER PROPERTY</u> elements. The content is generated by the printing subsystem and is treated as payload in the Printer Driver Interface.

# 2.2.4.2.10 Client Get Device Adjustment Reply (MXDC\_GETPDEV\_ADJUSTMENT\_RSP)

A reply from client to server to the <u>MXDC\_GETPDEV\_ADJUSTMENT\_REQ</u> (Server Get Device Adjustment Request) message.



- **Header (variable):** The common message header (as specified in section 2.2.1). The **InterfaceId** field and the **MessageId** field in this message header MUST contain the same values as the **InterfaceId** and **MessageId** fields in the corresponding MXDC\_GETPDEV\_ADJUSTMENT\_REQ request message.
- **numOutProps (4 bytes):** A 32-bit unsigned integer. This field MUST contain the number of items in the **pOutProps** field.
- **pOutProps (variable):** An array of <u>TSPRINTER PROPERTY</u> elements. This field is treated as payload in the <u>Printer Driver Interface</u>.
- Result (4 bytes): An HRESULT that describes the result of the call.

## 2.2.4.3 User Interface Messages

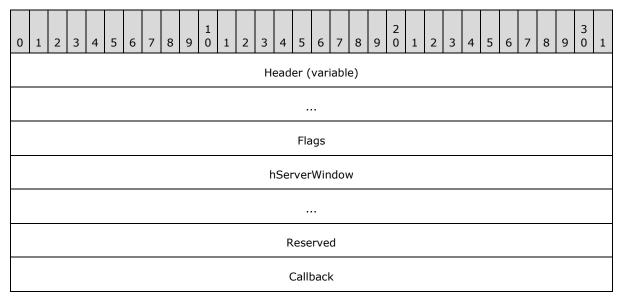
The following messages describe a set of request and reply exchanges that MAY be sent by either a client or a server. The primary purpose of these messages is to display a user interface (UI) on the client side and to provide the ability to cancel the UI from the server.

There are two sets of UI messages: printer properties messages and document properties messages. Both sets are similar in functionality but differ in the payload of properties that they establish.

#### 2.2.4.3.1 Printer Properties UI

# 2.2.4.3.1.1 Server Async Printer Properties Request (ASYNC\_PRINTER\_PROPS\_REQ)

This request is sent from the server to the client, and causes the client to display a printer properties user interface.



**Header (variable):** The common message header (as specified in section <u>2.2.1</u>). The **InterfaceId** field MUST be set to 0x00000000. The **FunctionId** field MUST be set to ASYNC\_PRINTER\_PROPS\_REQ (0x00000107).

**Flags (4 bytes):** A 32-bit unsigned integer. The value of this field is used to determine the privilege level used to query for printer properties. **Flags** MUST be one of the following values.

Value	Meaning
XPSREDIR_PRINTER_PROPERTIES_Flags_WITH_PERMISSION 0x000000000	If this value is set, the printer properties are queried with administrative privilege.
XPSREDIR_PRINTER_PROPERTIES_Flags_NO_PERMISSION 0x00000001	If this value is set, the printer properties are queried with user privilege.

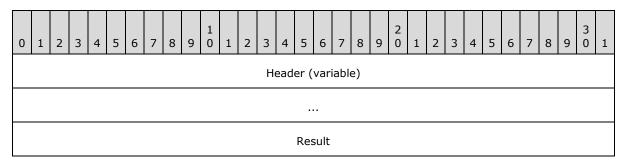
hServerWindow (8 bytes): A 64-bit unsigned integer. When an operating system calls into the server virtual printer driver to display the printer properties UI, it also supplies a WindowHandle to use as a parent for the UI displayed. The WindowHandle is passed to the client printer driver in this field.

Reserved (4 bytes): A 32-bit unsigned integer. This field MUST be set to 0x00000001.

**Callback (4 bytes):** A 32-bit unsigned integer. This value represents a unique **InterfaceId** (as described in section 3.1.1) that MUST be used in the **InterfaceId** field of a <a href="PRINTER PROPS CALLBACK REQ">PRINTER PROPS CALLBACK REQ</a> request message.

# 2.2.4.3.1.2 Client Async Printer Properties Response (ASYNC\_PRINTER\_PROPS\_RSP)

The client sends this message in response to the <u>ASYNC\_PRINTER\_PROPS\_REQ</u> (Server Async Printer Properties Request).

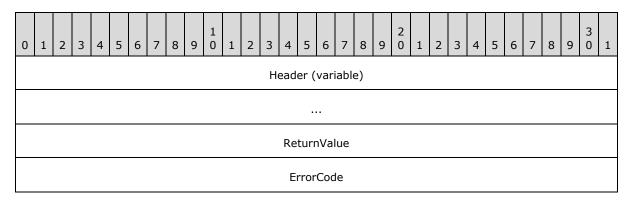


**Header (variable):** The common message header (as specified in section 2.2.1). The **InterfaceId** field and the **MessageId** field in this message header MUST contain the same values as the **InterfaceId** and **MessageId** fields in the corresponding ASYNC\_PRINTER\_PROPS\_REQ request message.

Result (4 bytes): An HRESULT that describes the result of the call.

## 2.2.4.3.1.3 Client Printer Properties Callback Request (PRINTER\_PROPS\_CALLBACK\_REQ)

A server requests that a printer properties UI be displayed by sending an <a href="ASYNC PRINTER PROPS REQ">ASYNC PRINTER PROPS REQ</a> message. The client responds to the message immediately, but the actual client UI is displayed asynchronously. After the UI is dismissed by the user, this message is sent from the client to the server along with the result of the operation.



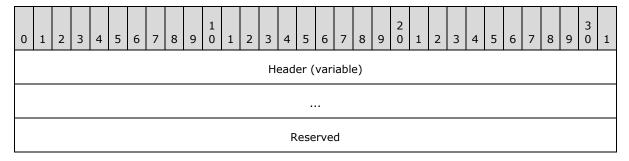
**Header (variable):** The common message header (as specified in section 2.2.1). The **InterfaceId** MUST match the value in the **Callback** field in the ASYNC\_PRINTER\_PROPS\_REQ request message sent previously. The **FunctionId** field MUST be set to PRINTER\_PROPS\_CALLBACK\_REQ (0x00000100).

**ReturnValue (4 bytes):** A 32-bit unsigned integer. The return value from the client printer driver at the end of the request.

ErrorCode (4 bytes): A WIN32 error code for the call.

# 2.2.4.3.1.4 Server Printer Properties Callback Response (PRINTER\_PROPS\_CALLBACK\_RSP)

An acknowledgment of the <u>PRINTER PROPS CALLBACK REQ</u> (Client Printer Properties Callback Request) from server to client.

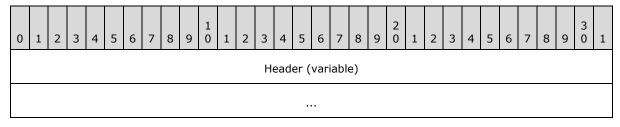


**Header (variable):** The common message header (as specified in section 2.2.1). The **InterfaceId** MUST match the value previously sent in the **Callback** field in the <u>ASYNC PRINTER PROPS REQ</u> request message. The **InterfaceId** and **MessageId** fields in this message header MUST contain the same values as the **InterfaceId** and **MessageId** fields in the corresponding PRINTER PROPS CALLBACK REQ request message.

**Reserved (4 bytes):** A 32-bit unsigned integer. This field MUST be set to 0x00000000.

# 2.2.4.3.1.5 Server Cancel Async Printer Properties Request (CANCEL\_ASYNC\_PRINTER\_PROPS\_REQ)

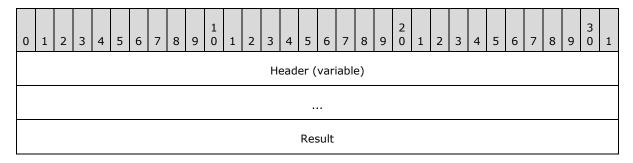
This request is sent from the server to the client to cancel the display of a printer properties UI.



**Header (variable):** The common message header (as specified in section 2.2.1). The **InterfaceId** field MUST be set to 0x00000000. The **FunctionId** field MUST be set to CANCEL ASYNC PRINTER PROPS REQ (0x0000010A). This message contains no payload.

# 2.2.4.3.1.6 Client Cancel Async Printer Properties Response (CANCEL\_ASYNC\_PRINTER\_PROPS\_RSP)

A reply to the <u>CANCEL ASYNC PRINTER PROPS REQ</u> (Server Cancel Async Printer Properties Request) message.




**Header (variable):** The common message header (as specified in section 2.2.1). The **InterfaceId** field and the **MessageId** field in this message header MUST contain the same values as the **InterfaceId** and **MessageId** fields in the corresponding CANCEL\_ASYNC\_PRINTER\_PROPS\_REQ request message.

**Result (4 bytes):** An HRESULT that describes the result of the call.

## 2.2.4.3.2 Document Properties UI

# 2.2.4.3.2.1 Server Async Document Properties Request (ASYNC\_DOC\_PROPS\_REQ)

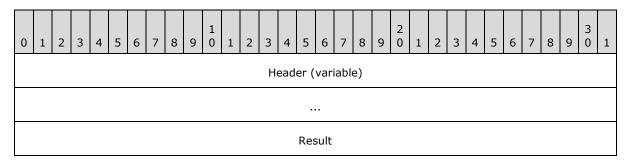
This request is sent from server to client and is used to start the display of a document properties UI on the client.



- **Header (variable):** The common message header (as specified in section 2.2.1). The **InterfaceId** field MUST be set to 0x00000000. The **FunctionId** field MUST be set to ASYNC\_DOC\_PROPS\_REQ (0x00000106).
- **fMode (4 bytes):** A 32-bit unsigned integer. The content is generated by the printing subsystem and is treated as payload in the <a href="Printer Driver Interface">Printer Driver Interface</a>.
- hServerWindow (8 bytes): A 64-bit unsigned integer. When an operating system calls into a server virtual printer driver to display the document properties UI, it also supplies a WindowHandle to use as a parent for the UI displayed. The WindowHandle is passed to the client printer driver in this field.
- **cbDevmodeIn (4 bytes):** A 32-bit unsigned integer. This field MUST contain the number of bytes in the following **DevmodeIn** field.
- **DevmodeIn (variable):** An array of 8-bit unsigned integers. The content is generated by the printing subsystem and is treated as payload in the Printer Driver Interface.
- **OutputDevModeSize (4 bytes):** A 32-bit unsigned integer. This field MUST contain the maximum size in bytes of the **Devmode** field of the <u>DOC\_PROPS\_CALLBACK\_REQ</u> request message.
- Reserved (4 bytes): A 32-bit unsigned integer. This field MUST be set to 0x00000001.
- **Callback (4 bytes):** A 32-bit unsigned integer. This value represents a unique interface ID to be used by a DOC\_PROPS\_CALLBACK\_REQ request message.

## 2.2.4.3.2.2 Client Async Document Properties Response (ASYNC\_DOC\_PROPS\_RSP)

This response is an acknowledgment of an <u>ASYNC DOC PROPS REQ</u> (Async Document Properties Request) from client to server.



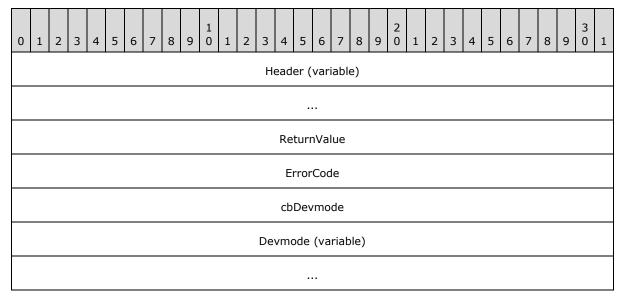
**Header (variable):** The common message header (as specified in section 2.2.1). The **InterfaceId** field and the **MessageId** field in this message header MUST contain the same values as the **InterfaceId** and **MessageId** fields in the corresponding ASYNC\_DOC\_PROPS\_REQ request message.

Result (4 bytes): An HRESULT that describes the result of the call.

# 2.2.4.3.2.3 Client Document Properties Callback Request (DOC\_PROPS\_CALLBACK\_REQ)

This request is sent from client to server. The server requests the document properties UI be displayed by sending an <u>ASYNC DOC PROPS REQ</u> request message. The client responds to the

message immediately, but the actual client UI is displayed asynchronously. After the UI is dismissed by the user, this message is sent from the client to the server along with the result of the operation.



**Header (variable):** The common message header (as specified in section 2.2.1). The **InterfaceId** field MUST match the value sent previously in the **Callback** field of the ASYNC\_DOC\_PROPS\_REQ request message. The **FunctionId** field MUST be set to DOC\_PROPS\_CALLBACK\_REQ (0x00000100).

**ReturnValue (4 bytes):** A 32-bit unsigned integer. This value is returned by the client printer driver.

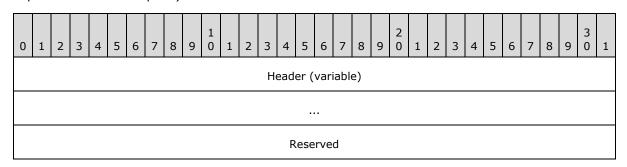
**ErrorCode (4 bytes):** A WIN32 error code for the call.

**cbDevmode (4 bytes):** A 32-bit unsigned integer. This field MUST contain the number of bytes in the **Devmode** field.

**Devmode (variable):** An array of 8-bit unsigned integers. The content is generated by the client printer driver and is treated as payload in the <a href="Printer Driver Interface">Printer Driver Interface</a>.

# 2.2.4.3.2.4 Server Document Properties Callback Response (DOC\_PROPS\_CALLBACK\_RSP)

This packet is sent as an acknowledgment of a <u>DOC\_PROPS\_CALLBACK\_REQ</u> (Client Document Properties Callback Request) from the server to the client.

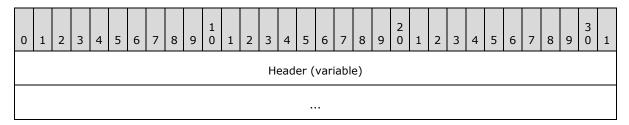


Header (variable): The common message header (as specified in section 2.2.1). The InterfaceId in this case MUST match the Callback field in ASYNC DOC PROPS REQ. The InterfaceId field and the MessageId field in this message header MUST contain the same values as the InterfaceId and MessageId fields in the corresponding DOC\_PROPS\_CALLBACK\_REQ request message.

**Reserved (4 bytes):** A 32-bit unsigned integer. This field MUST be set to 0x00000000.

# 2.2.4.3.2.5 Server Cancel Async Document Properties Request (CANCEL\_ASYNC\_DOC\_PROPS\_REQ)

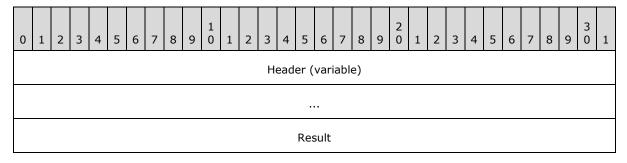
This request is sent from server to client to cancel the display of a document properties UI.



**Header (variable):** The common message header (as specified in section 2.2.1). The **InterfaceId** field MUST be set to 0x00000000. The **FunctionId** field MUST be set to CANCEL ASYNC DOC PROPS REQ (0x00000109). This message contains no payload.

# 2.2.4.3.2.6 Client Cancel Async Document Properties Response (CANCEL\_ASYNC\_DOC\_PROPS\_RSP)

This packet is sent as a reply to a <u>CANCEL ASYNC DOC PROPS REQ</u> (Server Cancel Async Document Properties Request) from client to server.



**Header (variable):** The common message header (as specified in section 2.2.1). The **InterfaceId** field and the **MessageId** field in this message header MUST contain the same values as the **InterfaceId** and **MessageId** fields in the corresponding CANCEL\_ASYNC\_DOC\_PROPS\_REQ request message.

Result (4 bytes): An HRESULT that describes the result of the call.

# 2.2.4.3.2.7 Server Move Document Properties Window Request (MOVE\_DOC\_PROPERTIES\_REQ)

This request is sent from server to client to reposition the document properties UI window at a specific location.

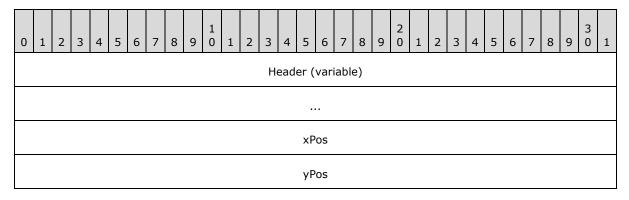
53 / 92

[MS-RDPEXPS] - v20140502

Remote Desktop Protocol: XML Paper Specification (XPS) Print Virtual Channel Extension

Copyright © 2014 Microsoft Corporation.

Release: Thursday, May 15, 2014



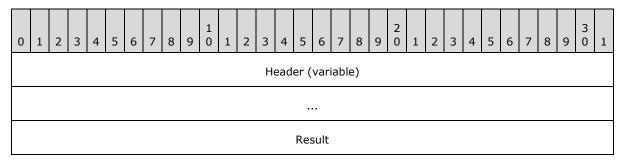
**Header (variable):** The common message header (as specified in section 2.2.1). The **InterfaceId** field MUST be set to 0x00000000. The **FunctionId** field MUST be set to MOVE\_DOC\_PROPERTIES\_REQ (0x0000010B).

**xPos (4 bytes):** A 32-bit unsigned integer. This field MUST contain the X axis coordinate of the window's target location.

**yPos (4 bytes):** A 32-bit unsigned integer. This field MUST contain the Y axis coordinate of the window's target location.

# 2.2.4.3.2.8 Client Move Document Properties Window Reply (MOVE\_DOC\_PROPERTIES\_RSP)

This packet is sent as a reply to a <u>MOVE\_DOC\_PROPERTIES\_REQ</u> (Server Move Document Properties Window Request) from the client to the server.

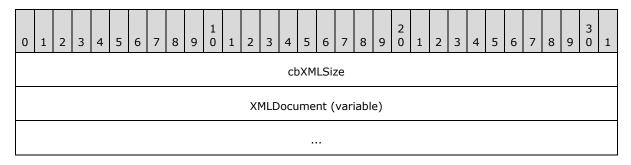


**Header (variable):** The common message header (as specified in section 2.2.1). The **InterfaceId** field and the **MessageId** field in this message header MUST contain the same values as the **InterfaceId** and **MessageId** fields in the corresponding MOVE\_DOC\_PROPERTIES\_REQ request message.

Result (4 bytes): An HRESULT that describes the result of the call.

#### 2.2.5 XML Document (XML\_DOCUMENT)

This sub-packet represents an XML document that is being sent inside another packet (for more information, see [MSFT-XMLPAPER]). The XML document is a single character string. The exact size of the document is specified by the **cbXMLSize** field; a protocol parser MUST use the value in the **cbXMLSize** field for the string length and MUST NOT use null-termination of the XMLDocument string to determine the size.

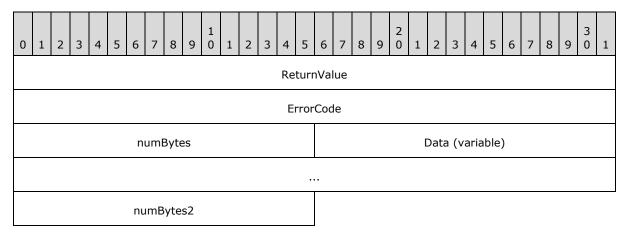


**cbXMLSize (4 bytes):** A 32-bit unsigned integer. This field MUST contain the number of bytes in the following **XMLDocument** field.

**XMLDocument (variable):** An array of 8-bit unsigned integers. This field contains the serialized XML document. The contents are treated as opaque by this protocol.

## 2.2.6 Device Capabilities (TSDEVICE\_CAPABILITIES)

This structure is embedded inside other packets. It describes the resulting output when certain device capabilities are queried.



**ReturnValue (4 bytes):** A 32-bit unsigned integer. This field MUST contain a return code from the call to the printer driver that queries the device capability.

**ErrorCode (4 bytes):** A WIN32 error code for the call.

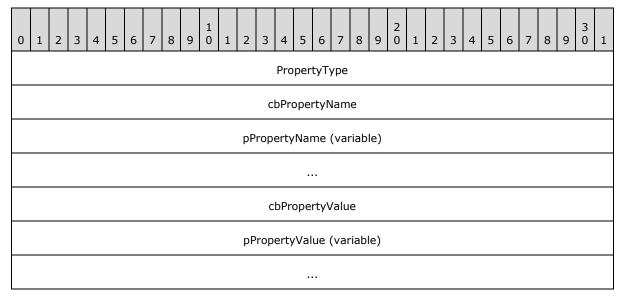
**numBytes (2 bytes):** A 16-bit unsigned integer. This field MUST contain the number of bytes in the **Data** field.

**Data (variable):** An array of 8-bit unsigned integers. This field MUST contain the data returned from the local printer driver call. This data is provided by the printer driver and is not in any way processed or examined by the Remote Desktop Protocol: XPS Print Virtual Channel Extension.

numBytes2 (2 bytes): A 16-bit unsigned integer. This field MUST contain the same value as the numBytes field.

## 2.2.7 Printer Property (TSPRINTER\_PROPERTY)

This structure is embedded inside other packets. It describes the resulting output when certain printer capabilities are queried.



**PropertyType (4 bytes):** A 32-bit integer that MUST have one of the following values that indicate the content of the **cbPropertyValue** and **pPropertyValue** fields.

Value	Meaning
0x00000002	<b>pPropertyValue</b> contains a 32-bit integer; <b>cbPropertyValue</b> is equal to 4.
0x00000003	pPropertyValue contains a 64-bit integer; cbPropertyValue is equal to 8.
0x00000004	pPropertyValue contains an 8-bit integer; cbPropertyValue is equal to 1.
0x0000000A	<b>pPropertyValue</b> contains a variable size buffer; the size of the buffer is contained in the <b>cbPropertyValue</b> field.

**cbPropertyName (4 bytes):** The number of bytes in **pPropertyName**.

**pPropertyName (variable):** An array of Unicode characters identifying the name of the property. This field MUST NOT be null-terminated. The size of the **pPropertyName** field is specified in bytes by the **cbPropertyName** field. This field is treated as payload in the <u>Printer Driver Interface</u>.

**cbPropertyValue (4 bytes):** A 32-bit unsigned integer. This field contains the number of bytes in the **pPropertyValue** field.

**pPropertyValue (variable):** The value of the property. This field is treated as payload in the Remote Desktop Protocol: XPS Print Virtual Channel Extension.

### 3 Protocol Details

#### 3.1 Common Details

#### 3.1.1 Abstract Data Model

This section describes a conceptual model of possible data organization that an implementation maintains to participate in this protocol. The described organization is provided to facilitate the explanation of how the protocol behaves. This document does not mandate that implementations adhere to this model as long as their external behavior is consistent with that described in this document.

ClientPrinterId: For each client printer driver that is to be redirected, the client generates a unique printer ID. The client sends this ID to the server in the **DeviceId** field of the Device Announce packet, as specified in [MS-RDPEFS]. The server maintains a list of redirected printer IDs. It uses these IDs to refer to the client-side printer. In the context of this document, ClientPrinterId is the same as the **DeviceId** specified in [MS-RDPEFS] (section 3.1.1); this means direct mapping of the two IDs, with an expectation that the **DeviceId** is valid within the lifetime of the channel for this protocol. Before the client recycles the **DeviceId**, it has to deactivate the protocol channel for the corresponding printer. This will avoid any collisions with recycled IDs.

InterfaceId: An InterfaceId is a unique ID that identifies groups of messages. The FunctionId in the SHARED MSG HEADER request has meaning only in the context of a given InterfaceId. This means that the FunctionIds used in packets with different InterfaceIds are not guaranteed to have the same meaning. The default InterfaceId is 0x00000000. The group of messages identified by this ID is explicitly known on both sides, until an Interface Release message is sent. After an Interface Release message has been sent, that ID MAY be reused for another interface. New InterfaceIds MAY be retrieved in the following two ways:

- As a reply to an Interface Query request.
- As a field in a request or reply packet.

In either case, the ID is valid until a release request is issued or the channel is closed.

**MessageId:** A **MessageId** identifies request-reply pairs. This ID MUST be unique within the same **InterfaceId**. This means that if two request messages have different **InterfaceIds** but identical **MessageIds**, they MUST be interpreted as two different requests. A **MessageId** MAY be reused after the reply message with that ID is received.

**FunctionId:** The **FunctionId** identifies the type of request being made. It has meaning only within the context of the **InterfaceId**. It MUST be present only in request type messages. There MUST NOT be duplicate **FunctionIds** within the same interface.

**WindowHandle:** This 64-bit ID has meaning only when the [MS-RDPERP] protocol is active; otherwise, the value MUST be ignored. The lower 32 bits of this ID are equal to the **WindowId** field in the New or Existing Window message as described in [MS-RDPERP] section 2.2.1.3.1.2.1. The client maintains the window handle until Delete Window order is received ([MS-RDPERP] section 2.2.1.3.1.2.4). The high 32 bits are always ignored.

#### **3.1.2 Timers**

A timer is started for every request. The timer expires in 60 seconds. If by that time the reply does not arrive, the client or server fails the request with the error STATUS\_TRANSACTION\_TIMED\_OUT and disconnects the virtual channel over which the request was issued.<1>

#### 3.1.3 Initialization

None.

### 3.1.4 Higher-Layer Triggered Events

No higher-layer triggered events are used.

### 3.1.5 Processing Events and Sequencing Rules

#### 3.1.5.1 Processing a Shared Message Header

When processing the <u>SHARED MSG HEADER</u>, the following rules apply to both the client and server side:

- 1. An **InterfaceId** MUST be considered valid if the following conditions are true:
  - The **InterfaceId** has been issued through an <u>Interface Query</u> message or some other packet that contains the **InterfaceId**, or it is the default value 0x00000000.
  - The **InterfaceId** has not been released through an Interface Release message.

If the **InterfaceId** or **MessageId** fields are invalid, the packet MUST be treated as invalid and the connection SHOULD<2> be dropped immediately.

A **MessageId** MUST be considered invalid if:

- It is in a reply type packet, and its value does not match any MessageId from a previously issued request.
- The reply has been sent twice for the same request.
- 2. If the **FunctionId** field is invalid, the packet MUST be treated as if a newer version of the protocol is sending the packet. In response, the receiver MUST return a failure packet containing only the **InterfaceId** and **MessageId** fields. The **InterfaceId** and **MessageId** values MUST match the request values. **MessagePayload** MUST be of zero length. A message with this footprint indicates to the receiver that the request is not supported by the current protocol implementation.

An invalid **FunctionId** is a value that is either not in the list of Common IDs (section <u>2.2.1</u>) or not listed as a valid value for the particular **InterfaceId**. For example, if a message has an **InterfaceId** for the Print Ticket Interface (section <u>2.2.3.1</u>), then the valid values for **FunctionId** are the Common IDs and those listed under the Print Ticket Interface description.

3. If there is an error in parsing the payload data of a request or a response packet, the payload MUST be treated as invalid data and the connection MUST be dropped immediately.

## 3.1.5.2 Interface Manipulation

#### 3.1.5.2.1 Interface Query Message

This message is not implemented by this protocol. See sections 3.1.5.2.1.1 and 3.1.5.2.1.2 for details.

#### 3.1.5.2.1.1 Sending an Interface Query Message

The server MUST NOT send a **QI REQ** request message.

### 3.1.5.2.1.2 Receiving an Interface Query Message

The <u>Interface Query</u> request message is symmetrical. It MAY originate from the client or from the server side for any valid **InterfaceId**. Processing MUST be handled on any side of the connection. The receiver SHOULD return the failure version of the <u>QI\_RSP</u> message. This is a QI\_RSP message omitting the optional **NewInterfaceId** field. This version of the message MUST be interpreted by the originating side as if the requested interface is not supported. This message MUST be processed as described in 3.2.5.1.1.1.

### 3.1.5.2.2 Interface Release Message

#### 3.1.5.2.2.1 Sending an Interface Release Message

When a client or a server no longer needs to make function calls on a given interface and all requests have received their corresponding replies, either entity MAY send an <u>Interface Release</u> message to the other side, freeing the interface ID for reuse.

#### 3.1.5.2.2.2 Receiving an Interface Release Message

Upon receipt of an <u>Interface Release</u> message, the **InterfaceId** contained in the packet MUST be disabled. Any other packets that contain the released **InterfaceId** SHOULD be treated as failure cases and SHOULD result in termination of the connection. After being released, interface IDs MAY be reused by other calls that pass interface IDs. This message is one-way only and does not require sending a reply. Releasing an interface MUST NOT generate an error code.

#### 3.1.6 Timer Events

None.

#### 3.1.7 Other Local Events

None.

#### 3.2 Client Details

#### 3.2.1 Abstract Data Model

The abstract data model is as specified in section 3.1.1.

### **3.2.2 Timers**

None.

#### 3.2.3 Initialization

Initialization is as specified in section 3.1.3.

### 3.2.4 Higher-Layer Triggered Events

None.

## 3.2.5 Processing Events and Sequencing Rules

## 3.2.5.1 Interface Manipulation

### 3.2.5.1.1 Interface Query Message

## 3.2.5.1.1.1 Processing a Query Interface Request

If such a request is received, the reply SHOULD be a failure message, as specified in section 3.2.5.1.1.2.

## 3.2.5.1.1.2 Sending a Query Interface Response

This response is sent when a Query Interface Request is received. If received, the response message SHOULD be a failure message. A failure message is a <a href="SHARED MSG HEADER">SHARED MSG HEADER</a> with no **FunctionId** or payload. The **InterfaceId** and **MessageId** fields MUST match those of the request.

#### 3.2.5.2 Printer Ticket Interface

The Printer Ticket Interface is instantiated by the server side in response to the instantiation of the virtual printer driver. This protocol in essence bridges the support for print tickets from the client printer driver to the virtual printer driver that is installed on the server.

#### 3.2.5.2.1 Initialization Messages

## 3.2.5.2.1.1 Processing a Get Supported Versions Request

The client MUST retrieve the **ClientPrinterId** field upon receipt of the <u>GET\_SUPPORTED\_VERSIONS\_REQ</u> message. The client MUST find the appropriate printer driver name by matching the **ClientPrinterId** to the **DeviceId** field in the Remote Desktop Protocol: File System Virtual Channel Extension which is described in <u>[MS-RDPEFS]</u> section 2.2.1.3. The client MUST retrieve the **Version** field data from the client printer driver.

#### 3.2.5.2.1.2 Sending a Get Supported Versions Response

The client MUST retrieve the number of versions supported and MUST populate the **NumVersions** field of the <u>GET\_SUPPORTED\_VERSIONS\_RSP</u> message with that value. The **Versions** field MUST contain an array of versions supported by the driver. The return result from the driver call MUST be sent in the **Result** field of the response.

#### 3.2.5.2.1.3 Processing a Bind Printer Request

The client MUST retrieve the **ClientPrinterId** field from the <u>BIND PRINTER REQ</u> message, and find an appropriate printer driver name. It then associates the current dynamic channel connection with that printer. Thus, subsequent calls on the channel implicitly refer to the same printer. The **Version** field MUST be retrieved and passed to the printer driver.

60 / 92

[MS-RDPEXPS] - v20140502

Remote Desktop Protocol: XML Paper Specification (XPS) Print Virtual Channel Extension

Copyright © 2014 Microsoft Corporation.

Release: Thursday, May 15, 2014

## 3.2.5.2.1.4 Sending a Bind Printer Response

The client MUST retrieve from the client printer driver the following fields: **Options**, **DevModeFlags**, and **Namespaces**. It MUST populate the fields of the <u>BIND PRINTER RSP</u> message with this information. These fields are opaque to the protocol and are meaningful only for the printer drivers. The return result of the call MUST be sent in the **Result** field of the response.

## 3.2.5.2.2 Capability Negotiation Messages

#### 3.2.5.2.2.1 Processing a Query Device Namespace Request

Upon receipt of the <u>QUERY DEV NS REQ</u> message, the client MUST request that the client printer driver retrieve all parameters for the response.

#### 3.2.5.2.2. Sending a Query Device Namespace Response

The client responds with the <u>QUERY DEV NS RSP</u> reply message after retrieving the **DefaultNamespace** from the printer driver. If the driver returns NULL for default namespace, the **is\_null\_flag** field MUST be set to TRUE (0x01) and the **DefaultNamespace** field MUST be omitted. Otherwise, the **is\_null\_flag** field MUST be set to FALSE (0x00) and the **DefaultNamespace** field MUST contain the string returned by the driver. The **DefaultNamespace** value has meaning only within the printer driver context and is not interpreted by the <u>Printer Ticket Interface</u>. The return result of the call MUST be sent in the **Result** field of the response.

#### 3.2.5.2.2.3 Processing a Print Ticket to Devmode Request

Upon receipt of the <u>PRINT\_TKT\_TO\_DEVMODE\_REQ</u> request, the client MUST forward the data from **PrintTicket** and **pDevmodeIn** to the client printer driver.

## 3.2.5.2.2.4 Sending a Print Ticket to Devmode Response

The printer driver fills out the data for the **pDevmodeOut** field, which MUST be packaged in the <u>PRINT\_TKT\_TO\_DEVMODE\_RSP</u> response message. The return result of the call MUST be sent in the **Result** field of this response.

## 3.2.5.2.2.5 Processing a Devmode to Print Ticket Request

Upon receipt of the <u>DEVMODE TO PRINT TKT REQ</u> request, the client MUST pass the contents of the **PrintTicket** field and the **pDevmodeIn** field as input when calling the client printer driver.

#### 3.2.5.2.2.6 Sending a Devmode to Print Ticket Response

The printer driver supplies the content of the **PrintTicket** field. If the field is NULL, the **is\_null\_flag** field MUST be set to TRUE (0x01). Otherwise, the flag is set to FALSE (0x00) and the **PrintTicket** field contains the driver output. The return result MUST be sent in the **Result** field of the response.

## 3.2.5.2.2.7 Processing a Print Caps Request

The client MUST retrieve capability data from the client printer driver, without specifying a print ticket.

## 3.2.5.2.2.8 Sending a Print Caps Response

The printer driver responds with data for the **Capabilities** field. If the field is NULL, the **is\_null\_flag** MUST be set to TRUE (0x01) and the **Capabilities** field MUST be omitted. Otherwise, the **is\_null\_flag** MUST be set to FALSE (0x00) and the **Capabilities** field MUST contain the driver-supplied data. The return result MUST be sent in the **Result** field of the response.

#### 3.2.5.2.2.9 Processing a Print Caps From Print Ticket Request

The rules for processing the <u>PRINT\_CAPS\_FROM\_PRINT\_TKT\_REQ</u> request message MUST be the same as specified in section <u>3.2.5.2.2.7</u> with the following exception: the **PrintTicket** field MUST be supplied to the driver.

#### 3.2.5.2.2.10 Sending a Print Caps From Print Ticket Response

The rules for sending the <u>PRINT\_CAPS\_FROM\_PRINT\_TKT\_RSP</u> response message MUST be the same as specified in section 3.2.5.2.2.8.

### 3.2.5.2.2.11 Processing a Validate Print Ticket Request

The client MUST extract the contents of the **PrintTicket** field in the <u>VALIDATE PRINT TKT REQ</u> message and MUST pass the contents to the printer driver for processing.

## 3.2.5.2.2.12 Sending a Validate Print Ticket Response

The driver updates the **PrintTicket** from the request, which MUST be transmitted in the **PrintTicket** field of the <u>VALIDATE PRINT TKT RSP</u> response message. If the updated ticket value is NULL, the **is\_null\_flag** field MUST be set to TRUE (0x01) and the **PrintTicket** field MUST be empty. The return result MUST be sent in the **Result** field of the response.

#### 3.2.5.3 Printer Driver Interface

The Printer Driver Interface is responsible for implementing a virtual printer driver on the server side that requests information from the original driver on the client side. These protocol messages MAY be grouped into three categories: initialization, capability negotiation, and user interface (UI) messages. The initialization messages SHOULD always be sent first in the protocol sequence. The capability and UI messages MAY be sent at any time.

## 3.2.5.3.1 Initialization Messages

The client SHOULD receive the following initialization messages before any other requests. If the client receives capability negotiation or UI request messages before initialization messages, the requests MUST be ignored and the dynamic channel MUST be closed.

### 3.2.5.3.1.1 Processing an Initialize Printer Request

When the client receives the <u>INIT\_PRINTER\_REQ</u> request message, the client initializes the interface by opening the client printer driver identified by the **ClientPrinterId** field.

### 3.2.5.3.1.2 Sending an Initialize Printer Response

The <u>INIT PRINTER RSP</u> response MUST be sent by the client after the client completes interface initialization. The **Result** field MUST contain an HRESULT code that identifies the success or failure of the initialization.

## 3.2.5.3.2 Capability Negotiation Messages

#### 3.2.5.3.2.1 Processing a Get All Dev Caps Request

Upon receipt of the <u>GET\_ALL\_DEV\_CAPS\_REQ</u> request, the client MUST begin collecting the printer-specific capabilities from the client printer driver.

## 3.2.5.3.2.2 Sending a Get All Dev Caps Response

The <u>GET ALL DEV CAPS RSP</u> response MUST be returned by the client after it collects the printer capabilities. The data for the **OutCapArray** field is retrieved by the client printer driver. The **Result** field MUST contain an HRESULT returned by the client printer driver.

### 3.2.5.3.2.3 Processing a Convert Devmode Request

Upon receipt of the <u>CONVERT DEVMODE REQ</u> request, the client MUST invoke the printer driver to acquire its current DEVMODE. The contents of the **DevmodeIn** are ignored, and the result is stored in **DevmodeOut**. The field **cbProvided** MUST be used to identify how much data to return in the **OutputBuffer** field in the response.

### 3.2.5.3.2.4 Sending a Convert Devmode Response

The <u>CONVERT DEVMODE RSP</u> response is generated by the client after querying the client printer driver for its current DEVMODE. If the driver output contains more data than is specified in the **cbProvided** field of the request, the value contained in the **cbNeeded** field identifies the full length of the output, the **ReturnValue** field is set to FALSE (0x0000000), and the **ErrorCode** field MUST be set to ERROR\_INSUFFICIENT\_BUFFER (0x0000007A). The **Result** field MUST contain an HRESULT that describes the return error code from the client printer driver.

## 3.2.5.3.2.5 Processing a Get Device Capability Request

Upon receipt of a <u>GET\_DEVICE\_CAP\_REQ</u> request, the client MUST pass the contents of the **DevmodeIn** and **DeviceCap** fields to the client printer driver. The value contained in the **InputBufferSize** field MUST be interpreted as the maximum allowable size of the **OutputBuffer** field that the client sends in the reply to this request.

#### 3.2.5.3.2.6 Sending a Get Device Capability Response

The <u>GET DEVICE CAP RSP</u> response MUST contain the output from the client printer driver. The **OutputBuffer** field MUST contain the block of data as returned by the printer driver. **ReturnValue** is returned by the client printer driver. The **Result** field MUST contain an HRESULT that describes the overall error code from the call.

#### 3.2.5.3.2.7 Processing a Document Properties Request

When processing the <u>DOC PROPERTIES REQ</u> request, the client MUST query the client printer driver for document properties. The **fMode** and **DevmodeIn** fields MUST be used as input to the driver, without any additional processing. The **hServerWindow** field MUST identify the **WindowHandle** in which the request MUST be executed. The client has the responsibility to map this window to the appropriate client window, or to the container window that owns the entire terminal server desktop. This mapped value MUST also be passed as input to the client printer driver. The **OutputDevModeSizeProvided** field MUST be interpreted as the limit on the size of the **OutDevMode** field in the reply to this request.

## 3.2.5.3.2.8 Sending a Document Properties Response

The <u>DOC\_PROPERTIES\_RSP</u> reply MUST contain the DEVMODE BLOB that was acquired from the client printer driver. The BLOB MUST be returned in the **OutDevMode** field of this response.

If the size of the BLOB data in the **OutDevMode** field is more than was specified in the **OutputDevModeSizeProvided** field of the request and the **fMode** field of the request was set to 0, the value in the **ReturnValue** field MUST indicate the required data size, and the **ErrorCode** field MUST be set to ERROR\_INSUFFICIENT\_BUFFER (0x0000007A), the **Result** field MUST be set to S OK (0x00000000), and the **OutDevMode** field size in this case MUST be zero.

If the client printer driver returns data that is larger than the size provided in the **OutputDevModeSizeProvided** field and the **fMode** field was not set to 0, the **ReturnValue** field MUST be set to 0xffffffff, the **ErrorCode** MUST be set to ERROR\_INSUFFICIENT\_BUFFER (0x0000007A) ), the **Result** field MUST be set to S\_OK (0x00000000), and the **OutDevMode** field size in this case MUST be zero.

Otherwise, the **ReturnValue** field MUST contain the return code returned by the client printer driver when it acquired document properties, and the **ErrorCode** field MUST contain the error code returned by the driver. The **Result** field MUST contain an HRESULT that describes the overall status of the entire operation.

#### 3.2.5.3.2.9 Processing a Get Device Adjustment Request

The client MUST pass the unchanged contents of the **pDevmodeIn**, **pInBuffer**, and **pInProps** fields to the client printer driver when processing the <u>MXDC\_GETPDEV\_ADJUSTMENT\_REQ</u> request message.

## 3.2.5.3.2.10 Sending a Get Device Adjustment Response

The client fills out the data for **pOutProps** field in the response. **Result** contains the return error code from the client printer driver.

#### 3.2.5.3.3 User Interface Messages

#### 3.2.5.3.3.1 Printer Properties UI

#### 3.2.5.3.3.1.1 Processing an Async Printer Properties Request

Upon receipt of the <u>ASYNC\_PRINTER\_PROPS\_REQ</u> request, the client MUST query the client printer driver for printer properties. If the **Flags** field contains the

XPSREDIR\_PRINTER\_PROPERTIES\_Flags\_NO\_PERMISSION value (0x00000001), the printer driver MUST be opened with no required permissions. If the flag is set to

XPSREDIR\_PRINTER\_PROPERTIES\_Flags\_WITH\_PERMISSION (0x00000000), the printer MUST be opened with exclusive permissions. The **hServerWindow** parameter identifies the server window in which the request MUST be executed. The client owns the responsibility to map this window to the appropriate client window or to the container window that owns the entire terminal server Desktop. The **Callback** field is stored for when the call is complete.

#### 3.2.5.3.3.1.2 Sending an Async Printer Properties Response

This response is sent as soon as the client starts to query the client printer driver for its printer properties. If the startup was successful, the **Result** field contains S\_OK; otherwise, it contains an appropriate error code.

## 3.2.5.3.3.1.3 Sending a Printer Properties Callback Request

When the query from the client to the client printer driver for printer properties has completed, the client sends this request to the server with **ReturnValue** containing the return code of the query, and **ErrorCode** extracted from the error code of the query.

## 3.2.5.3.3.1.4 Processing a Printer Properties Callback Response

This response indicates that the server has received the request; no additional processing is required.

## 3.2.5.3.3.1.5 Processing a Cancel Async Printer Properties Request

When this request is received, the client closes any UI initiated by the <u>ASYNC\_PRINTER\_PROPS\_REQ</u> started as specified in section 3.2.5.3.3.1.1.

## 3.2.5.3.3.1.6 Sending a Cancel Async Printer Properties Response

This response is sent after the client has canceled the request to the <u>ASYNC PRINTER PROPS REQ</u>. The **Result** field contains the error code for the successful cancellation request.

## 3.2.5.3.3.2 Document Properties UI

#### 3.2.5.3.3.2.1 Processing an Async Document Properties Request

This request is processed in the same way as the <u>DOC\_PROPERTIES\_REQ</u> (as specified in section <u>3.2.5.3.2.7</u>), with the exception that the **Callback** field is stored for when the call is complete.

## 3.2.5.3.3.2.2 Sending an Async Document Properties Response

This response is sent as soon as the client starts to query the client printer driver for its document properties. If the startup was successful, the **Result** field contains S\_OK; otherwise, it contains an appropriate error code.

#### 3.2.5.3.3.2.3 Sending a Document Properties Callback Request

When the request to the client printer driver that was started in the <u>ASYNC DOC PROPS REQ</u> (as specified in section <u>3.2.5.3.3.2.1</u>) finishes, the client sends this request to the server indicating the successful completion of the call. This request contains a DEVMODE that has been acquired by the printer driver and has to be returned in the **Devmode** field of this response. If the data in the **Devmode** parameter is more than specified in the **OutputDevModeSizeProvided** of the request, **ReturnValue** indicates that the required data size and **ErrorCode** MUST be set to ERROR\_INSUFFICIENT\_BUFFER. Otherwise, **ReturnValue** contains the return code that the driver returns when acquiring document properties, and **ErrorCode** contains the error code returned by the driver.

## 3.2.5.3.3.2.4 Processing a Document Properties Callback Response

The server MUST send the <u>DOC\_PROPS\_CALLBACK\_RSP</u> response to indicate that the callback was received. No additional processing is required.

## 3.2.5.3.3.2.5 Processing a Cancel Async Document Properties Request

When the client receives this request, it MUST immediately cancel the request to the client printer driver started by the <u>ASYNC\_DOC\_PROPS\_REQ</u> request message.

## 3.2.5.3.3.2.6 Sending a Cancel Async Document Properties Response

The client MUST send the <u>CANCEL ASYNC DOC PROPS RSP</u> response to indicate that the cancel request was received. No further processing is required.

### 3.2.5.3.3.3 Processing a Move Document Properties Window Request

When the client receives the <u>MOVE DOC PROPERTIES REQ</u> request, it MUST reposition any user interface started by the <u>ASYNC DOC PROPS REQ</u> request. The values in the **xPos** and **yPos** fields MUST indicate the x- and y-axis coordinates relative to the client's desktop. For example, coordinates (0,0) indicate the top leftmost corner of the client display area.

### 3.2.5.3.3.4 Sending a Move Document Properties Window Reply

The client MUST send the MOVE DOC PROPERTIES RSP response after successfully moving any user interface. **Result** contains the error code for the operation.

#### 3.2.6 Timer Events

None.

#### 3.2.7 Other Local Events

None.

#### 3.3 Server Details

#### 3.3.1 Abstract Data Model

The abstract data model is as specified in section 3.1.1.

#### **3.3.2 Timers**

None.

#### 3.3.3 Initialization

Initialization is as specified in section 3.1.3.

### 3.3.4 Higher-Layer Triggered Events

None.

## 3.3.5 Processing Events and Sequencing Rules

#### 3.3.5.1 Printer Ticket Interface

On the server, the virtual printer driver uses the Printer Ticket Interface to request information on print tickets from the client printer driver. Only one initialization request for this interface MUST be sent by the server.

#### 3.3.5.1.1 Initialization Messages

## 3.3.5.1.1.1 Sending a Get Supported Versions Request

The server MUST send the <u>GET SUPPORTED VERSIONS REQ</u> request whenever a document is printed. The **ClientPrinterId** is retrieved, by using the Remote Desktop Protocol: File System Virtual Channel Extension, based on the client printer name that the virtual driver is supporting. The **ClientPrinterId** value MUST be the same as the **DeviceId** field in the **DEVICE\_ANNOUNCE** header (as specified in <u>[MS-RDPEFS]</u> section 2.2.1.3) that is embedded in the **DeviceList** field of the **DR\_CORE\_DEVICELIST\_ANNOUNCE\_REQ** packet (as specified in <u>[MS-RDPEFS]</u> section 2.2.2.9).

#### 3.3.5.1.1.2 Processing a Get Supported Versions Response

If the **Result** field of the <u>GET\_SUPPORTED\_VERSIONS\_RSP</u> reply indicates success, the virtual printer driver retrieves **NumVersions** and **Versions** and returns them to the printing subsystem on the server. If the **Result** field contains a failure the error MUST be propagated to the caller of the virtual printer driver.

### 3.3.5.1.1.3 Sending a Bind Printer Request

The <u>BIND PRINTER REQ</u> request is sent by the server in response to a request from the printing subsystem that passes the **Version**.

## 3.3.5.1.1.4 Processing a Bind Printer Response

On receipt of the <u>BIND PRINTER RSP</u>, the server MUST retrieve the content of the **Options**, **DevModeFlags**, **Namespaces**, and **Result** fields. The server MUST pass the content back to the printing subsystem.

#### 3.3.5.1.2 Capability Negotiation Messages

#### 3.3.5.1.2.1 Sending a Query Device Namespace Request

The <u>QUERY DEV NS REQ</u> request message is sent in response to a request from the printing subsystem. No further processing steps are required.

## 3.3.5.1.2.2 Processing a Query Device Namespace Response

On receipt of the <u>QUERY DEV NS RSP</u> response message, if the **is\_null\_flag** is TRUE (0x01), the server MUST pass NULL to the printing subsystem, indicating that the **DefaultNamespace** field is not present. Otherwise, the contents of the **DefaultNamespace** and **Result** fields are used to complete the subsystem request.

## 3.3.5.1.2.3 Sending a Print Ticket to Devmode Request

The printing subsystem MAY request that the virtual printer driver convert a print ticket into a DEVMODE. The printing subsystem provides a print ticket and input DEVMODE, which MUST be packed into the **PrintTicket** and **pDevmodeIn** fields (respectively) of the PRINT TKT TO DEVMODE REQ request message.

#### 3.3.5.1.2.4 Processing a Print Ticket to Devmode Response

On receipt of the <u>PRINT\_TKT\_TO\_DEVMODE\_RSP</u> response message, the contents of the **pDevmodeOut** and **Result** fields MUST be passed to the printing subsystem.

### 3.3.5.1.2.5 Sending a Devmode to Print Ticket Request

The printing subsystem MAY request that the virtual printer driver convert a DEVMODE into a print ticket. The subsystem provides the print ticket and input DEVMODE, which MUST be packed into the **pDevmodeIn** and **PrintTicket** fields (respectively) of the <u>DEVMODE TO PRINT TKT REQ</u> request message.

#### 3.3.5.1.2.6 Processing a Devmode to Print Ticket Response

On receipt of the <u>DEVMODE TO PRINT TKT RSP</u> response message, the server MUST pass the contents of the **PrintTicket** and **Result** fields to the printing subsystem. If **is\_null\_flag** is set to TRUE (0x01), the **PrintTicket** is assumed to be NULL.

## 3.3.5.1.2.7 Sending a Print Caps Request

The <u>PRINT\_CAPS\_REQ</u> request message is sent by the server in response to the printing subsystem, requesting all printer capabilities from the client printer driver. No special processing steps are required.

### 3.3.5.1.2.8 Processing a Print Caps Response

On receipt of the <u>PRINT\_CAPS\_RSP</u> response message, the contents of the **Capabilities** and **Result** fields MUST be passed to the printing subsystem. If **is\_null\_flag** is set to TRUE (0x01), the **Capabilities** field is assumed to be NULL.

#### 3.3.5.1.2.9 Sending a Print Caps from Print Ticket Request

The <u>PRINT CAPS FROM PRINT TKT REQ</u> request message is sent by the server in response to the printing subsystem, requesting all printer capabilities from the client printer driver. The printing subsystem MUST also have supplied a print ticket. The **PrintTicket** field MUST contain the print ticket received from the printing subsystem.

## 3.3.5.1.2.10 Processing a Print Caps from Print Ticket Response

The processing of the <u>PRINT\_CAPS\_FROM\_PRINT\_TKT\_RSP</u> response message MUST be the same as what is specified in section 3.3.5.1.2.8.

#### 3.3.5.1.2.11 Sending a Validate Print Ticket Request

The printing subsystem MAY request that the server validate a print ticket. The server MUST pass the print ticket supplied by the printing subsystem in the **PrintTicket** field of the <u>VALIDATE PRINT TKT REQ</u> request message.

68 / 92

[MS-RDPEXPS] - v20140502

Remote Desktop Protocol: XML Paper Specification (XPS) Print Virtual Channel Extension

Copyright © 2014 Microsoft Corporation.

Release: Thursday, May 15, 2014

## 3.3.5.1.2.12 Processing a Validate Print Ticket Response

On receipt of the <u>VALIDATE PRINT TKT RSP</u> response message, the contents of the **PrintTicket** and **Result** fields MUST be passed to the printing subsystem. If the **is\_null\_flag** is set to TRUE (0x01), the content of the **PrintTicket** field is assumed to be NULL.

#### 3.3.5.2 Printer Driver Interface

#### 3.3.5.2.1 Initialization Messages

Printer Driver Interface initialization messages SHOULD be sent before any other messages in this interface. These messages ensure that the printer driver is initialized on the client side.

### 3.3.5.2.1.1 Sending an Initialize Printer Request

Whenever the virtual printer driver is initialized by the printing subsystem on the server, it sends the <u>INIT\_PRINTER\_REQ</u> request message to the client. The value for the **ClientPrinterId** field MUST be retrieved, using the Remote Desktop Protocol: File System Virtual Channel Extension, and is based on the client printer name that the virtual printer driver is supporting.

## 3.3.5.2.1.2 Processing an Initialize Printer Response

On receipt of the <u>INIT\_PRINTER\_RSP</u> response message, if the content of the **Result** field indicates success, it is assumed that the virtual printer driver has been successfully initialized.

#### 3.3.5.2.2 Capability Negotiation Messages

The Capability Negotiation messages exchange printing capabilities between the printing subsystem and the client printer driver. This protocol treats these capabilities as opaque and passes them unexamined between these two components.

## 3.3.5.2.2.1 Sending a Get All Dev Caps Request

The <u>GET ALL DEV CAPS REQ</u> request message is sent from the server to the client immediately after the virtual printer driver is initialized. It collects all possible printing capabilities and caches them on the server. This cache is used to complete other capability requests from the printing subsystem.

#### 3.3.5.2.2.2 Processing a Get All Dev Caps Response

On receipt of the <u>GET\_ALL\_DEV\_CAPS\_RSP</u> response message, the contents of the **OutCapArray** and **Result** fields are passed back to the printing subsystem.

#### 3.3.5.2.2.3 Sending a Convert Dev Mode Request

The <u>CONVERT DEVMODE REQ</u> request message is sent from the server to the client when the printing subsystem requests from the printer driver a conversion from one version of a DEVMODE to another. The driver then performs the conversion based on the value of **fMode** field. The exact interface for converting the DEVMODE is between the server printing subsystem and the client print driver, which is specific to the printing subsystem implementation, outside of this protocol. The protocol treats these fields as opaque payload. The fields **cbDevmodeIn** and **DevmodeIn** MUST contain the DEVMODE information supplied by the printing subsystem. The **cbProvided** field MUST indicate the maximum number of bytes for the **OutputBuffer** field in the response.

## 3.3.5.2.2.4 Processing a Convert Dev Mode Response

The <u>CONVERT DEVMODE RSP</u> packet is processed if the **Result** field indicates success. The fields **cbOutputBufferSize** and **OutputBuffer** MUST contain the DEVMODE converted by the client printer driver to be passed to the printing subsystem. The **cbNeeded** field MUST contain information indicating if the printing subsystem needs to allocate more space for the converted DEVMODE. The **ErrorCode** field is used to inform the printing subsystem of any errors in the conversion. If the **Result** field contains a failure, the error MUST be propagated to the caller of the virtual printer driver.

## 3.3.5.2.2.5 Sending a Get Device Capability Request

The server MUST send the <u>GET DEVICE CAP REQ</u> request message in response to a printing subsystem query to the virtual printer driver for a specific device request. The content for the **DeviceCap** field is provided by the printing subsystem to indicate what capability is requested. The **DevmodeIn** field content is also provided by the printing subsystem to indicate a DEVMODE for the virtual printer driver. The **InputBufferSize** field indicates the maximum returned data size for the **OutputBuffer** field in the response.

## 3.3.5.2.2.6 Processing a Get Device Capability Response

This packet is processed if the **Result** field indicates success. The **cbOutputBufferSize** and **OutputBuffer** fields indicate the capability returned by the client printer driver and are passed to the printing subsystem. **ReturnValue** is also passed to the subsystem. If the **Result** field contains a failure, the error MUST be propagated to the caller of the virtual printer driver.

## 3.3.5.2.2.7 Sending a Document Properties Request

The server MUST send the <u>DOC\_PROPERTIES\_REQ</u> request message when the printing subsystem requests a DEVMODE for document properties from the virtual printer driver. The printing subsystem provides the contents of the **fMode** and **hServerWindow** fields. The contents of the **cbDevmodeIn** and **DevmodeIn** fields, also provided by the printing subsystem, describe the DEVMODE. The **OutputDevModeSizeProvided** field describes the maximum data size expected in bytes in the **OutDevMode** field of the reply message.

## 3.3.5.2.2.8 Processing a Document Properties Response

The <u>DOC PROPERTIES RSP</u> response message is processed if the **Result** field indicates success. The content of the **OutDevMode** field describes the document property DEVMODE returned by the client printer driver and, together with the contents of the **Result** and **ErrorCode** fields, MUST be passed to the printing subsystem. If the **Result** field contains a failure, the error MUST be propagated to the caller of the virtual printer driver.

#### 3.3.5.2.2.9 Sending a Get Device Adjustment Request

When sending the MXDC GETPDEV ADJUSTMENT REQ request message, the **pDevmodeIn**, **pInBuffer**, and **pInProps** fields MUST be passed unchanged as received from the printing subsystem.

## 3.3.5.2.2.10 Processing a Get Device Adjustment Response

On receipt of the <u>MXDC\_GETPDEV\_ADJUSTMENT\_RSP</u> response message, the **pOutProps** and **Result** fields MUST be passed to the printing subsystem.

70 / 92

[MS-RDPEXPS] — v20140502 Remote Desktop Protocol: XML Paper Specification (XPS) Print Virtual Channel Extension

Copyright © 2014 Microsoft Corporation.

#### 3.3.5.2.3 User Interface Messages

There are two groups of <u>User Interface messages</u>: <u>Printer Properties UI</u> and <u>Document Properties UI</u>. It is common that the request message is always sent by the server. The UI is displayed by the client. Canceling a UI display is handled identically on either side. The two UI types differ in the type of information displayed and returned to the server.

## 3.3.5.2.3.1 Printer Properties UI

#### 3.3.5.2.3.1.1 Sending an Async Printer Properties Request

The server MUST send the <u>ASYNC PRINTER PROPS REQ</u> request message whenever the printing subsystem requests that the virtual printer driver display its custom printer properties UI. The contents of the **Flags** and **hServerWindow** fields are passed by the printing subsystem, where **Flags** indicates the state in which the printer driver's UI SHOULD be opened and **hServerWindow** identifies the parent window on the server in which the UI MUST be displayed.

### 3.3.5.2.3.1.2 Processing an Async Printer Properties Response

On receiving the <u>ASYNC PRINTER PROPS RSP</u> response message, a value indicating success in the **Result** field indicates that the UI has been successfully instantiated on the client. No additional processing is required by the server. The printing subsystem MUST be informed of the successful UI instantiation.

#### 3.3.5.2.3.1.3 Processing a Printer Properties Callback Request

The <u>PRINTER PROPS CALLBACK REQ</u> request message indicates that the print properties UI has been closed on the client. The server MUST pass the contents of the **ReturnValue** and **ErrorCode** fields to the printing subsystem.

#### 3.3.5.2.3.1.4 Sending a Printer Properties Callback Response

The <u>PRINTER PROPS CALLBACK RSP</u> response message MUST be sent immediately after the <u>PRINTER PROPS CALLBACK REQ</u> message is received.

#### 3.3.5.2.3.1.5 Sending a Cancel Async Printer Properties Request

The <u>CANCEL ASYNC PRINTER PROPS REQ</u> request message MUST be sent by the server whenever it wants to stop the display of a printer properties UI. No server-specific steps are required to construct this message.

## 3.3.5.2.3.1.6 Processing a Cancel Async Printer Properties Response

Receiving the <u>CANCEL ASYNC PRINTER PROPS RSP</u> response message means that the client UI is closed. No further processing is required.

#### 3.3.5.2.3.2 Document Properties UI

## 3.3.5.2.3.2.1 Sending an Async Document Properties Request

The <u>ASYNC DOC PROPS REQ</u> request message MUST be sent by the server in response to a request from the printing subsystem to the virtual printer driver to display its custom document properties UI. The printing subsystem provides the contents of the **fMode** and **hServerWindow** fields. The contents of the **cbDevmodeIn** and **DevmodeIn** fields, also provided by the printing

subsystem, describe the DEVMODE. The **OutputDevModeSize** field describes the maximum data size expected, in bytes, in the **Devmode** field of the reply message.

#### 3.3.5.2.3.2.2 Processing an Async Document Properties Response

On receipt of the <u>ASYNC DOC PROPS RSP</u> response message, a value indicating success in the **Result** field indicates that the document properties UI was successfully instantiated on the client. The printing subsystem MUST be informed of the document properties UI instantiation.

## 3.3.5.2.3.2.3 Processing a Document Properties Callback Request

The <u>DOC\_PROPS\_CALLBACK\_REQ</u> request message indicates that the client-side document properties UI has been closed by the user. The **Devmode** field contains the updated DEVMODE from the UI. The contents of the **ReturnValue** and **ErrorCode** fields MUST be passed to the printing subsystem.

#### 3.3.5.2.3.2.4 Sending a Document Properties Callback Response

The <u>DOC\_PROPS\_CALLBACK\_RSP</u> response message MUST be sent immediately after the server receives the <u>DOC\_PROPS\_CALLBACK\_REQ</u>. No server-specific steps are required to construct this message.

### 3.3.5.2.3.2.5 Sending a Cancel Async Document Properties Request

The <u>CANCEL ASYNC DOC PROPS REQ</u> request message MUST be sent by the server whenever it wants to stop the display of the document properties UI. No server-specific steps are required to construct this message.

## 3.3.5.2.3.2.6 Processing a Cancel Async Document Properties Response

The <u>CANCEL ASYNC DOC PROPS RSP</u> response message is sent immediately after the client UI is closed. No additional processing is required by the server upon receipt of this message.

### 3.3.5.2.3.3 Sending a Move Document Properties Window Request

The MOVE DOC PROPERTIES REQ request message MUST be sent by the server immediately after an ASYNC DOC PROPS RSP response is received. The MOVE\_DOC\_PROPERTIES\_REQ request's purpose is to reposition the client UI to a particular location identified by the **xPos** and **yPos** fields so that the client UI overlaps the server parent window. The **xPos** and **yPos** fields are (respectively) an X and Y coordinate of the parent UI window that has been passed in the **hServerWindow** field in an ASYNC DOC PROPS REQ message.

#### 3.3.5.2.3.4 Processing a Move Document Properties Window Reply

The <u>MOVE\_DOC\_PROPERTIES\_RSP</u> reply is received immediately after the client UI has been repositioned. The **Result** field indicates the success of the operation. No additional processing is required.

#### 3.3.6 Timer Events

None.

# 3.3.7 Other Local Events None.

## 4 Protocol Examples

The following annotations describe several operations as used in common scenarios to illustrate the function of the Remote Desktop Protocol: XPS Print Virtual Channel Extension.

Printer setup sequence:

```
(1) Initialize Printer Request
ChannelName = XPSRD, 16, server to client
00 00 00 00 \rightarrow InterfaceId = 0x00000000
00 00 00 00 \rightarrow MessageId = 0x00000000
00 01 00 00 \rightarrow INIT PRINTER REQ = 0x00000100
0d 00 00 00 \rightarrow ClientPrinterId = 0x0000000d
(2) Initialize Printer Response
ChannelName = XPSRD, 12, client to server
. . . . . . . . . . . .
00 00 00 00 -> InterfaceId = 0x00000000
00 00 00 00 -> MessageId = 0 \times 000000000
00 00 00 00 -> Result = S OK
(3) Get All Dev Caps Request
ChannelName = XPSRD, 12, server to client
. . . . . . . . . . . .
00 00 00 00 -> InterfaceId = 0x00000000
00 00 00 00 -> MessageId = 0x00000000
01 01 00 00 -> GET ALL DEV CAPS REQ = 0x00000101
(4) Get All Dev Caps Response
ChannelName = XPSRD,8564,client to server
00000000 00 00 00 00 00 00 00 00 24 00 00
00 00 00 00 -> InterfaceId = 0 \times 000000000
00 00 00 00 -> MessageId = 0x00000000
24\ 00\ 00\ 00\ ->\ numCaps = 0x00000024
                                          ff ff ff .....$....
00000010 00 00 00 00 00 00 00 00
ff ff ff ff -> TSDEVICE CAPABILITIES: ReturnValue
00 00 00 00 -> TSDEVICE CAPABILITIES: ErrorCode = ERROR SUCCESS
          -> TSDEVICE_CAPABILITIES: numBytes = 0
           -> TSDEVICE CAPABILITIES: Data(variable length=0)
00 00
          -> TSDEVICE CAPABILITIES: numBytes2 = 0
                               53 ff 81 03 00 00 00 00 .....s....s.....
00000020 00 00 00 00
53 ff 81 03 -> TSDEVICE CAPABILITIES: ReturnValue = 0x0381ff53
00 00 00 00 -> TSDEVICE CAPABILITIES: ErrorCode = ERROR SUCCESS
        -> TSDEVICE CAPABILITIES: numBytes = 0
```

```
-> TSDEVICE CAPABILITIES: Data(variable length=0)
00 00
          -> TSDEVICE CAPABILITIES: numBytes2 = 0
                  19 00 00 00 00 00 00 00 32 00 01 00 .....2...
00000030 05 00 06 00 07 00 08 00 09 00 0b 00 0c 00 0d 00 ......
00000050 52 00 81 00 84 00 87 00 94 00 5e 01 d7 01 ff 7f R.........
00000060 32 00
19 00 00 00 -> TSDEVICE CAPABILITIES: ReturnValue
00 00 00 00 -> TSDEVICE CAPABILITIES: ErrorCode = ERROR SUCCESS
        -> TSDEVICE CAPABILITIES: numBytes = 0x32
          -> TSDEVICE CAPABILITIES: Data (variable length=0x32)
32 00
         -> TSDEVICE CAPABILITIES: numBytes2 = 0x32
(skipped)
00002170 00 00 00 00
00 00 00 00 - Result = S OK
(5) Server Convert Devmode Request
ChannelName = XPSRD, 28, server to client
00000000 00 00 00 00 00 00 00 00 00 02 01 00 00 04 00 00 00 ......
00 00 00 00 -> InterfaceId = 0 \times 000000000
00 00 00 00 -> MessageId = 0x00000000
02 01 00 00 \rightarrow CONVERT DEVMODE REQ = 0x102
04 00 00 00 -> CDM DRIVER DEFAULT = 0x4
00 00 00 00 -> cbDevmodeIn = 0
         -> DevmodeIn (variable size=0)
00 00 00 00 -> cbDevmodeOut = 0
          -> DevmodeOut (variable size=0)
00 00 00 00 \rightarrow cbProvided = 0
(6) Client Convert Devmode Response
ChannelName = XPSRD, 28, client to server
00000010 00 00 00 00 7a 00 00 00 00 00 00 00
                                                 . . . . Z . . . . . . .
00 00 00 00 -> InterfaceId = 0 \times 000000000
00 00 00 00 -> MessageId = 0 \times 000000000
00 00 00 00 -> cbOutputBufferSize = 0
         -> OutputBuffer (variable size=0)
48 1f 00 00 -> cbNeeded = 0x1f48
00 00 00 00 -> ReturnValue
7a 00 00 00 -> ErrorCode = ERROR INSUFFICIENT BUFFER
00 00 00 00 -> Result = S OK
(7) Server Convert Devmode Request
ChannelName = XPSRD, 28, server to client
00000000 00 00 00 00 00 00 00 00 00 02 01 00 00 04 00 00 00 .......
00000010 00 00 00 00 00 00 00 48 1f 00 00
```

```
00 00 00 00 -> InterfaceId = 0 \times 000000000
00 00 00 00 -> MessageId = 0x00000000
02 01 00 00 -> CONVERT DEVMODE REQ = 0x102
04 00 00 00 -> CDM DRIVER DEFAULT = 0x4
00 00 00 00 -> cbDevmodeIn = 0
          -> DevmodeIn (variable size=0)
00 00 00 00 -> cbDevmodeOut = 0
          -> DevmodeOut (variable size=0)
48 1f 00 00 -> cbProvided = 0x1f48
(8) Client Convert Devmode Response
ChannelName = XPSRD, 8036, client to server
00000010 43 00 53 00 52 00 7c 00 4d 00 53 00 50 00 52 00 C.S.R.|.M.S.P.R.
00000020 49 00 4e 00 54 00 34 00 34 00 5c 00 7b 00 44 00 I.N.T.4.4.\.{.D.
00000030 37 00 34 00 39 00 37 00 35 00 39 00 45 00 2d 00 7.4.9.7.5.9.E.-.
(skipped)
                   48 1f 00 00 01 00 00 00 00 00 00 ....H.....
00001f60 00 00 00 00
00 00 00 00 -> InterfaceId = 0 \times 000000000
00 00 00 00 -> MessageId = 0x00000000
48 1f 00 00 -> cbOutputBufferSize = 0x1f48
          -> OutputBuffer (variable size=0x1f48)
48 1f 00 00 -> cbNeeded = 0x1f48
01 00 00 00 -> ReturnValue
00 00 00 00 -> ErrorCode = ERROR SUCCESS
00 00 00 00 -> Result = S OK
```

#### Document Properties User Interface sequence:

```
(1) Initialize Printer Request
ChannelName = XPSRD, 16, server to client
00 00 00 00 \rightarrow InterfaceId = 0x00000000
00 00 00 00 \rightarrow MessageId = 0x00000000
00 01 00 00 -> INIT_PRINTER_REQ = 0x00000100
0d 00 00 00 -> ClientPrinterId = 0x0000000d
(2) Initialize Printer Response
ChannelName = XPSRD, 12, client to server
. . . . . . . . . . . .
00 00 00 00 -> InterfaceId = 0x00000000
00 00 00 00 -> MessageId = 0 \times 000000000
00 00 00 00 -> Result = S OK
(3) Server Document Properties Request
ChannelName = XPSRD, 32, server to client
00000000 00 00 00 00 00 00 00 00 00 05 01 00 00 00 00 00 00 ......
```

```
00 00 00 00 -> InterfaceId = 0x00000000
00 00 00 00 -> MessageId = 0x00000000
05 01 00 00 -> DOC PROPERTIES REQ = 0 \times 00000105
00\ 00\ 00\ 00\ ->\ fMode = 0
00 00 00 00 00 00 00 00 -> hServerWindow = 0
00 00 00 00 -> cbDevmodeIn
         -> DevmodeIn
00 00 00 00 -> OutputDevModeSizeProvided
(4) Client Document Properties Response
ChannelName = XPSRD, 24, client to server
00000010 00 00 00 00 00 00 00 00
                                                 . . . . . . . .
00 00 00 00 -> InterfaceId = 0x00000000
00 00 00 00 -> MessageId = 0 \times 000000000
48 1f 00 00 \rightarrow ReturnValue = 0x1f48
00 00 00 00 -> ErrorCode = ERROR SUCCESS
00 00 00 00 -> cbOutDevModeSize = 0
         -> OutDevMode (variable size=0)
00 00 00 00 -> Result = S_OK
(5) Server Document Properties Request
ChannelName = XPSRD, 32, server to client
00000000 00 00 00 00 00 00 00 00 05 01 00 00 02 00 00 00 .......
00 00 00 00 -> InterfaceId = 0x00000000
00 00 00 00 -> MessageId = 0x00000000
05 01 00 00 -> DOC PROPERTIES REQ = 0 \times 00000105
02 00 00 00 -> fMode = DM OUT BUFFER
00 00 00 00 00 00 00 00 -> hServerWindow = 0
00 00 00 00 -> cbDevmodeIn
          -> DevmodeIn
00 00 01 00 -> OutputDevModeSizeProvided = 0x100000
(6) Client Document Properties Response
ChannelName = XPSRD, 8032, client to server
00000010 48 1f 00 00 5c 00 5c 00 4d 00 53 00 50 00 52 00 H...\.\.M.S.P.R.
00000020 49 00 4e 00 54 00 34 00 34 00 5c 00 62 00 34 00 I.N.T.4.4.\.b.4.
(skipped)
00 00 00 00 -> InterfaceId = 0 \times 000000000
00 00 00 00 -> MessageId = 0 \times 000000000
01 00 00 00 \rightarrow ReturnValue = 1
7a 00 00 00 -> ErrorCode = ERROR INSUFFICIENT BUFFER
48 1f 00 00 \rightarrow cbOutDevModeSize = 0x1f48
          -> OutDevMode (variable size=0x1f48)
00 00 00 00 -> Result = S OK
```

```
(7) Server Async Document Properties Request
ChannelName = XPSRD, 8048, server to client
00000010 2c 02 06 00 00 00 00 00 48 1f 00 00 62 00 34 00 ,......h..b.4.
00000020 33 00 2d 00 32 00 38 00 36 00 2d 00 61 00 3.-.2.8.6.6.-.a.
00000030 20 00 6f 00 6e 00 20 00 4d 00 53 00 50 00 52 00 .o.n. .M.S.P.R.
(skipped)
00 00 00 00 -> InterfaceId = 0x00000000
00 00 00 00 -> MessageId = 0x00000000
06 01 00 00 \rightarrow ASYNC DOC PROPS REQ = 0x106
4e 00 00 00 -> fMode = DM IN BUFFER | DM OUT BUFFER |
                   DM IN PROMPT | DM USER DEFAULT
2c 02 06 00 00 00 00 00 -> hServerWindow = 0x6022c
48 1f 00 00 \rightarrow cbDevmodeIn = 0x1f48
         -> DevmodeIn (variable size=0x1f48)
00 00 01 00 -> OutputDevModeSize = 0x100000
01 00 00 00 -> NumCallbacks = 1
01\ 00\ 00\ 00\ ->\ Callback = 1
(8) Client Async Document Properties Response
ChannelName = XPSRD, 12, client to server
00 00 00 00 -> InterfaceId = 0 \times 000000000
00 00 00 00 -> MessageId = 0 \times 000000000
00 00 00 00 -> Result = S OK
(9) Client Document Properties Callback Request
ChannelName = XPSRD, 8032, client to server
00000010 00 00 00 00 48 1f 00 00 5c 00 5c 00 4d 00 53 00 ....H...\.\.M.S.
00000020 50 00 52 00 49 00 4e 00 54 00 34 00 34 00 5c 00 P.R.I.N.T.4.4.\.
(skipped)
01 00 00 00 -> InterfaceId (id of Callback) = 0x00000001
00 00 00 00 -> MessageId = 0x00000000
00 01 00 00 \rightarrow DOC PROPS CALLBACK REQ = 0x100
01 00 00 00 -> ReturnValue = 1
00 00 00 00 -> ErrorCode = ERROR SUCCESS
48 1f 00 00 \rightarrow cbDevmode = 0x1f48
          -> Devmode (variable size=0x1f48)
(10) Server Document Properties Callback Response
ChannelName = XPSRD, 12, server to client
. . . . . . . . . . . .
01 00 00 00 -> InterfaceId (id of Callback) = 0x00000001
00 00 00 00 -> MessageId = 0x00000000
```

78 / 92

```
00 00 00 00 -> Reserved = 0 \times 000000000
  (11) Client to Server Interface release
  ChannelName = XPSRD, 12, client to server
  . . . . . . . . . . . .
  01 00 00 00 \rightarrow InterfaceId (id of Callback) = 0x00000001
  00 00 00 00 -> MessageId = 0 \times 000000000
  01 00 00 00 -> RIMCALL RELEASE = 0x00000001
Printer Properties User Interface sequence:
  (1) Server Async Printer Properties Request
  ChannelName = XPSRD, 32, server to client
  00000000 00 00 00 00 00 00 00 00 00 07 01 00 00 01 00 00 00 ......
  00000010 16 01 21 00 00 00 00 01 00 00 01 00 00 00 .......
  00 00 00 00 -> InterfaceId = 0 \times 000000000
  00 00 00 00 -> MessageId = 0 \times 000000000
  07 01 00 00 \rightarrow ASYNC PRINTER PROPS REQ = 0x107
  01 00 00 00 -> Flags = XPSREDIR_PRINTER_PROPERTIES_Flags_NO_PERMISSION
  16 01 21 00 00 00 00 00 -> hServerWindow = 0x210116
  01 00 00 00 -> Reserved = 0 \times 00000001
  01 00 00 00 -> Callback = 0 \times 000000001
  (2) Client Async Printer Properties Response
  ChannelName = XPSRD, 12, client to server
  . . . . . . . . . . . .
  00 00 00 00 -> InterfaceId = 0x00000000
  00 00 00 00 -> MessageId = 0 \times 000000000
  00 00 00 00 -> Result = S OK
  (3) Client Printer Properties Callback Request
  ChannelName = XPSRD, 20, client to server
  00000010 00 00 00 00
  01 00 00 00 -> InterfaceId (id of Callback) = 0x00000001
  00 00 00 00 -> MessageId = 0x00000000
  00 01 00 00 \rightarrow PRINTER PROPS CALLBACK REQ = 0x100
  01 00 00 00 -> ReturnValue = 1
  00 00 00 00 -> ErrorCode = ERROR SUCCESS
  (4) Server Printer Properties Callback Response
  ChannelName = XPSRD, 12, server to client
  01 00 00 00 -> InterfaceId (id of Callback) = 0x00000001
  00 00 00 00 -> MessageId = 0x00000000
  00 00 00 00 -> Reserved = 0x00000000
```

(5) Client to Server Interface release
ChannelName = XPSRD,12,client to server

#### Document Properties User Interface sequence (canceled):

```
(1) Server Async Document Properties Request
ChannelName = XPSRD, 8048, server to client
00000020 33 00 2d 00 32 00 38 00 36 00 36 00 2d 00 61 00 3.-.2.8.6.6.-.a.
00000030 20 00 6f 00 6e 00 20 00 4d 00 53 00 50 00 52 00 .o.n. .M.S.P.R.
(skipped)
00 00 00 00 -> InterfaceId = 0 \times 000000000
00 00 00 00 -> MessageId = 0x00000000
06 01 00 00 \rightarrow ASYNC DOC PROPS REQ = 0x106
4e 00 00 00 \rightarrow fMode = DM IN BUFFER | DM OUT BUFFER |
                 DM IN PROMPT | DM USER DEFAULT
fa 01 07 00 00 00 00 00 -> hServerWindow = 0x701fa
48 1f 00 00 \rightarrow cbDevmodeIn = 0x1f48
        -> DevmodeIn (variable size=0x1f48)
00 00 00 01 00 -> OutputDevModeSize = 0x100000
01 00 00 00 -> NumCallbacks = 1
01\ 00\ 00\ 00\ ->\ Callback = 1
(2) Client Async Document Properties Response
ChannelName = XPSRD, 12, client to server
. . . . . . . . . . . .
00 00 00 00 -> InterfaceId = 0 \times 000000000
00 00 00 00 -> MessageId = 0x00000000
00 00 00 00 -> Result = S OK
(3) Server Cancel Async Document Properties Request
ChannelName = XPSRD,12, server to client
00000000 00 00 00 00 00 00 00 00 09 01 00 00
                                            . . . . . . . . . . . .
00 00 00 00 -> InterfaceId = 0x00000000
00 00 00 00 -> MessageId = 0x00000000
09 01 00 00 \rightarrow CANCEL ASYNC DOC PROPS REQ = 0x109
(4) Client Document Properties Callback Request
ChannelName = XPSRD, 8032, client to server
00000010 00 00 00 00 48 1f 00 00 00 00 00 00 00 00 00 ....H......
```

```
(skipped)
  01 00 00 00 -> InterfaceId (id of Callback) = 0x00000001
  00 00 00 00 -> MessageId = 0x00000000
  00 01 00 00 \rightarrow DOC PROPS CALLBACK REQ = 0x100
  02 00 00 00 -> ReturnValue = 2
  00 00 00 00 -> ErrorCode = ERROR SUCCESS
  48 1f 00 00 -> cbDevmode = 0x1f48
            -> Devmode (variable size=0x1f48)
  (5) Server Document Properties Callback Response
  ChannelName = XPSRD, 12, server to client
  . . . . . . . . . . . .
  01 00 00 00 \rightarrow InterfaceId (id of Callback) = 0x00000001
  00 00 00 00 -> MessageId = 0 \times 000000000
  00 00 00 00 -> Result = S OK
  (6) Client Cancel Async Document Properties Response
  ChannelName = XPSRD, 12, client to server
  . . . . . . . . . . . .
  00 00 00 00 -> InterfaceId = 0x00000000
  00 00 00 00 -> MessageId = 0x00000000
  00 00 00 00 -> Result = S OK
  (7) Client to Server Interface release
  ChannelName = XPSRD, 12, client to server
  01 00 00 00 -> InterfaceId (id of Callback) = 0x00000001
  00 00 00 00 -> MessageId = 0 \times 000000000
  01 00 00 00 -> RIMCALL RELEASE = 0x00000001
Printer Properties User Interface sequence (canceled):
  (1) Server Async Printer Properties Request
  ChannelName = XPSRD, 32, server to client
  00000010 16 01 21 00 00 00 00 01 00 00 01 00 00 00 .......
  00 00 00 00 -> InterfaceId = 0x00000000
  00 00 00 00 -> MessageId = 0x00000000
  07 01 00 00 -> ASYNC_PRINTER_PROPS_REQ = 0x107
  01 00 00 00 -> Flags = XPSREDIR_PRINTER_PROPERTIES_Flags_NO_PERMISSION
  16 01 21 00 00 00 00 00 -> hServerWindow = 0x210116
  01 00 00 00 -> NumCallbacks
  01 00 00 00 -> Callback
  (2) Client Async Printer Properties Response
  ChannelName = XPSRD, 12, client to server
```

81 / 92

[MS-RDPEXPS] — v20140502 Remote Desktop Protocol: XML Paper Specification (XPS) Print Virtual Channel Extension

Copyright © 2014 Microsoft Corporation.

Release: Thursday, May 15, 2014

```
00 00 00 00 -> InterfaceId = 0 \times 000000000
00 00 00 00 -> MessageId = 0x00000000
00 00 00 00 -> Result = S OK
(3) Server Cancel Async Printer Properties Request
ChannelName = XPSRD,12,server to client
00000000 00 00 00 00 00 00 00 00 0a 01 00 00
                                                    . . . . . . . . . . . . .
00 00 00 00 -> InterfaceId = 0x00000000
00 00 00 00 -> MessageId = 0x00000000
0a 01 00 00 -> CANCEL ASYNC PRINTER PROPS REQ = 0x10a
(4) Client Printer Properties Callback Request
ChannelName = XPSRD, 20, client to server
00000010 00 00 00 00
01 00 00 00 -> InterfaceId (id of Callback) = 0x00000001
00 00 00 00 -> MessageId = 0x00000000
00 01 00 00 \rightarrow PRINTER PROPS CALLBACK REQ = 0x100
01 00 00 00 -> ReturnValue = 1
00 00 00 00 -> ERROR SUCCESS
(5) Server Printer Properties Callback Response
ChannelName = XPSRD, 12, server to client
. . . . . . . . . . . .
00 00 00 00 -> InterfaceId = 0x00000000
00 00 00 00 -> MessageId = 0x00000000
00 00 00 00 -> Result = S OK
(7) Client Cancel Async Printer Properties Response
ChannelName = XPSRD, 12, client to server
. . . . . . . . . . . . .
00 00 00 00 -> InterfaceId = 0 \times 000000000
00 00 00 00 -> MessageId = 0 \times 000000000
00 00 00 00 -> Result = S OK
(8) Client to Server Interface release
ChannelName = XPSRD, 12, client to server
. . . . . . . . . . . .
01 00 00 00 -> InterfaceId (id of Callback) = 0x00000001
00 00 00 00 -> MessageId = 0 \times 000000000
01 00 00 00 -> RIMCALL RELEASE = 0x00000001
```

Printing a document sequence:

```
(1) Server Document Properties Request
ChannelName = XPSRD, 32, server to client
00000000 00 00 00 00 00 00 00 00 05 01 00 00 00 00 00 ......
00 00 00 00 -> InterfaceId = 0x00000000
00 00 00 00 -> MessageId = 0x00000000
05 01 00 00 \rightarrow DOC PROPERTIES REQ = 0x105
00\ 00\ 00\ 00\ ->\ fMode = 0
00 00 00 00 00 00 00 -> hServerWindow = 0
00 00 00 00 -> cbDevmodeIn = 0
         -> DevmodeIn (variable size=0)
00 00 00 00 -> OutputDevModeSizeProvided = 0
(2) Client Document Properties Response
ChannelName = XPSRD, 24, client to server
00000000 00 00 00 00 00 00 00 48 1f 00 00 00 00 00 ......H......
00000010 00 00 00 00 00 00 00
00 00 00 00 -> InterfaceId = 0 \times 000000000
00 00 00 00 -> MessageId = 0x00000000
48 1f 00 00 \rightarrow ReturnValue = 0x1f48
00 00 00 00 -> ErrorCode = ERROR_SUCCESS
00 00 00 00 -> cbOutDevModeSize = 0
          -> OutDevMode (variable size=0)
00 00 00 00 -> Result = S OK
(3) Server Get Supported Versions Request
ChannelName = TSVCTKT, 16, server to client
00 00 00 00 -> InterfaceId = 0x00000000
00 00 00 00 -> MessageId = 0x00000000
00 01 00 00 \rightarrow GET SUPPORTED VERSIONS REQ = 0x100
0d 00 00 00 -> ClientPrinterId = 0xd
(4) Client Get Supported Versions Response
ChannelName = TSVCTKT, 20, client to server
00000010 00 00 00 00
00 00 00 00 -> InterfaceId = 0 \times 000000000
00 00 00 00 -> MessageId = 0x00000000
01 00 00 00 \rightarrow NumVersions = 1
01 00 00 00 -> Versions (variable size=NumVersions * sizeof(UINT32) = 4)
            Versions[0] = 1
00 00 00 00 -> Result = S OK
(5) Server Bind Printer Request
ChannelName = TSVCTKT, 20, server to client
00000010 01 00 00 00
00 00 00 00 -> InterfaceId = 0x00000000
00 00 00 00 -> MessageId = 0x00000000
```

Remote Desktop Protocol: XML Paper Specification (XPS) Print Virtual Channel Extension

Copyright © 2014 Microsoft Corporation.

```
01 01 00 00 \rightarrow BIND PRINTER REQ = 0x101
0d 00 00 00 -> ClientPrinterId = 0xd
01\ 00\ 00\ 00\ ->\ Version = 1
(6) Client Bind Printer Response
ChannelName = TSVCTKT, 24, client to server
00000010 00 00 00 00 00 00 00 00
00 00 00 00 -> InterfaceId = 0x00000000
00 00 00 00 -> MessageId = 0x00000000
00 00 00 00 -> Options = PTSHIM_DEFAULT
Of f6 80 03 \rightarrow DevModeFlags = 0x0380f60f =
              DM MEDIATYPE | DM ICMINTENT | DM ICMMETHOD | DM DUPLEX |
              DM YRESOLUTION | DM TTOPTION | DM COLLATE |
              DM DEFAULTSOURCE | DM PRINTQUALITY | DM ORIENTATION |
              DM PAPERSIZE|DM PAPERLENGTH|DM PAPERWIDTH
00 00 00 00 -> NumNamespaces = 0
          -> Namespaces (variable size=0)
00 00 00 00 -> Result = S OK
(7) Server Query Device Namespace Request
ChannelName = TSVCTKT, 12, server to client
00000000 00 00 00 00 00 00 00 00 02 01 00 00
                                                   . . . . . . . . . . . . .
00 00 00 00 -> InterfaceId = 0 \times 000000000
00 00 00 00 -> MessageId = 0 \times 000000000
02 01 00 00 -> QUERY DEV_NS_REQ = 0x102
(8) Client Query Device Namespace Response
ChannelName = TSVCTKT,83,client to server
00000010 00 3a 00 2f 00 2f 00 77 00 77 00 2e 00 68 .:././.w.w.w...h
00000020 00 70 00 2e 00 63 00 6f 00 6d 00 2f 00 70 00 72 .p...c.o.m./.p.r
00000030 00 69 00 6e 00 74 00 73 00 63 00 68 00 65 00 6d .i.n.t.s.c.h.e.m
00000040 00 61 00 2f 00 32 00 30 00 30 00 35 00 00 00 00 .a./.2.0.0.5....
00000050 00 00 00
00 00 00 00 -> InterfaceId = 0x00000000
00 00 00 00 -> MessageId = 0x00000000
          -> is null flag = 0 (not null)
          -> DefaultNamespace(not null) =
                  L"http://www.hp.com/printschema/2005"
00 00 00 00 -> Result = S OK
(9) Server Devmode to Print Ticket Request
ChannelName = TSVCTKT, 19502, server to client
00000010 62 00 34 00 33 00 2d 00 32 00 38 00 36 00 36 00 b.4.3.-.2.8.6.6.
00000020 2d 00 61 00 20 00 6f 00 6e 00 20 00 4d 00 53 00 -.a. .o.n. .M.S.
00000030 50 00 52 00 49 00 4e 00 54 00 34 00 34 00 20 00 P.R.I.N.T.4.4. .
(skipped)
00001f60 6c 20 76 65 72 73 69 6f 6e 3d 22 31 2e 30 22 20 1 version="1.0"
```

```
00001f70 65 6e 63 6f 64 69 6e 67 3d 22 55 54 46 2d 38 22 encoding="UTF-8"
00001f80 3f 3e 0d 0a 3c 70 73 66 3a 50 72 69 6e 74 54 69 ?>..<psf:PrintTi
(skipped)
00004c20 50 72 69 6e 74 54 69 63 6b 65 74 3e 0d 0a
                                                      PrintTicket>..
00 00 00 00 -> InterfaceId = 0x00000000
00 00 00 00 -> MessageId = 0x00000000
04 01 00 00 \rightarrow DEVMODE TO PRINT TKT REQ = 0x104
48 1f 00 00 -> cbDevmodeIn = 0x1f48
           -> pDevmodeIn (variable size=0x1f48)
(continuing at offset 0x00001f58)
d2 2c 00 00 -> XML DOCUMENT:cbXMLSize = 0x2cd2
           -> XML DOCUMENT:XMLDocument (variable size=0x2cd2)
(10) Client Devmode to Print Ticket Response
ChannelName = TSVCTKT, 15431, client to server
00000000 00 00 00 00 00 00 00 00 00 36 3c 00 00 3c 3f 78 ......6<...<?x
00000010 6d 6c 20 76 65 72 73 69 6f 6e 3d 22 31 2e 30 22 ml version="1.0"
00000020 20 65 6e 63 6f 64 69 6e 67 3d 22 55 54 46 2d 38 encoding="UTF-8
00000030 22 3f 3e 0d 0a 3c 70 73 66 3a 50 72 69 6e 74 54 "?>..<psf:PrintT
(skipped)
00003c30 2f 70 73 66 3a 50 72 69 6e 74 54 69 63 6b 65 74 /psf:PrintTicket
00003c40 3e 0d 0a 00 00 00 00
00 00 00 00 -> InterfaceId = 0 \times 000000000
00 00 00 00 -> MessageId = 0 \times 000000000
          -> is null flag = 0 (not null)
36 3c 00 00 \rightarrow XML DOCUMENT:cbXMLSize = 0x3c36
           -> XML DOCUMENT:XMLDocument (variable size=0x3c36)
00 00 00 00 -> Result = S OK
(11) Server Get Device Capability Request
ChannelName = XPSRD, 22, server to client
00000000 00 00 00 00 00 00 00 00 04 01 00 00 00 00 00 ......
00000010 0b 00 00 00 00 00
00 00 00 00 -> InterfaceId = 0 \times 000000000
00 00 00 00 -> MessageId = 0x00000000
04 01 00 00 \rightarrow GET DEVICE CAP REQ = 0x104
00 00 00 00 -> cbDevmodeIn = 0
           -> DevmodeIn (variable size=0)
0b 00
           -> DeviceCap
00 00 00 00 -> InputBufferSize = 0
(12) Client Get Device Capability Response
ChannelName = XPSRD, 20, client to server
00000010 00 00 00 00
00 00 00 00 -> InterfaceId = 0x00000000
00 00 00 00 -> MessageId = 0 \times 000000000
00 06 00 00 -> ReturnValue = 0x600
00 00 00 00 -> cbOutputBufferSize = 0
```

Remote Desktop Protocol: XML Paper Specification (XPS) Print Virtual Channel Extension

Copyright © 2014 Microsoft Corporation.

-> OutputBuffer (variable size=0) 00 00 00 00 -> Result = S\_OK

# **5** Security

### **5.1 Security Considerations for Implementers**

There are no security considerations for the Remote Desktop Protocol: XPS Print Virtual Channel Extension messages because all traffic is secured by the underlying RDP core protocol. An overview of the implemented security-related mechanisms is as specified in <a href="MS-RDPBCGR">[MS-RDPBCGR]</a> section 5.

### **5.2 Index of Security Parameters**

None.

## 6 Appendix A: Product Behavior

The information in this specification is applicable to the following Microsoft products or supplemental software. References to product versions include released service packs:

- Windows Vista operating system with Service Pack 1 (SP1)
- Windows Server 2008 operating system
- Windows 7 operating system
- Windows Server 2008 R2 operating system
- Windows 8 operating system
- Windows Server 2012 operating system
- Windows 8.1 operating system
- Windows Server 2012 R2 operating system

Exceptions, if any, are noted below. If a service pack or Quick Fix Engineering (QFE) number appears with the product version, behavior changed in that service pack or QFE. The new behavior also applies to subsequent service packs of the product unless otherwise specified. If a product edition appears with the product version, behavior is different in that product edition.

Unless otherwise specified, any statement of optional behavior in this specification that is prescribed using the terms SHOULD or SHOULD NOT implies product behavior in accordance with the SHOULD or SHOULD NOT prescription. Unless otherwise specified, the term MAY implies that the product does not follow the prescription.

<1> Section 3.1.2: This timer is implemented only in Windows 8 and Windows 8.1.

<2> Section 3.1.5.1: In the Windows implementation of this protocol, an invalid packet always results in a dropped connection. This maintains protocol integrity and protects it from malicious attack.

7	7 Change Tracking				
	No table of changes is available. The document is either new or has had no changes since its last release.				

# 8 Index

A	local events ( <u>section 3.1.7</u> 59, <u>section 3.2.7</u> 66) message processing ( <u>section 3.1.5</u> 58, <u>section</u>
Abstract data model	<u>3.2.5</u> 60)
client ( <u>section 3.1.1</u> 57, <u>section 3.2.1</u> 59)	Printer Driver interface ( <u>section 3.2.5.3</u> 62,
server ( <u>section 3.1.1</u> 57, <u>section 3.3.1</u> 66)	<u>section 3.3.5.2</u> 69)
Applicability 20	Printer Ticket interface (section 3.2.5.2 60,
Async Document Properties Request 65	<u>section 3.3.5.1</u> 67)
Async Document Properties Response 65 ASYNC DOC PROPS REQ 71	sequencing rules (section 3.1.5 58, section 3.2.5 60)
ASYNC DOC PROPS REQ packet 50	timer events ( <u>section 3.1.6</u> 59, <u>section 3.2.6</u> 66)
ASYNC DOC PROPS RSP 72	timers (section 3.1.2 58, section 3.2.2 59)
ASYNC DOC PROPS RSP packet 51	ClientPrinterId 57
ASYNC_PRINTER_PROPS_REQ (section	CONVERT_DEVMODE_REQ (section 3.2.5.3.2.3 63,
3.2.5.3.3.1.1 64, section 3.2.5.3.3.1.5 65,	section 3.3.5.2.2.3 69)
section 3.3.5.2.3.1.1 71)	CONVERT DEVMODE REQ packet 39
ASYNC PRINTER PROPS REQ packet 47	CONVERT_DEVMODE_RSP (section 3.2.5.3.2.4 63,
ASYNC_PRINTER_PROPS_RSP (section	section 3.3.5.2.2.4 70)
3.2.5.3.3.1.2 64, section 3.2.5.3.3.1.6 65,	CONVERT DEVMODE RSP packet 40
section 3.3.5.2.3.1.2 71)	_
ASYNC PRINTER PROPS RSP packet 48	D
В	Data model - abstract
	client ( <u>section 3.1.1</u> 57, <u>section 3.2.1</u> 59)
BIND_PRINTER_REQ (section 3.2.5.2.1.3 60,	server ( <u>section 3.1.1</u> 57, <u>section 3.3.1</u> 66)
section 3.3.5.1.1.3 67)	DEVMODE_TO_PRINT_TKT_REQ (section
BIND PRINTER REO packet 27	3.2.5.2.2.5 61, section 3.3.5.1.2.5 68)
BIND_PRINTER_RSP (section 3.2.5.2.1.4 61,	DEVMODE TO PRINT TKT REQ packet 31
section 3.3.5.1.1.4 67)	DEVMODE TO PRINT TKT RSP 68
BIND PRINTER RSP packet 28	DEVMODE TO PRINT TKT RSP packet 32
DIND PRINTER RSP packet 20	DOC_PROPERTIES_REQ (section 3.2.5.3.2.7 63,
C	section 3.3.5.2.2.7 70)
C	
Canaal Asyma Desument Preparties Desugat CC	DOC_PROPERTIES_RSP (section 3.2.5.3.2.8 64,
Cancel Async Document Properties Request 66	
CANCEL ASYNC DOC PROPS REQ 72	section 3.3.5.2.2.8 70)
CANCEL ASYNC DOC PROPS REQ packet 53	DOC PROPERTIES RSP packet 43
CANCEL_ASYNC_DOC_PROPS_RSP (section	DOC PROPS CALLBACK REQ 72
3.2.5.3.3.2.6 66, section 3.3.5.2.3.2.6 72)	DOC PROPS CALLBACK REQ packet 51
CANCEL ASYNC DOC PROPS RSP packet 53	DOC_PROPS_CALLBACK_RSP (section 3.2.5.3.3.2.4
CANCEL ASYNC PRINTER PROPS REQ 71	65, <u>section 3.3.5.2.3.2.4</u> 72)
CANCEL ASYNC PRINTER PROPS REQ packet 49	DOC PROPS CALLBACK RSP packet 52
CANCEL ASYNC PRINTER PROPS RSP 71	Document Properties Callback Request 65
CANCEL ASYNC PRINTER PROPS RSP packet 49	Document properties UI (section 2.2.4.3.2 50,
<u>Capability negotiation</u> 20	section 3.2.5.3.3.2 65, section 3.3.5.2.3.2 71)
Capability negotiation messages	
Printer Driver interface (section 1.3.2.3.2 17,	E
section 2.2.4.2 38, section 3.2.5.3.2 63,	
section 3.3.5.2.2 69)	Examples 74
Printer Ticket interface ( <u>section 1.3.2.2.2</u> 15,	
section 2.2.3.2 29, section 3.2.5.2.2 61,	F
section 3.3.5.1.2 67)	
Change tracking 89	Fields - vendor-extensible 20
Client	FunctionId 57
abstract data model (section 3.1.1 57, section	
3.2.1 59)	G
higher-layer triggered events (section 3.1.4 58,	
section 3.2.4 60)	GET_ALL_DEV_CAPS_REQ (section 3.2.5.3.2.1 63,
initialization (section 3.1.3 58, section 3.2.3 60)	section 3.3.5.2.2.1 69)
interface manipulation (section 3.1.5.2 59,	GET ALL DEV CAPS REO packet 38
	GET THE DEVICTION REQ PACKET 30
<u>section 3.2.5.1</u> 60)	

GET_ALL_DEV_CAPS_RSP (section 3.2.5.3.2.2 63, section 3.3.5.2.2.2 69)	М
GET ALL DEV CAPS RSP packet 38 GET_DEVICE_CAP_REQ (section 3.2.5.3.2.5 63, section 3.3.5.2.2.5 70)	Message processing client (section 3.1.5 58, section 3.2.5 60)
GET_DEVICE_CAP_REQ_packet 41 GET_DEVICE_CAP_RSP (section 3.2.5.3.2.6 63,	server ( <u>section 3.1.5</u> 58, <u>section 3.3.5</u> 67) <u>MessageId</u> 57  Messages
section 3.3.5.2.2.6 70)  GET DEVICE CAP RSP packet 42  GET_SUPPORTED_VERSIONS_REQ (section	interface manipulation 24 Printer Driver interface 36 Printer Ticket interface 26
3.2.5.2.1.1 60, section 3.3.5.1.1.1 67) GET SUPPORTED VERSIONS REQ packet 26	syntax 22 transport 22
GET_SUPPORTED_VERSIONS_RSP (section 3.2.5.2.1.2 60, section 3.3.5.1.1.2 67) GET_SUPPORTED_VERSIONS_RSP_packet 27	MOVE_DOC_PROPERTIES_REQ (section 3.2.5.3.3.3 66, section 3.3.5.2.3.3 72) MOVE_DOC_PROPERTIES_REQ_packet_53
Glossary 11  H	MOVE_DOC_PROPERTIES_RSP (section 3.2.5.3.3.4 66, section 3.3.5.2.3.4 72) MOVE_DOC_PROPERTIES_RSP packet_54
Higher-layer triggered events	MXDC_GETPDEV_ADJUSTMENT_REQ ( <u>section</u> 3.2.5.3.2.9 64, <u>section</u> 3.3.5.2.2.9 70)
client ( <u>section 3.1.4</u> 58, <u>section 3.2.4</u> 60) server ( <u>section 3.1.4</u> 58, <u>section 3.3.4</u> 66)	MXDC GETPDEV ADJUSTMENT REQ packet 45 MXDC_GETPDEV_ADJUSTMENT_RSP (section 3.2.5.3.2.10 64, section 3.3.5.2.2.10 70)
I	MXDC GETPDEV ADJUSTMENT RSP packet 46
<u>IFACE RELEASE packet</u> 25 <u>Implementers - security considerations</u> 87 Informative references 12	Normative references 12
INIT_PRINTER_REQ ( <u>section 3.2.5.3.1.1</u> 62, <u>section</u> 3.3.5.2.1.1 69)	0
INIT_PRINTER_REQ_packet 37 INIT_PRINTER_RSP (section 3.2.5.3.1.2 62, section 3.3.5.2.1.2 69)	Overview 13
INIT PRINTER RSP packet 37 Initialization	P
client ( <u>section 3.1.3</u> 58, <u>section 3.2.3</u> 60) server ( <u>section 3.1.3</u> 58, <u>section 3.3.3</u> 66)	Parameters - security 87 Preconditions 20
Initialization messages Printer Driver interface (section 1.3.2.3.1 17,	Prerequisites 20 PRINT_CAPS_FROM_PRINT_TKT_REQ (section
<u>section 2.2.4.1</u> 37, <u>section 3.2.5.3.1</u> 62, <u>section 3.3.5.2.1</u> 69)	3.2.5.2.2.9 62, section 3.3.5.1.2.9 68) PRINT CAPS FROM PRINT TKT REQ packet 34
Printer Ticket interface ( <u>section 1.3.2.2.1</u> 15, <u>section 2.2.3.1</u> 26, <u>section 3.2.5.2.1</u> 60, <u>section 3.3.5.1.1</u> 67)	PRINT_CAPS_FROM_PRINT_TKT_RSP (section 3.2.5.2.2.10 62, section 3.3.5.1.2.10 68) PRINT_CAPS_FROM_PRINT_TKT_RSP packet 34
Interface manipulation client (section 3.1.5.2 59, section 3.2.5.1 60)	PRINT CAPS REQ 68 PRINT CAPS REQ packet 33
messages 24 overview 14 server 59	PRINT CAPS RSP 68 PRINT CAPS RSP packet 33 PRINT TICT TO DEVIMODE REG (costion)
Interface Query ( <u>section 1.3.2.1.1</u> 14, <u>section</u> 2.2.2.1 24, <u>section 3.1.5.2.1</u> 59, <u>section</u>	PRINT_TKT_TO_DEVMODE_REQ (section 3.2.5.2.2.3 61, section 3.3.5.1.2.3 68) PRINT_TKT_TO_DEVMODE_REQ_packet 30
3.2.5.1.1 60) Interface Release (section 1.3.2.1.2 14, section 3.1.5.2.2 59)	PRINT_TKT_TO_DEVMODE_RSP (section 3.2.5.2.2.4 61, section 3.3.5.1.2.4 68) PRINT_TKT_TO_DEVMODE_RSP packet 31
InterfaceId 57 Introduction 11	Printer Driver interface capability negotiation messages (section
L	1.3.2.3.2 17, section 2.2.4.2 38, section 3.2.5.3.2 63, section 3.3.5.2.2 69) client (section 3.2.5.3 62, section 3.3.5.2 69)
Local events client ( <u>section 3.1.7</u> 59, <u>section 3.2.7</u> 66) server ( <u>section 3.1.7</u> 59, <u>section 3.3.7</u> 73)	initialization messages (section 1.3.2.3.1 17, section 2.2.4.1 37, section 3.2.5.3.1 62, section 3.3.5.2.1 69)
35. 16. ( <u>3666011 3.11.7</u> 33) <u>36661011 3.3.7</u> 73)	<u>30001011 3.3.3.2.1</u> 03)

messages 36 overview 15	sequencing rules ( <u>section 3.1.5</u> 58, <u>section 3.3.5</u> 67)
user interface messages (section 1.3.2.3.3 18,	timer events ( <u>section 3.1.6</u> 59, <u>section 3.3.6</u> 72)
section 2.2.4.3 46, section 3.2.5.3.3 64,	timers ( <u>section 3.1.2</u> 58, <u>section 3.3.2</u> 66)
section 3.3.5.2.3 71)	Shared message header 58
Printer Properties Callback Request 65	SHARED MSG HEADER packet 22
Printer Properties Callback Response 65	
	Standards assignments 21
Printer properties UI (section 2.2.4.3.1 47, section	<u>Syntax - message</u> 22
3.2.5.3.3.1 64, section 3.3.5.2.3.1 71)	
Printer Ticket interface	T
capability negotiation messages (section	
1.3.2.2.2 15, section 2.2.3.2 29, section	Timer events
3.2.5.2.2 61, section 3.3.5.1.2 67)	client ( <u>section 3.1.6</u> 59, <u>section 3.2.6</u> 66)
client (section 3.2.5.2 60, section 3.3.5.1 67)	server ( <u>section 3.1.6</u> 59, <u>section 3.3.6</u> 72)
initialization messages (section 1.3.2.2.1 15,	Timers
<u>section 2.2.3.1</u> 26, <u>section 3.2.5.2.1</u> 60,	client ( <u>section 3.1.2</u> 58, <u>section 3.2.2</u> 59)
section 3.3.5.1.1 67)	server ( <u>section 3.1.2</u> 58, <u>section 3.3.2</u> 66)
<u>messages</u> 26	Tracking changes 89
overview 15	<u>Transport - message</u> 22
PRINTER PROPS CALLBACK REQ 71	Triggered events - higher-layer
PRINTER PROPS CALLBACK REQ packet 48	client ( <u>section 3.1.4</u> 58, <u>section 3.2.4</u> 60)
PRINTER PROPS CALLBACK RSP 71	server ( <u>section 3.1.4</u> 58, <u>section 3.3.4</u> 66)
PRINTER PROPS CALLBACK RSP packet 49	TSDEVICE CAPABILITIES packet 55
PrintTicket (section 3.2.5.2.2.6 61, section	TSPRINTER PROPERTY packet 56
3.2.5.2.2.7 61, section 3.2.5.2.2.8 62)	
Product behavior 88	U
Q	User interface messages
Y	document properties 50
QI REQ packet 24	Printer Driver interface (section 1.3.2.3.3 18,
QI_RSP packet 25	section 2.2.4.3 46, section 3.2.5.3.3 64,
QUERY_DEV_NS_REQ (section 3.2.5.2.2.1 61,	section 3.3.5.2.3 71)
section 3.3.5.1.2.1 67)	printer properties 47
<b>QUERY DEV NS REQ packet 29</b>	
QUERY_DEV_NS_RSP ( <u>section 3.2.5.2.2.2</u> 61,	V
section 3.3.5.1.2.2 67)	
QUERY DEV NS RSP packet 29	VALIDATE_PRINT_TKT_REQ (section 3.2.5.2.2.11
	62, <u>section 3.3.5.1.2.11</u> 68)
R	VALIDATE PRINT TKT REQ packet 35
••	VALIDATE_PRINT_TKT_RSP (section 3.2.5.2.2.12
References	62, section 3.3.5.1.2.12 69)
	VALIDATE PRINT TKT RSP packet 36
informative 12	
normative 12	<u>Vendor-extensible fields</u> 20
Relationship to other protocols 19	Versioning 20
_	•
S	X
Security 87	XML Paper Specification (XPS) overview 14
Sequencing rules	XML DOCUMENT packet 54
client ( <u>section 3.1.5</u> 58, <u>section 3.2.5</u> 60)	· · · · · · · · · · · · · · · · · · ·
server ( <u>section 3.1.5</u> 58, <u>section 3.3.5</u> 67)	
Server	
abstract data model (section 3.1.1 57, section	
· · · · · · · · · · · · · · · · · · ·	
3.3.1 66)	
higher-layer triggered events (section 3.1.4 58,	
<u>section 3.3.4</u> 66)	
initialization (section 3.1.3 58, section 3.3.3 66)	
interface manipulation 59	
local events (section 3.1.7 59, section 3.3.7 73)	
message processing (section 3.1.5 58, section	
3.3.5 67)	
<u>5.5.5</u> 97 j	