# [MS-GPEF]: Group Policy: Encrypting File System Extension

#### **Intellectual Property Rights Notice for Open Specifications Documentation**

- Technical Documentation. Microsoft publishes Open Specifications documentation for protocols, file formats, languages, standards as well as overviews of the interaction among each of these technologies.
- **Copyrights.** This documentation is covered by Microsoft copyrights. Regardless of any other terms that are contained in the terms of use for the Microsoft website that hosts this documentation, you may make copies of it in order to develop implementations of the technologies described in the Open Specifications and may distribute portions of it in your implementations using these technologies or your documentation as necessary to properly document the implementation. You may also distribute in your implementation, with or without modification, any schema, IDL's, or code samples that are included in the Open Specifications.
- No Trade Secrets. Microsoft does not claim any trade secret rights in this documentation.
- Patents. Microsoft has patents that may cover your implementations of the technologies described in the Open Specifications. Neither this notice nor Microsoft's delivery of the documentation grants any licenses under those or any other Microsoft patents. However, a given Open Specification may be covered by Microsoft's Open Specification Promise (available here: <a href="http://www.microsoft.com/interop/osp">http://www.microsoft.com/interop/osp</a>) or the Community Promise (available here: <a href="http://www.microsoft.com/interop/cp/default.mspx">http://www.microsoft.com/interop/cp/default.mspx</a>). If you would prefer a written license, or if the technologies described in the Open Specifications are not covered by the Open Specifications Promise or Community Promise, as applicable, patent licenses are available by contacting iplg@microsoft.com.
- **Trademarks.** The names of companies and products contained in this documentation may be covered by trademarks or similar intellectual property rights. This notice does not grant any licenses under those rights.
- Fictitious Names. The example companies, organizations, products, domain names, e-mail addresses, logos, people, places, and events depicted in this documentation are fictitious. No association with any real company, organization, product, domain name, email address, logo, person, place, or event is intended or should be inferred.

**Reservation of Rights.** All other rights are reserved, and this notice does not grant any rights other than specifically described above, whether by implication, estoppel, or otherwise.

**Tools.** The Open Specifications do not require the use of Microsoft programming tools or programming environments in order for you to develop an implementation. If you have access to Microsoft programming tools and environments you are free to take advantage of them. Certain Open Specifications are intended for use in conjunction with publicly available standard specifications and network programming art, and assumes that the reader either is familiar with the aforementioned material or has immediate access to it.

[MS-GPEF] — v20110204 Group Policy: Encrypting File System Extension

Copyright © 2011 Microsoft Corporation.

# **Revision Summary**

Date	Revision History	Revision Class	Comments
11/19/2010	1.0	New	Released new document.
01/07/2011	1.0	No change	No changes to the meaning, language, or formatting of the technical content.
02/11/2011	2.0	Major	Significantly changed the technical content.

[MS-GPEF] — v20110204 Group Policy: Encrypting File System Extension

Copyright © 2011 Microsoft Corporation.

# Contents

1	Introduction	5
	1.1 Glossary	
	1.2 References	
	1.2.1 Normative References	
	1.2.2 Informative References	
	1.3 Overview	
	1.3.1 Background	
	1.3.2 EFS Group Policy Extension Overview	
	1.4 Relationship to Other Protocols	
	1.5 Prerequisites/Preconditions	
	1.6 Applicability Statement	
	1.7 Versioning and Capability Negotiation	
	1.8 Vendor-Extensible Fields	
	1.9 Standards Assignments	9
2	Messages	10
	2.1 Transport	
	2.2 Message Syntax	
	2.2.1 EFS Recovery Policy	
	2.2.1.1 Recovery Agent Certificate	
	2.2.1.1.1 Certificate BLOB	
	2.2.1.1.1.1 Certificate BLOB Properties	
	2.2.1.1.1.1.1 KEY_PROV_INFO	
	2.2.1.1.1.2 Certificate BLOB Encoding	
	2.2.1.2 EfsBlob Value	15
	2.2.1.2.1 EfsBlob	15
	2.2.1.2.2 EfsKey	
	2.2.2 EFS Enabled Status	
	2.2.3 EFS Additional Options	
	2.2.4 EFS Cache Timeout	
	2.2.5 EFS User Template Name	
	2.2.6 EFS RSA Self-Signed Certificate Key Length	
	2.2.7 EFS ECC Self-Signed Certificate Algorithm Identifier	19
З	Protocol Details	20
	3.1 Administrative Plug-in Details	20
	3.1.1 Abstract Data Model	
	3.1.2 Timers	
	3.1.3 Initialization	
	3.1.4 Higher-Layer Triggered Events	
	3.1.5 Processing Events and Sequencing Rules	
	3.1.6 Timer Events	
	3.1.7 Other Local Events	
	3.2 Client Details	
	3.2.1 Abstract Data Model	
	3.2.2 Timers	22
	3.2.3 Initialization	
	3.2.4 Higher-Layer Triggered Events	22
	3.2.5 Processing Events and Sequencing Rules	22
	3.2.5.1 Receiving Updated Policy	22

[MS-GPEF] — v20110204 Group Policy: Encrypting File System Extension

	3.2.6 Timer Events	
	3.2.7 Other Local Events	
4	Protocol Examples	24
5	Security	
-	5.1 Security Considerations for Implementers	
	5.2 Index of Security Parameters	
6	Appendix A: Product Behavior	27
7	Change Tracking	29
8	Index	32

Copyright © 2011 Microsoft Corporation.

# **1** Introduction

The Group Policy: Encrypting File System Extension uses <u>Group Policy: Core Protocol Specification</u> to allow remote administrative configuration of the **Encrypting File System (EFS)**.

# 1.1 Glossary

The following terms are defined in [MS-GLOS]:

**Active Directory** certificate certification authority (CA) or certificate authority certificate template client-side extension GUID (CSE GUID) common name (CN) computer-scoped Group Policy object path data recovery agent (DRA) domain domain controller (DC) elliptic curve cryptography (ECC) **Encrypting File System (EFS)** globally unique identifier (GUID) Lightweight Directory Access Protocol (LDAP) NT file system (NTFS) page file or paging file registry registry policy file **Rivest-Shamir-Adleman (RSA)** security identifier (SID) self-signed certificate share smart card tool extension GUID or administrative plug-in GUID Unicode universally unique identifier (UUID) X.509

The following terms are specific to this document:

**MAY, SHOULD, MUST, SHOULD NOT, MUST NOT:** These terms (in all caps) are used as described in [RFC2119]. All statements of optional behavior use either MAY, SHOULD, or SHOULD NOT.

# 1.2 References

## **1.2.1** Normative References

We conduct frequent surveys of the normative references to assure their continued availability. If you have any issue with finding a normative reference, please contact <u>dochelp@microsoft.com</u>. We will assist you in finding the relevant information. Please check the archive site, <u>http://msdn2.microsoft.com/en-us/library/E4BD6494-06AD-4aed-9823-445E921C9624</u>, as an additional source.

[MS-GPEF] — v20110204 Group Policy: Encrypting File System Extension

Copyright © 2011 Microsoft Corporation.

[MS-DTYP] Microsoft Corporation, "<u>Windows Data Types</u>", January 2007.

[MS-EFSR] Microsoft Corporation, "<u>Encrypting File System Remote (EFSRPC) Protocol Specification</u>", July 2006.

[MS-GPOL] Microsoft Corporation, "Group Policy: Core Protocol Specification", June 2007.

[MS-GPREG] Microsoft Corporation, "Group Policy: Registry Extension Encoding", July 2006.

[NSA] National Security Agency "NSA Suite B Cryptography", November 2009, http://www.nsa.gov/ia/programs/suiteb\_cryptography/index.shtml

[RFC2119] Bradner, S., "Key words for use in RFCs to Indicate Requirement Levels", BCP 14, RFC 2119, March 1997, <u>http://www.ietf.org/rfc/rfc2119.txt</u>

[RFC5280] Cooper, D., Santesson, S., Farrell, S., et al., "Internet X.509 Public Key Infrastructure Certificate and Certificate Revocation List (CRL) Profile", RFC 5280, May 2008, http://www.ietf.org/rfc/rfc5280.txt

#### 1.2.2 Informative References

[MS-GLOS] Microsoft Corporation, "Windows Protocols Master Glossary", March 2007.

[MS-LSAD] Microsoft Corporation, "Local Security Authority (Domain Policy) Remote Protocol Specification", July 2006.

#### 1.3 Overview

Encrypting File System (EFS) is a capability of the **New Technology File System (NTFS)**. It encrypts files stored on disk in a manner transparent to users and applications. Each user of EFS is associated with a key pair of a public key cryptography system. In addition, administrators may configure **data recovery agents (DRAs)**, which are logical entities, each associated with its own key pair. When EFS encrypts a file, it randomly generates a symmetric key that is used to encrypt the file data. It then encrypts a copy of this key with the public key of each user and with the public key of each DRA that is authorized to access the file, and stores these in the file metadata. When a user with access to one of the corresponding private keys tries to open such a file, NTFS automatically invokes EFS functionality to extract the symmetric key from the file metadata and decrypt the file data on the fly.

The behavior of EFS can be controlled through Group Policy. This mechanism may be used by an administrator to enable or disable EFS, or to enforce policies such as those related to key management or data recovery. All EFS policies are machine-specific, meaning that all users on a given machine will have the same policy applied to them.

#### 1.3.1 Background

The <u>Group Policy: Core Protocol Specification</u>, as specified in [MS-GPOL], allows clients to discover and retrieve policy settings created by administrators of a **domain**. These settings are persisted within Group Policy objects (GPOs), which are assigned to policy target accounts in **Active Directory**. Policy target accounts are either computer accounts or user accounts in Active Directory. Each client uses the **Lightweight Directory Access Protocol (LDAP)** to determine which GPOs are applicable to it by consulting the Active Directory objects corresponding to its computer account and the user accounts of any users logging on to the client computer.

On each client, each GPO is interpreted and acted upon by software components known as clientside plug-ins. Each client-side plug-in is associated with a specific class of settings. The client-side

[MS-GPEF] — v20110204 Group Policy: Encrypting File System Extension

Copyright © 2011 Microsoft Corporation.

plug-ins that are responsible for a given GPO are specified by using an attribute on the GPO. This attribute specifies a list of **GUID** pairs. The first GUID of each pair is referred to as a **client-side extension (CSE GUID)**. The second GUID of each pair is referred to as a **tool extension GUID**.

For each GPO that is applicable to a client, the client consults the CSE GUIDs listed in the GPO to determine which client-side plug-ins on the client should handle the GPO. The client then invokes the client-side plug-ins to handle the GPO.

A client-side plug-in uses the contents of the GPO to retrieve and process settings specific to its class, in a manner specific to the plug-in.

## **1.3.2 EFS Group Policy Extension Overview**

EFS Group Policy settings are accessible from a GPO through the Group Policy: Encrypting File System Extension to the <u>Group Policy: Core Protocol Specification</u>. The extension provides a mechanism for administrative tools to obtain metadata about registry-based settings.

The process of configuring and applying the EFS Group Policy settings consists of the following steps:

 An administrator invokes a Group Policy administrative tool to administer a GPO through the Group Policy: Core Protocol Specification using the Policy Administration Protocol, as specified in [MS-GPOL] section 2.2.8. Through this protocol, the presence of the tool extension GUID for computer policy settings for the Group Policy: Encrypting File System Extension is retrieved, which indicates that the GPO contains Policy Settings that should be administered through the Policy Administration portion of the Group Policy: Encrypting File System Extension.

The administrative tool invokes a plug-in specific to the Group Policy: Encrypting File System Extension so that the administrator can administer the EFS settings, which results in the storage and retrieval of metadata inside a GPO on a GP server. This metadata describes configuration settings to be applied to a generic settings database (the **registry** in Microsoft Windows®) on a client that is affected by the GPO.

The administrator views the data and updates it as desired.

- 2. A client computer affected by that GPO is started (or is connected to the network, if this happens after the client starts), and the Group Policy: Core Protocol Specification is invoked by the client to retrieve Policy Settings from the GP server. As part of this processing, two GUIDs are read from the GPO: the registry extension's CSE GUID (as specified in [MS-GPREG] section 1.9) and the EFS extension's CSE GUID.
- 3. The presence of the registry extension's CSE GUID (as specified in <u>[MS-GPREG]</u> section 1.9) in the GPO instructs the client to invoke a registry extension plug-in component for policy application. This component parses the file of settings and saves them in the generic settings database (registry) on the local machine.
- 4. The presence of the EFS extension's CSE GUID in the GPO instructs the client to invoke an EFS extension plug-in component for policy application. This component is not required for the protocol and does not affect the operation of the protocol. Specifically, this component is intended to adjust the internal state of the EFS subsystem on the client, and it is not intended to participate in any network communication.
- 5. The EFS subsystem on the client recognizes that its configuration has been updated and takes the appropriate actions.

This document specifies the behavior of the administrative plug-in mentioned in step 1. The operation of the Group Policy: Core Protocol Specification in step 2 is specified in [MS-GPOL] section

[MS-GPEF] — v20110204 Group Policy: Encrypting File System Extension

Copyright © 2011 Microsoft Corporation.

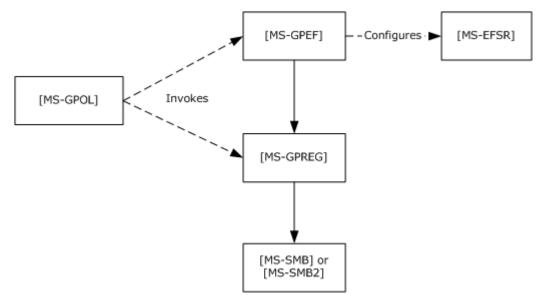
3.2. The process of retrieving the settings in step 3 is specified in [MS-GPREG] section 3.2. Step 4 and step 5 are specific to an implementation of EFS and are not specified.

## **1.4 Relationship to Other Protocols**

Group Policy: Encrypting File System Extension is invoked as an extension of the <u>Group Policy: Core</u> <u>Protocol Specification</u>. Group Policy: Encrypting File System Extension is only initiated as part of the Group Policy: Core Protocol Specification. The invocation of this (and of all Group Policy protocol extensions) is specified in <u>[MS-GPOL]</u> section 3. Group Policy: Encrypting File System Extension explicitly depends on all the protocols upon which the Group Policy: Core Protocol Specification depends.

Group Policy: Encrypting File System Extension also depends on the <u>Group Policy: Registry</u> <u>Extension Encoding</u> to retrieve settings from a GPO and to populate settings in the client registry. Group Policy: Encrypting File System Extension uses the Server Message Block (SMB) Protocol [MS-<u>SMB</u>] [MS-SMB2] as its underlying transport, as specified in [MS-SMB2].

Group Policy: Encrypting File System Extension configures settings that are used by the EFSRPC protocol. These settings are defined in [MS-EFSR] section 3.1.1.1.



#### Figure 1: Protocol relationship diagram

## **1.5** Prerequisites/Preconditions

The prerequisites for this extension are the same as those for the <u>Group Policy: Core Protocol</u> <u>Specification</u>.

In addition, the <u>Group Policy: Registry Extension Encoding</u> must be present on the client to retrieve the settings stored by the EFS Group Policy administrative plug-in.

# **1.6 Applicability Statement**

The Group Policy: Encrypting File System Extension is only applicable within the Group Policy framework and only when a number of client computers in a domain support EFS. The Group Policy:

[MS-GPEF] — v20110204 Group Policy: Encrypting File System Extension

Copyright © 2011 Microsoft Corporation.

Encrypting File System Extension is intended to be used to configure certain aspects of EFS behavior on such clients.

The Group Policy: Encrypting File System Extension is in a certain class of extensions that have only an administrative-side extension and no client-side extension. These extensions are data structures and are documented here for informative purposes only.

## 1.7 Versioning and Capability Negotiation

The Group Policy: Encrypting File System Extension does not provide versioning or capability negotiations.

All EFS Group Policy settings have unique definitions, and all implementations are required to support a base set of options. Thus, the only differences between implementations are in the sets of additional options supported. Due to the nature of the Group Policy configuration store used for EFS settings, a **domain controller (DC)** can store and maintain even those settings which its Group Policy: Encrypting File System Extension do not support.

In a heterogeneous environment, it is expected that some client computers will not recognize some settings specified here. A client will not be able to use the administrative plug-in to configure those settings that it does not support. However, the EFS administrative plug-in will neither modify nor destroy any settings it does not support.

## **1.8 Vendor-Extensible Fields**

The Group Policy: Encrypting File System Extension does not define any vendor-extensible fields.

## **1.9 Standards Assignments**

This protocol defines CSE GUID and tool extension GUID values as specified in [MS-GPOL] section 1.8. The assignments are as follows.

Parameter	Value
CSE GUID	{B1BE8D72-6EAC-11D2-A4EA-00C04F79F83A}
Tool extension GUID (computer policy settings)	{53D6AB1B-2488-11D1-A28C-00C04FB94F17}

# 2 Messages

# 2.1 Transport

The EFS Group Policy administrative plug-in uses the transport specified in [MS-GPOL] to read and modify settings in the central policy store. Specifically, it uses the Server Message Block (SMB) Protocol [MS-SMB] as the underlying transport for reading, updating, creating, and deleting EFS group policy settings. Information is retrieved from the policy store and written to the client's registry by the <u>Group Policy: Registry Extension Encoding</u> ([MS-GPREG] section 3.2) using the Server Message Block (SMB) Protocol as the underlying transport. The SMB version, capabilities, and authentication used for this connection are negotiated between the client and the server when the connection is established, as specified in [MS-SMB] and [MS-SMB2].

# 2.2 Message Syntax

The Group Policy: Encrypting File System Extension MUST use the message syntaxes as specified in [MS-GPOL] section 2.2 and [MS-GPREG] section 2.2. EFS Group Policy options are implemented as entries in the machine-specific Registry Policy file used by the Group Policy: Registry Extension Encoding. To support a given Group Policy option, the EFS administrative plug-in MUST provide a method to write and query the corresponding entry in the machine-specific Registry Policy file of the relevant GPO.

The following EFS Group Policy options are defined:

- EFS recovery policy
- EFS enabled status
- EFS additional options
- EFS user template name
- EFS self-signed **certificate** key length or algorithm identifier.

These are described in more detail in the following sections. Because all message processing is performed by the Group Policy: Core Protocol Specification, the following subsections merely specify the format of the corresponding entries in the machine-specific Registry Policy file. The intent of various settings is also described in the following sections; however, these settings are processed by the EFS subsystem in the client, and their descriptions here are only for informative purposes, not for normative purposes.

## 2.2.1 EFS Recovery Policy

This option MUST be supported by all implementations of the Group Policy: Encrypting File System Extensions.

When writing the EFS recovery policy, the administrative plug-in MUST configure the machinespecific Registry Policy file to create a registry key named

Software\Policies\Microsoft\SystemCertificates\EFS. This key MUST contain three subkeys, named Certificates, CRLs, and CTLs, respectively. The Certificates subkey MUST in turn contain zero or more subkeys, each of which represents the **X.509** certificate (as specified in [RFC5280]) of an EFS recovery agent. The format of these entries is specified in section 2.2.1.1. The CRLs and CTLs subkeys MUST be empty.

[MS-GPEF] — v20110204 Group Policy: Encrypting File System Extension

Copyright © 2011 Microsoft Corporation.

In addition to the previous information, the administrative plug-in MUST create an additional entry in the machine-specific Registry Policy file, which contains all the applicable EFS recovery agent certificates marshaled into a single value, as specified in section <u>2.2.1.2</u>.

# 2.2.1.1 Recovery Agent Certificate

A separate registry key MUST be created for each EFS recovery agent under the path Software\Policies\Microsoft\SystemCertificates\EFS\Certificates. The name of this key MUST be the 40-character string corresponding to the hexadecimal representation of the SHA-1 hash of the certificate (this quantity is sometimes referred to as the certificate "thumbprint"). This key MUST contain a single value of type REG\_BINARY. The name of this value MUST be "Blob". The format of this value (hereafter referred to as the certificate binary large object (BLOB)) is described in the following sections.

# 2.2.1.1.1 Certificate BLOB

The certificate BLOB MUST consist of zero or more certificate properties, followed by the encoded certificate. The format of the properties is specified in section 2.2.1.1.1.1. The format of the encoded certificate is specified in section 2.2.1.1.1.2.

# 2.2.1.1.1.1 Certificate BLOB Properties

Each property in the certificate BLOB structure MUST be formatted as follows.

0	1	2	3	4	5	6	7	8	9	1 0	1	2	3	4	5	6	7	8	9	2 0	1	2	3	4	5	6	7	8	9	3 0	1
														Pr	ope	rtyl	ID														
	Reserved																														
															Len	gth															
	Value (variable)																														

**PropertyID (4 bytes):** This field MUST identify the property whose value is contained in the **Value** field. It MUST be an unsigned 32-bit integer in little-endian format. Valid integer values are shown in the following table.

Value	Meaning
KEY_PROV_INFO 2	This property is used to provide hints regarding the handling of the certificate. Its format is specified later in this section.
SHA1_HASH 3	20-byte array representing the SHA-1 hash of the certificate.
MD5_HASH 4	16-byte array representing the MD5 hash of the certificate.

[MS-GPEF] — v20110204 Group Policy: Encrypting File System Extension

Copyright © 2011 Microsoft Corporation.

Value	Meaning
KEY_SPEC 6	Unsigned 32-bit integer in little-endian format. The only valid value is 1 (also referred to as AT_KEYEXCHANGE).
ENHKEY_USAGE 9	The value of the extended key usage extension on the certificate, in ASN.1 DER encoding. For more information, see [RFC5280] section 4.2.1.12.
FRIENDLY_NAME 11	A null-terminated <b>Unicode</b> string in UTF-16 encoding, representing the display name for the certificate.
DESCRIPTION 13	A null-terminated Unicode string in UTF-16 encoding, representing a brief description of the certificate.
SIGNATURE_HASH 15	A 20-byte array containing the SHA-1 hash of the certificate signature.
KEY_IDENTIFIER 20	A 20-byte array containing the SHA-1 hash of the certificate subject public key.
AUTO_ENROLL 21	A null-terminated Unicode string in UTF-16 encoding, containing the name or object identifier used for autoenrollment. This is present when the certificate was obtained through autoenrollment.
PUBKEY_ALG_PARA 22	The algorithm identifier for the public key contained in the certificate, in Distinguished Encoding Rules (DER) encoding. The structure of an X.509 certificate is defined by [RFC5280].
ISSUER_PUBLIC_KEY_MD5_HASH 24	A 16-byte array containing the MD5 hash of the public key associated with the private key used to sign the certificate.
SUBJECT_PUBLIC_KEY_MD5_HASH 25	A 16-byte array containing the MD5 hash of the public key contained in the certificate.
DATE_STAMP 27	A date stamp, in the form of an unsigned 64-bit integer in little-endian format representing the number of 100- nanosecond intervals since January 1, 1601.
ISSUER_SERIAL_NUMBER_MD5_HASH 28	A 16-byte array containing the MD5 hash of the <b>CA</b> signing certificate serial number.
SUBJECT_NAME_MD5_HASH 29	A 16-byte array containing the MD5 hash of the subject name in the certificate.

**Reserved (4 bytes):** Reserved. MUST be set to 0x01 0x00 0x00 0x00.

**Length (4 bytes):** This field MUST contain the length of the **Value** field in bytes. It MUST be an unsigned 32-bit number in little-endian format.

**Value (variable):** This field MUST contain the value of the specified property, in the format specified for the property associated with the table of possible values for PropertyID.

[MS-GPEF] — v20110204 Group Policy: Encrypting File System Extension

Copyright © 2011 Microsoft Corporation.

# 2.2.1.1.1.1.1 KEY\_PROV\_INFO

The value for the KEY\_PROV\_INFO property (if this property is present) MUST be in the following format.

0	1	2	3	4	5	6	7	8	9	1 0	1	2	3	4	5	6	7	8	9	2 0	1	2	3	4	5	6	7	8	9	3 0	1
					•							Of	fset	: to	Cor	ntaiı	ner	Nar	ne			•		•							
	Offset to Provider Name																														
	Provider Type																														
	Flags																														
														R	ese	rve	d														
	Key Specification																														
	Name Data (variable)																														

- **Offset to Container Name (4 bytes):** This MUST be set to the offset, in bytes, of the Container Name subfield of the **Name Data** field from the beginning of this structure. It MUST be an unsigned 32-bit integer in little-endian format.
- **Offset to Provider Name (4 bytes):** This MUST be set to the offset, in bytes, of the Provider Name subfield of the **Name Data** field from the beginning of this structure. It MUST be an unsigned 32-bit integer in little-endian format.
- **Provider Type (4 bytes):** This field indicates the class of cryptographic algorithm associated with the public key in the certificate. It MUST be set to the unsigned 32-bit number 0x00000001 (in little-endian format) to signify an RSA public key.
- Flags (4 bytes): This field SHOULD be set to zero, and its value MUST be ignored by the client.
- **Reserved (8 bytes):** This field is two rows total in the previous diagram and MUST be set to zero.
- **Key Specification (4 bytes):** This field indicates the cryptographic capabilities associated with the public key in the certificate. It MUST be set to the unsigned 32-bit number 0x00000001 (in little-endian format) to signify that the key is usable for both signature and encryption operations.
- Name Data (variable): This field MUST contain the following items, in any order, at the locations indicated by the respective Offset fields described earlier in this section. These items MUST be completely contained inside this field and MUST NOT overlap each other. There MUST be no unused areas within this field that span more than eight contiguous bytes. All

[MS-GPEF] — v20110204 Group Policy: Encrypting File System Extension

Copyright © 2011 Microsoft Corporation.

13 / 33

unused bytes within this field SHOULD be set to zero. Unused bytes MUST be ignored by the implementation.

0	1	2	3	4	5	6	7	8	9	1 0	1	2	3	4	5	6	7	8	9	2 0	1	2	3	4	5	6	7	8	9	3 0	1
	Container Name (variable)																														
	Provider Name (variable)																														

**Container Name (variable):** This MUST be a null-terminated Unicode string in UTF-16 encoding, representing a specific key container in the cryptographic service provider (CSP) referred to by the provider name.

**Provider Name (variable):** This MUST be a null-terminated Unicode string in UTF-16 encoding, representing the CSP associated with the public key contained in the certificate.

## 2.2.1.1.1.2 Certificate BLOB Encoding

The encoded certificate structure MUST be formatted as follows.

0	1	2	3	4	5	6	7	8	9	1 0	1	2	3	4	5	6	7	8	9	2 0	1	2	3	4	5	6	7	8	9	3 0	1
														R	lese	rve	d														
															Len	gth															
	Value (variable)																														

- **Length (4 bytes):** This field MUST contain the length of the **Value** field in bytes. It MUST be an unsigned 32-bit number in little-endian format.
- **Value (variable):** This field MUST contain the ASN.1 DER encoding of the X.509 certificate of the EFS Recovery Agent. The certificate MUST contain a public key for use with the RSA or ECC encryption algorithm. For more information, see [RFC5280].

[MS-GPEF] — v20110204 Group Policy: Encrypting File System Extension

Copyright © 2011 Microsoft Corporation.

# 2.2.1.2 EfsBlob Value

The <u>EfsBlob</u> entry MUST be represented in the machine-specific Registry Policy file as follows:

## Key: Software\Policies\Microsoft\SystemCertificates \EfsBlob

Value: "EfsBlob" or one of the special values as described in [MS-GPREG] section 3.2.5.1.

Type: REG\_BINARY.

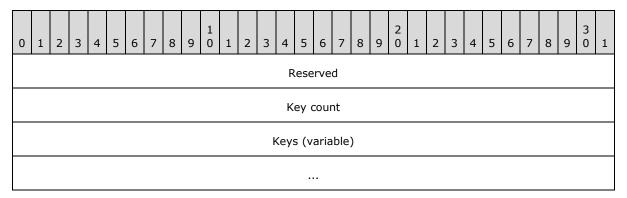
Size: Equal to size of the **Data** field.

Data: Specified in the next section.

The format of the EfsBlob entry is specified in section 2.2.1.2.1.

## 2.2.1.2.1 EfsBlob

The EfsBlob packet is a data structure that contains EFS Recovery Keys.



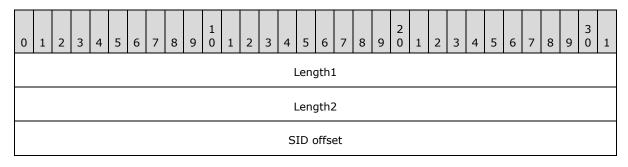
**Reserved (4 bytes):** Reserved array of bytes. MUST be set to 0x01 0x00 0x01 0x00, in that order.

**Key count (4 bytes):** Number of recovery keys included. This field MUST be greater than zero. This field MUST contain a 32-bit integer in little-endian format.

**Keys (variable):** This field MUST consist of one or more entries as specified in the **Key count** field, with each entry being formatted as described in section <u>2.2.1.2.2</u>.

# 2.2.1.2.2 EfsKey

The EfsKey packet contains an EFS key.



[MS-GPEF] — v20110204 Group Policy: Encrypting File System Extension

Copyright © 2011 Microsoft Corporation.

Reserved1
Certificate length
Certificate offset
Reserved2
SID (variable)
Certificate

- Length1 (4 bytes): This field MUST be equal to the length of the key structure in bytes, as measured from the beginning of the Length1 field to the end of the Certificate field. This field MUST be a 32-bit unsigned integer in little-endian format.
- Length2 (4 bytes): This field MUST be equal to the length of the key structure in bytes, as measured from the beginning of the Length2 field to the end of the Certificate field. This field MUST be a 32-bit unsigned integer in little-endian format. Note that the value of Length2 is always four bytes less than the value of Length1. This redundancy is due to historical reasons.
- **SID offset (4 bytes):** This field MUST be equal to the offset of the **SID** field in bytes, starting from the beginning of the **Length2** field. This field MUST be a 32-bit unsigned integer in little-endian format.
- **Reserved1 (4 bytes):** This field MUST be set to 0x02 0x00 0x00 0x00. This field MUST be a 32-bit unsigned integer in little-endian format.
- **Certificate length (4 bytes):** This field MUST be equal to the length of the **Certificate** field in bytes. This field MUST be a 32-bit unsigned integer in little-endian format.
- **Certificate offset (4 bytes):** This field MUST be equal to the offset of the **Certificate** field in bytes, starting from the beginning of the **Length2** field. This field MUST be a 32-bit unsigned integer in little-endian format.
- **Reserved2 (8 bytes):** All bits within this field SHOULD be set to zero. The client MUST ignore any nonzero values.
- **SID (variable):** (Optional field.) This field MAY<1> contain the security identifier (SID) of a valid user within the domain. When set to a nonzero value, this field is intended to be used as a hint indicating which user created the key, and it does not affect the protocol processing at either the client or the server, as specified in [MS-DTYP] section 2.4.2.
- **Certificate (4 bytes):** This field MUST contain the ASN.1 representation, in DER encoding, of an X.509 certificate from among the EFS recovery agent certificates described earlier.

[MS-GPEF] — v20110204 Group Policy: Encrypting File System Extension

Copyright © 2011 Microsoft Corporation.

## 2.2.2 EFS Enabled Status

#### Key: Software\Policies\Microsoft\Windows NT\CurrentVersion\EFS

Value: "EfsConfiguration" or one of the special values in [MS-GPREG] section 3.2.5.1.

Type: REG\_DWORD.

Size: Equal to size of the **Data** field.

Data: 0x00000000 (to enable EFS on the client) or 0x00000001 (to disable EFS on the client).

This option SHOULD $\leq 2>$  be supported by implementations of the Group Policy: Encrypting File System Extension. If an implementation chooses not to support this option, the administrative plug-in MUST NOT modify the Registry Policy entry described earlier.

## 2.2.3 EFS Additional Options

#### Key: Software\Policies\Microsoft\Windows NT\CurrentVersion\EFS

Value: "EfsOptions" or one of the special values in [MS-GPREG] section 3.2.5.1.

Type: REG\_DWORD.

Size: Equal to size of the **Data** field.

The registry value name "EfsOptions" may be replaced with one of the special values in [MS-GPREG] section 3.2.5.1.

Value	Meaning
0x00000001	EFS should attempt to encrypt the user's Documents folder and its contents.
0x00000002	When using a <b>smart card</b> to store the user's private key, EFS should derive a symmetric key from the private key, cache it in memory, and perform symmetric key operations with it instead of asymmetric key operations with the private and public keys on the smart card.
0x00000004	EFS should permit users to use public keys associated with <b>self-signed certificates</b> for encryption.
0x00000010	EFS should flush all per-user secrets and keying material from memory after an idle interval as specified in the EFS cache timeout option (see more later in this section). If this flag is supported by an implementation, that implementation MUST also support the cache timeout option described later.
0x00000020	For users that are logged on to the client interactively, EFS should flush all per-user secrets and keying material from memory whenever the user temporarily locks the session.
0×00000100	EFS should reject attempts by users to create encrypted files or to encrypt existing files using keys not stored on a smart card.
0x00000200	This setting is intended to be used as a hint to the client to enable encryption of the system <b>page file</b> .
0x00000400	EFS should remind users to back up their keys each time they change their EFS key.
0x00001000	EFS should disallow the use of <b>ECC</b> keys for user and recovery keys. This flag MUST NOT

Data: A 32-bit value consisting of the bitwise OR of zero or more of the following flags.

[MS-GPEF] — v20110204 Group Policy: Encrypting File System Extension

Copyright © 2011 Microsoft Corporation.

Value	Meaning
	be specified in combination with 0x00002000. If neither 0x00001000 nor 0x00002000 is specified, then both ECC and <b>RSA</b> keys are permitted.
0x00002000	EFS should require the use of ECC keys for user and recovery keys. This flag MUST NOT be specified in combination with 0x00001000. If neither 0x00001000 nor 0x00002000 is specified, then both ECC and RSA keys are permitted.

With the exception of flag 0x00000200, an implementation SHOULD $\leq 3 \geq$  support all the flags described in this section. An implementation MAY  $\leq 4 \geq$  support flag 0x00000200.

# 2.2.4 EFS Cache Timeout

The EFS cache timeout field is specified as follows:

#### Key: Software\Policies\Microsoft\Windows NT\CurrentVersion\EFS

Value: "CacheTimeout" or one of the special values in [MS-GPREG] section 3.2.5.1.

Type: REG\_DWORD.

Size: Equal to size of the **Data** field.

Data: This field is intended to be used in conjunction with a flag to flush the cache on timeout (specified earlier as 0x0000010). The implementation MUST either support both the **CacheTimeout** field AND the flag to flush the cache on timeout, or neither the **CacheTimeout** field nor the flag to flush the cache on timeout. This value MUST be expressed as a number of minutes.

## 2.2.5 EFS User Template Name

#### Key: Software\Policies\Microsoft\Windows NT\CurrentVersion\EFS

Value: "TemplateName" or one of the special values in [MS-GPREG] section 3.2.5.1.

Type: REG\_SZ.

Size: Equal to size of the Data field.

Data: A variable-length, null-terminated Unicode string. This setting specifies the common name (CN) of a certificate template, and is used by the EFS subsystem on the client for certificate enrollment requests. See section <u>3.2.5.1</u> and the corresponding section <u>3.1.4.1</u> of for details of how and when this field is used by the client.

Implementations MAY<u><5></u> choose to support this option.

#### 2.2.6 EFS RSA Self-Signed Certificate Key Length

#### Key: Software\Policies\Microsoft\Windows NT\CurrentVersion\EFS

Value: "RSAKeyLength" or one of the special values in [MS-GPREG] section 3.2.5.1.

Type: REG\_DWORD.

Size: Equal to size of the **Data** field.

Data: A 32-bit multiple of eight, representing the key length in bits.

Copyright © 2011 Microsoft Corporation.

This setting specifies the key length in bits that EFS must use when generating an RSA self-signed certificate. Such a certificate is generated when a user with no existing EFS keys attempts to create a new encrypted file or to convert an existing plain text file to encrypted form, and EFS fails to enroll the user for a suitable certificate from a certificate authority (CA).

Implementations MAY  $\leq 6 >$  choose to support this option. If this option is supported, the flag to disable self-signed certificates (defined as 0x00000004 in section 2.2.3) MUST be supported.

## 2.2.7 EFS ECC Self-Signed Certificate Algorithm Identifier

#### Key: Software\Policies\Microsoft\Windows NT\CurrentVersion\EFS

Value: "SuiteBAlgorithm" or one of the special values in [MS-GPREG] section 3.2.5.1.

Type: REG\_SZ.

Size: Equal to size of the **Data** field.

Data: A variable-length, null-terminated Unicode string. This setting specifies the algorithm that EFS must use when generating an ECC self-signed certificate. Such a certificate is generated when a user with no existing EFS keys attempts to create a new encrypted file or to convert an existing plain text file to encrypted form, and EFS fails to enroll the user for a suitable certificate from a certificate authority (CA).

Implementations MAY  $\leq 7>$  choose to support this option. If this option is supported, the flag to disable self-signed certificates (defined as 0x00000004 in section 2.2.3) MUST be supported.

Algorithm Identifier	Description
"ECDH_P256"	The 256-bit prime elliptic curve Diffie-Hellman key exchange algorithm.
"ECDH_P384"	The 384-bit prime elliptic curve Diffie-Hellman key exchange algorithm.
"ECDH_P521"	The 521-bit prime elliptic curve Diffie-Hellman Key exchange algorithm.

An implementation that supports this option MUST support the following identifiers.

# **3** Protocol Details

## 3.1 Administrative Plug-in Details

The administrative plug-in mediates between the user interface (UI) and a remote data store that contains the EFS policy settings. Its purpose is to receive EFS policy information from a UI and to write the EFS policy information to a remote data store.

# 3.1.1 Abstract Data Model

This section describes a conceptual model of possible data organization that an implementation maintains to participate in this protocol. The described organization is provided to facilitate the explanation of how the protocol behaves. This document does not mandate that implementations adhere to this model as long as their external behavior is consistent with that described in this document.

The EFS Group Policy administrative plug-in relies on a collection of settings specified in section 2.2 and stored as a Unicode configuration file ([MS-GPREG] section 2.2) at a remote storage location using the <u>Group Policy: Core Protocol Specification</u>. The administrative plug-in treats these settings merely as a collection of name-value pairs.

The EFS Group Policy administrative plug-in reads in these settings from the remote storage location and displays them to an administrator through a UI.

An administrator can then use the UI to make further configuration changes and the EFS Group Policy administrative plug-in will make corresponding changes to the name-value pairs stored in the aforementioned Unicode configuration file.

This conceptual data can be implemented using a variety of techniques. An implementation can implement such data using any method.  $\leq 8 \geq$ 

## 3.1.2 Timers

This protocol does not introduce any new timers.

## 3.1.3 Initialization

No additional initialization steps are needed.

## **3.1.4 Higher-Layer Triggered Events**

The EFS Group Policy administrative plug-in is invoked when an administrator launches the user interface for editing Group Policy settings. The plug-in displays the current settings to the administrator, and when the administrator requests a change in settings, it updates the stored configuration appropriately as specified in section <u>2.2</u>, after performing additional checks and actions as noted in this section.

When the administrator requests an update of the EFS recovery policy, the administrative plug-in MUST also create or update the EfsBlob entry as specified in section 2.2.1.

The administrative plug-in SHOULD $\leq 9>$  take measures in its UI to ensure that the user cannot unknowingly set the EFS user template name to an invalid value. If the implementation supports the flag requiring smart cards for EFS (specified in section 2.2.3) and if that option is configured to

[MS-GPEF] — v20110204 Group Policy: Encrypting File System Extension

Copyright © 2011 Microsoft Corporation.

require smart cards for EFS, the administrative plug-in SHOULD ensure that this template is compatible with smart cards.

Implementations SHOULD<10> prevent users from configuring very low values for the EFS selfsigned certificate key length (as specified in section 2.2.6), as short keys are insecure. Implementations MAY also restrict the maximum key length permitted.

#### 3.1.5 Processing Events and Sequencing Rules

The EFS Group Policy administrative plug-in reads extension-specific data from the remote storage location and will then pass that information to a UI to display the current settings to an administrator.

It will also write the extension-specific configuration data to the remote storage location if the administrator makes any changes to the existing configuration.

Any additional entries in the configuration data that do not pertain to the configuration options specified in section 2.2, or that are not supported by the particular implementation, MUST be ignored by the plug-in. The plug-in MUST NOT overwrite, delete, or otherwise modify any settings that it does not support.

The sequence of messages for retrieving and updating (including deleting) the policy settings is specified in [MS-GPREG] sections 3.1.5.3 and 3.1.5.4. The EFS Group Policy administrative plug-in queries and persists these settings in the "registry.pol" **registry policy file** under the **computer-scoped Group Policy object path**. No other policy files are accessed by this plugin. The plug-in MUST use the registry policy file format specified in [MS-GPREG] section 2.2.1 to query and update the policy entries described in section 2.2 in the "registry.pol" file.

## 3.1.6 Timer Events

This protocol does not introduce any new timers.

## 3.1.7 Other Local Events

The administrative plug-in MAY $\leq 11>$  use other events to populate the EFS policy, especially the recovery policy, to minimize the probability of data loss.

## 3.2 Client Details

Clients of this protocol consume the settings specified using the <u>administrative plug-in (section 3.1)</u>. These settings specify behavior for the EFS subsystem on the client. The client also provides a facility for higher-layer applications to bind a user to a certificate suitable for EFS.

## 3.2.1 Abstract Data Model

This section describes a conceptual model of possible data organization that an implementation maintains to participate in this protocol. The described organization is provided to facilitate the explanation of how the protocol behaves. This document does not mandate that implementations adhere to this model as long as their external behavior is consistent with that described in this document.

This protocol uses the model outlined in section <u>3.2.1.1</u> of [MS-GPREG] to store and retrieve settings on the client. Settings defined by the administrative plug-in <u>3.1</u> are populated to a persistent generic database on the client by methods described in [MS-GPREG]. The client then queries the database using the key and value names outlined in sections <u>2.2.1</u> - <u>2.2.7</u> to retrieve

[MS-GPEF] — v20110204 Group Policy: Encrypting File System Extension

the settings. Based on the data retrieved for these settings, the client modifies the internal state of the EFS subsystem to conform to the specified settings.

In addition to the collection of settings described above, public elements of the User-Certificate Binding ADM (exposed by <u>[MS-EFSR]</u> section 3.1.1.1) are directly accessed. The following public ADM elements are configured by the clients of [MS-GPEF]:

- **RequireV3Template** (exposed by <u>[MS-EFSR]</u> section 3.1.1.1)
- DisallowV3Template (exposed by <u>[MS-EFSR]</u> section 3.1.1.1)
- **RequireSmartCard** (exposed by <u>[MS-EFSR]</u> section 3.1.1.1)
- **TemplateName** (exposed by <u>[MS-EFSR]</u> section 3.1.1.1)

The listed elements are exposed by the ADM of [MS-EFSR], as specified in [MS-EFSR] section 3.1.1.1.

Public elements of the EFSRPC Server Control (exposed by [MS-EFSR] section 3.1.1.2) are also directly accessed. The following public ADM elements are configured by clients of [MS-GPEF]:

• **EfsDisabled** (exposed by [MS-EFSR] <u>3.1.1.2</u>)

The listed element is exposed by the ADM of [MS-EFSR], as specified in [MS-EFSR] section 3.1.1.2.

## 3.2.2 Timers

This protocol does not introduce any new timers.

#### 3.2.3 Initialization

No additional initialization steps are needed.

## 3.2.4 Higher-Layer Triggered Events

None.

## 3.2.5 Processing Events and Sequencing Rules

#### 3.2.5.1 Receiving Updated Policy

When a client of [MS-GPEF] receives an updated collection of settings via the model described in section <u>3.2.1.1</u> of [MS-GPREG], it directly accesses the public User-Certificate Binding ADM elements ([MS-EFSR] section 3.1.1.1) and configures them in the following way:

- RequireV3Template (Public): If the value of the EfsOptions field (section 2.2.3) is present in the client database and flag 0x00002000 is set, the client MUST set this value to True. Otherwise, this element is not modified.
- DisallowV3Template (Public): If the value of the EfsOptions field (section 2.2.3) is present in the client database and flag 0x00001000 is set, the client MUST set this value to True. Otherwise, this element is not modified.
- **RequireSmartCard (Public)**: If the value of the **EfsOptions** field (section 2.2.3) is present in the client database and flag 0x00000100 is set, the client MUST set this value to True. Otherwise, this element is not modified.

[MS-GPEF] — v20110204 Group Policy: Encrypting File System Extension

Copyright © 2011 Microsoft Corporation.

TemplateName (Public): If the value of the TemplateName field (section 2.2.5) is present in the client database, the client MUST use the value from the database to set the TemplateName (Public) User-Certificate Binding ADM element ([MS-EFSR] section 3.1.1.1). Otherwise, this element is not modified.

A client of [MS-GPEF] also directly accesses the public EFSRPC Server Control ADM elements ([MS-EFSR] section 3.1.1.2) and configures them in the following way:

**EfsDisabled (Public):** If the value of the **EfsConfiguration** field (section 2.2.3) is present in the client database and equal to 0x0000001, the client SHOULD set this value to true. A client implementation MAY<12> use an alternative mechanism for configuring the **EfsDisabled** public ADM element.

## 3.2.6 Timer Events

None.

## 3.2.7 Other Local Events

None.

[MS-GPEF] — v20110204 Group Policy: Encrypting File System Extension

Copyright © 2011 Microsoft Corporation.

# 4 Protocol Examples

In the following example, an administrator sets up a new domain and wants to enable EFS use on the computers in the domain. The client computers run an operating system whose EFS implementation contains a system process that is initialized at startup and terminated at shutdown.

First, the administrator installs and configures an operating system on a computer that is intended to function as the DC. After taking the necessary steps to designate the computer as a DC and creating a user account with administrative privileges over the new domain, the administrator restarts the machine and logs on as the newly created user. At this point, the administrative plug-in is triggered: a new public-private key pair is generated, a self-signed X.509 certificate is created containing the public key, with its enhanced key usage extension set to the value denoting File Recovery. This certificate is written to the Group Policy configuration store as specified in section 2.2.1. An EfsBlob entry is also created that contains this certificate.

The administrator then launches the user interface for the administrative plug-in, and sets the status of EFS to Enabled. This causes the following entry to be written to the machine-specific Registry Policy file of the relevant GPO.

#### Key: Software\Policies\Microsoft\Windows NT\CurrentVersion\EFS

Value: "EfsConfiguration".

Type: REG\_DWORD.

Size: Equal to size of the Data field.

Data: 0x00000000.

The administrator then adds client computers to this domain. The operating system used on these computers incorporates a long-running system process as part of its EFS implementation. This process monitors updates to Group Policy and reconfigures EFS accordingly when such an update is received. When a client computer is restarted for the first time after being added to the domain, it contacts the domain controller and reads Group Policy information as specified in [MS-GPOL]. As part of this process, a machine-specific registry policy file containing the following items is also downloaded:

- A set of values under the registry key, Software\Policies\Microsoft\SystemCertificates\EFS\Certificates, which represent the certificate created by the administrative plug-in as described earlier.
- The value EfsBlob under the registry key, Software\Policies\Microsoft\SystemCertificates, consisting of the certificate described earlier represented in the format specified in section <u>2.2.1</u>.
- The registry value EfsConfiguration described earlier.

The <u>Group Policy: Registry Extension Encoding</u> on the client parses this file and adds the configuration information to the machine's registry.

The EFS client-side extension plug-in is then invoked. This plug-in signals the long-running EFS system process that its Group Policy settings have changed. The EFS process then reads the EfsBlob, verifies that it is consistent with the values stored under the HKLM\Software\Policies\Microsoft\SystemCertificates\EFS\Certificates registry key, and copies the EfsBlob value into an internal buffer so it will be used from that point on by the EFS routines manipulating the EFS file metadata. It also sets an internal variable to signify that EFS is enabled.

[MS-GPEF] — v20110204 Group Policy: Encrypting File System Extension

Copyright © 2011 Microsoft Corporation.

When a user logs on to the client, the desktop environment is configured to expose user interface elements that allow them to use EFS functionality. The user creates a new directory, marks it as encrypted, and creates a new file within it. An EFS routine is called to generate the metadata for this new file. It generates a symmetric key for encrypting the file contents, encrypts one copy of it with the user's public key, and another copy with the recovery certificate contained in the EfsBlob value that it has stored internally. These two encrypted copies of the key are stored in the file's EFS metadata, which is then written to disk.

[MS-GPEF] — v20110204 Group Policy: Encrypting File System Extension

Copyright © 2011 Microsoft Corporation.

# **5** Security

# 5.1 Security Considerations for Implementers

The Group Policy: Encrypting File System Extension sets the EFS recovery policy on the client computer. This policy consists of one or more public keys contained in X.509 certificates. Anyone who possesses any one of the associated private keys has the ability to decrypt all files that are encrypted or modified by any user on the client while the policy is in effect. Therefore, it is extremely important that implementers provide a means of protecting the integrity of the recovery policy against tampering, especially during its transfer from server to client. Ideally, this should be provided as part of the transport for the <u>Group Policy: Core Protocol Specification</u>. The security method used is implementation-specific.

The Microsoft implementation of EFS uses RSA for public key cryptography. As of this writing, key sizes of 2,048 bits and higher are thought to provide adequate security for most applications. The EFS self-signed certificate key length option should support a large enough range of key sizes. Implementations should impose minimum limits on key length to ensure security.

The National Security Agency (NSA) has defined a set of cryptographic algorithms that are to be used for secure sharing of information. These algorithms are collectively referred to as "Suite B" ([NSA]). The Group Policy: Encrypting File System Extension includes settings that express use of Elliptic Curve Cryptography (ECC). Specifically, when option 0x00002000 is enabled in <u>EFS Addition Options (section 2.2.3)</u>, an implementation that supports this option is expected to enforce the use of ECC for user and recovery certificates. When this setting is enabled, the Microsoft Windows® implementation of EFS restricts the algorithms allowed for new user and recovery certificates to ECC algorithms. Using this setting in conjunction with an appropriate <u>EFS Recovery Policy (section 2.2.1)</u>, <u>EFS User Template Name (section 2.2.5)</u>, and <u>EFS ECC Self-Signed Certificate Algorithm</u> Identifier (section 2.2.7), an administrator can configure a Windows implementation of EFS to use only algorithms allowed by Suite B for EFS certificates. If an administrator wants to configure EFS certificates in a manner conformant with Suite B by using the Windows implementation, it is the responsibility of the administrator to understand the conformant algorithms and to correspondingly configure the set of algorithms used, with the settings described above. Other implementations are not required to support algorithms included in Suite B.

## 5.2 Index of Security Parameters

There are no security parameters used by this extension.

# 6 Appendix A: Product Behavior

The information in this specification is applicable to the following Microsoft products or supplemental software. References to product versions include released service packs:

- Microsoft Windows® 2000 operating system
- Windows® XP operating system
- Windows Server® 2003 operating system
- Windows Server® 2003 R2 operating system
- Windows Vista® operating system
- Windows Server® 2008 operating system
- Windows® 7 operating system
- Windows Server® 2008 R2 operating system

Exceptions, if any, are noted below. If a service pack or Quick Fix Engineering (QFE) number appears with the product version, behavior changed in that service pack or QFE. The new behavior also applies to subsequent service packs of the product unless otherwise specified. If a product edition appears with the product version, behavior is different in that product edition.

Unless otherwise specified, any statement of optional behavior in this specification that is prescribed using the terms SHOULD or SHOULD NOT implies product behavior in accordance with the SHOULD or SHOULD NOT prescription. Unless otherwise specified, the term MAY implies that the product does not follow the prescription.

<<u>1> Section 2.2.1.2.2</u>: Windows adds the security identifier (SID) whenever a user manually creates a certificate and key. When the DRA is created automatically as specified in section <u>3.1.7</u>, no SID is added.

<2> Section 2.2.2: This setting is not supported in Windows 2000.

<a>Section 2.2.3: Windows Vista and Windows Server 2008 support only flags 0x00000001 through 0x00000400.</a>

<4> Section 2.2.3: The Windows Vista and Windows Server 2008 implementations use flag 0x00000200 to enable encryption of the system page file by NTFS to avoid the security implications of unintended information transfer through old page file contents. The symmetric key for the encrypted page file is kept in memory at all times, effectively ensuring that the page file becomes unreadable when the system is powered off.

<5> Section 2.2.5: This field is supported by Windows Vista, Windows Server 2008, Windows 7, and Windows Server 2008 R2.

<a><b><br/>
<b><br/>
<br/>
<br

<7> Section 2.2.7: This field is supported by Windows Server 2008 R2 and Windows 7.

#### <8> Section 3.1.1:

The EFS configuration data is stored in registry keys of the managed computer as described in section 2.2.1 and its subsections. The EFS implementations in Windows 2000, Windows XP,

[MS-GPEF] — v20110204 Group Policy: Encrypting File System Extension

Copyright © 2011 Microsoft Corporation.

Windows Server 2003, Windows Server 2003 R2, Windows Vista, and Windows Server 2008 used code within LSA to handle this configuration data, and that code left a copy of the configuration data in the LSA policy database from which it is available to be accessed using LSAD [MS-LSAD]. Windows code does not use LSAD over the wire to access this data. Specifically, in these operating system versions:

- The "Encrypting File System (EFS) Policy Information" specified in [MS-LSAD] section 3.1.1.1 is updated to match the <u>EfsBlob</u> value (specified in section <u>2.2.1.2</u>).
- The Windows EFS subsystem reads the "Encrypting File System (EFS) Policy Information" from the Local Security Authority store (as specified in [MS-LSAD]) on the local machine.

This use of LSA was never necessary and was removed to simplify the Windows implementation in versions of Windows not listed above.

<9> Section 3.1.4: The Windows implementation queries Active Directory to obtain a list of available certificate templates and filters out those that are not suitable for use with EFS. The user is then asked to choose among the remaining templates.

<<u>10> Section 3.1.4:</u> The Windows implementation requires this value to be a power of 2 between 1024 and 16384, inclusive.

<<u>11> Section 3.1.7</u>: The first time an administrator logs on to a domain controller after domain creation, the Microsoft implementation creates a DRA by generating a certificate and key for that administrator. It then writes the certificate into the EFS Recovery Policy as specified in section <u>2.2.1</u>.

<<u>12> Section 3.2.5.1</u>: The Windows 2000 implementation configures the **EfsDisabled** ADM element in the following way:

If the EFS Recovery Policy (section 2.2.1) is not present (that is, there is no recovery policy defined) in the client database or is present but the number of keys under the Certificates subkey defined in section 2.2.1.1 is zero (that is, the recovery policy is empty), then the client sets the **EfsDisabled** ADM element value to true.

Copyright © 2011 Microsoft Corporation.

# 7 Change Tracking

This section identifies changes that were made to the [MS-GPEF] protocol document between the January 2011 and February 2011 releases. Changes are classified as New, Major, Minor, Editorial, or No change.

The revision class **New** means that a new document is being released.

The revision class **Major** means that the technical content in the document was significantly revised. Major changes affect protocol interoperability or implementation. Examples of major changes are:

- A document revision that incorporates changes to interoperability requirements or functionality.
- An extensive rewrite, addition, or deletion of major portions of content.
- The removal of a document from the documentation set.
- Changes made for template compliance.

The revision class **Minor** means that the meaning of the technical content was clarified. Minor changes do not affect protocol interoperability or implementation. Examples of minor changes are updates to clarify ambiguity at the sentence, paragraph, or table level.

The revision class **Editorial** means that the language and formatting in the technical content was changed. Editorial changes apply to grammatical, formatting, and style issues.

The revision class **No change** means that no new technical or language changes were introduced. The technical content of the document is identical to the last released version, but minor editorial and formatting changes, as well as updates to the header and footer information, and to the revision summary, may have been made.

Major and minor changes can be described further using the following change types:

- New content added.
- Content updated.
- Content removed.
- New product behavior note added.
- Product behavior note updated.
- Product behavior note removed.
- New protocol syntax added.
- Protocol syntax updated.
- Protocol syntax removed.
- New content added due to protocol revision.
- Content updated due to protocol revision.
- Content removed due to protocol revision.
- New protocol syntax added due to protocol revision.

- Protocol syntax updated due to protocol revision.
- Protocol syntax removed due to protocol revision.
- New content added for template compliance.
- Content updated for template compliance.
- Content removed for template compliance.
- Obsolete document removed.

Editorial changes are always classified with the change type Editorially updated.

Some important terms used in the change type descriptions are defined as follows:

- Protocol syntax refers to data elements (such as packets, structures, enumerations, and methods) as well as interfaces.
- Protocol revision refers to changes made to a protocol that affect the bits that are sent over the wire.

The changes made to this document are listed in the following table. For more information, please contact <a href="mailto:protocol@microsoft.com">protocol@microsoft.com</a>.

Section	Tracking number (if applicable) and description	Major change (Y or N)	Change type
<u>1.1</u> <u>Glossary</u>	60469 Added [MS-GLOS] entries "computer-scoped Group Policy object path" and " registry policy file".	Y	Content updated.
<u>1.4</u> <u>Relationship to</u> <u>Other Protocols</u>	60468 Indicated the relationship to SMB. Added a box to the diagram for the SMB protocol.	Y	Content updated.
<u>1.4</u> <u>Relationship to</u> <u>Other Protocols</u>	60254 Adjusted the diagram to better indicate the relationships between [MS-GPOL], [MS-GPEF], and [MS-GPREG].	Y	Content updated.
<u>1.9</u> <u>Standards</u> <u>Assignments</u>	58925 Changed one character in the tool extension GUID.	Y	Content updated.
2.1 Transport	60458 Described the use of SMB and indicated that information retrieved from the policy store is written to the client's registry.	Y	Content updated.
2.1 Transport	57002 Specified that the EFS Group Policy administrative plug-in uses the Server Message Block (SMB) Protocol [MS-SMB] as the underlying transport.	Y	Content updated.
2.2.2 EFS Enabled Status	63858 Clarified the list of products in the product behavior	Y	Product behavior note

[MS-GPEF] — v20110204 Group Policy: Encrypting File System Extension

Copyright © 2011 Microsoft Corporation.

Section	Tracking number (if applicable) and description	Major change (Y or N)	Change type
	note.		updated.
2.2.3 EFS Additional Options	58455 Specified that if neither 0x00001000 nor 0x00002000 is specified, then both ECC and RSA keys are permitted.	Y	Content updated.
3.1.1 Abstract Data Model	63860 Adjusted the list of products in the product behavior note.	Y	Product behavior note updated.
3.1.5 Processing Events and Sequencing Rules	60469 Referenced [MS-GPREG] for the sequence of messages for retrieving and updating policy settings.	Y	Content updated.
3.1.5 Processing Events and Sequencing Rules	60469 Specified the use of "registry.pol" using the format defined in [MS-GPREG].	Y	Content updated.
3.2.1 Abstract Data Model	59508 Added the EfsDisabled public ADM element from [MS-EFSR] as a shared element for [MS-GPEF].	Y	Content updated.
3.2.5.1 Receiving Updated Policy	59508 Specified the use of the EfsDisabled (Public) ADM element from [MS-EFSR].	Y	Content updated.
<u>6</u> Appendix A: Product Behavior	63822 Added Windows Server 2003 R2 to the list of supported operating systems.	Y	Content updated.

Copyright © 2011 Microsoft Corporation.

# 8 Index

#### Α

Abstract data model <u>administrative plug-in</u> 20 <u>client</u> 21 Administrative plug-in <u>abstract data model</u> 20 <u>higher-layer triggered events</u> 20 <u>initialization</u> 20 <u>local events</u> 21 <u>message processing</u> 21 <u>overview</u> 20 <u>sequencing rules</u> 21 <u>timer events</u> 21 <u>timers</u> 20 <u>Applicability</u> 8

#### В

Background 6

#### С

Capability negotiation 9 Certificate BLOB 11 Certificate packet 14 CERTIFICATE BLOB PROPERTIES packet 11 Change tracking 29 Client abstract data model 21 higher-layer triggered events 22 initialization 22 local events 23 message processing - receiving updated policy 22 overview 21 sequencing rules - receiving updated policy 22 timer events 23 timers 22

#### D

Data model - abstract administrative plug-in 20 client 21

# E

EFS <u>additional options</u> 17 <u>cache timeout</u> 18 <u>ECC self-signed certificate algorithm identifier</u> 19 <u>enabled status</u> 17 <u>group policy extension</u> 7 <u>recovery policy</u> 10 <u>RSA self-signed certificate key length</u> 18 <u>user template name</u> 18 <u>EfsBlob packet</u> 15 <u>EfsBlob value</u> 15 EfsKey packet 15 Examples 24

#### F

Fields - vendor-extensible 9

# G

Glossary 5

# Н

Higher-layer triggered events administrative plug-in 20 client 22

#### Ι

<u>Implementer - security considerations</u> 26 <u>Index of security parameters</u> 26 <u>Informative references</u> 6 Initialization <u>administrative plug-in</u> 20 <u>client</u> 22 Introduction 5

#### Κ

KEY PROV INFO packet 13

# L

Local events administrative plug-in 21 client 23

#### М

Message processing <u>administrative plug-in</u> 21 <u>client - receiving updated policy</u> 22 Messages <u>syntax</u> 10 <u>transport</u> 10

## Ν

Normative references 5

#### 0

Overview (synopsis) 6

#### Ρ

<u>Parameters - security index</u> 26 <u>Preconditions</u> 8

[MS-GPEF] — v20110204 Group Policy: Encrypting File System Extension

Copyright © 2011 Microsoft Corporation.

Prerequisites 8 Product behavior 27

#### R

Recovery agent certificate 11 References informative 6 normative 5 Relationship to other protocols 8

## S

```
Security

<u>implementer considerations</u> 26

<u>parameter index</u> 26

Sequencing rules

<u>administrative plug-in</u> 21

<u>client - receiving updated policy</u> 22

<u>Standards assignments</u> 9

<u>Syntax</u> 10
```

#### Т

Timer events <u>administrative plug-in</u> 21 <u>client</u> 23 Timers <u>administrative plug-in</u> 20 <u>client</u> 22 <u>Tracking changes</u> 29 <u>Transport</u> 10 Triggered events - higher-layer <u>administrative plug-in</u> 20 <u>client</u> 22

#### V

<u>Vendor-extensible fields</u> 9 <u>Versioning</u> 9

[MS-GPEF] — v20110204 Group Policy: Encrypting File System Extension