# [MS-RTVPF]: RTP Payload Format for RT Video Streams Extensions

#### **Intellectual Property Rights Notice for Open Specifications Documentation**

- **Technical Documentation.** Microsoft publishes Open Specifications documentation for protocols, file formats, languages, standards as well as overviews of the interaction among each of these technologies.
- **Copyrights.** This documentation is covered by Microsoft copyrights. Regardless of any other terms that are contained in the terms of use for the Microsoft website that hosts this documentation, you may make copies of it in order to develop implementations of the technologies described in the Open Specifications and may distribute portions of it in your implementations using these technologies or your documentation as necessary to properly document the implementation. You may also distribute in your implementation, with or without modification, any schema, IDL's, or code samples that are included in the documentation. This permission also applies to any documents that are referenced in the Open Specifications.
- No Trade Secrets. Microsoft does not claim any trade secret rights in this documentation.
- Patents. Microsoft has patents that may cover your implementations of the technologies described in the Open Specifications. Neither this notice nor Microsoft's delivery of the documentation grants any licenses under those or any other Microsoft patents. However, a given Open Specification may be covered by Microsoft's Open Specification Promise (available here: <a href="http://www.microsoft.com/interop/osp">http://www.microsoft.com/interop/osp</a>) or the Community Promise (available here: <a href="http://www.microsoft.com/interop/cp/default.mspx">http://www.microsoft.com/interop/cp/default.mspx</a>). If you would prefer a written license, or if the technologies described in the Open Specifications are not covered by the Open Specifications Promise or Community Promise, as applicable, patent licenses are available by contacting iplq@microsoft.com.
- **Trademarks.** The names of companies and products contained in this documentation may be covered by trademarks or similar intellectual property rights. This notice does not grant any licenses under those rights.
- **Fictitious Names.** The example companies, organizations, products, domain names, e-mail addresses, logos, people, places, and events depicted in this documentation are fictitious. No association with any real company, organization, product, domain name, email address, logo, person, place, or event is intended or should be inferred.

**Reservation of Rights.** All other rights are reserved, and this notice does not grant any rights other than specifically described above, whether by implication, estoppel, or otherwise.

**Tools.** The Open Specifications do not require the use of Microsoft programming tools or programming environments in order for you to develop an implementation. If you have access to Microsoft programming tools and environments you are free to take advantage of them. Certain Open Specifications are intended for use in conjunction with publicly available standard specifications and network programming art, and assumes that the reader either is familiar with the aforementioned material or has immediate access to it.

# **Revision Summary**

Date	Revision History	Revision Class	Comments
04/04/2008	0.1		Initial version
04/25/2008	0.2		Updated based on feedback
06/27/2008	1.0		Updated and revised the technical content.
08/15/2008	1.01		Revised and edited the technical content.
12/12/2008	2.0		Updated and revised the technical content.
02/13/2009	2.01		Updated the technical content.
03/13/2009	2.02		Updated the technical content.
07/13/2009	2.03	Major	Revised and edited the technical content
08/28/2009	2.04	Editorial	Revised and edited the technical content
11/06/2009	2.05	Editorial	Revised and edited the technical content
02/19/2010	2.06	Editorial	Revised and edited the technical content
03/31/2010	2.07	Major	Updated and revised the technical content
04/30/2010	2.08	Editorial	Revised and edited the technical content
06/07/2010	2.09	Minor	Updated the technical content
06/29/2010	2.10	Editorial	Changed language and formatting in the technical content.
07/23/2010	2.10	No change	No changes to the meaning, language, or formatting of the technical content.
09/27/2010	3.0	Major	Significantly changed the technical content.
11/15/2010	3.0	No change	No changes to the meaning, language, or formatting of the technical content.
12/17/2010	3.0	No change	No changes to the meaning, language, or formatting of the technical content.

# **Table of Contents**

1.1 Glossary	5
1.2 References	
1.2 1.0.0.0.0.0.0.0.0.0.0.0.0.0.0.0.0.0.0.0	6
1.2.1 Normative References	6
1.2.2 Informative References	6
1.3 Protocol Overview (Synopsis)	6
1.4 Relationship to Other Protocols	6
1.5 Prerequisites/Preconditions	
1.6 Applicability Statement	
1.7 Versioning and Capability Negotiation	
1.8 Vendor-Extensible Fields	
1.9 Standards Assignments	
1.9 Standards Assignments	
2 Messages	8
2.1 Transport	
2.2 Message Syntax	
2.2.1 RTP Header Usage	
2.2.2 RTVideo Basic RTP Payload Format	
2.2.3 RTVideo Basic KTF Payload Format	
2.2.4 RTVideo Extended 2 RTP Payload Format	
2.2.5 RTVideo FEC RTP Payload Format	14
3 Protocol Details	17
3.1 Sender Details	
3.1.1 Abstract Data Model	
3.1.1.1 Choice of RTP Payload Format	
3.1.1.2 Fragmenting Video Frames	
3.1.1.2.1 Maximum Video Fragment Size	
3.1.1.2.2 Additional Requirement for FEC	
3.1.1.3 Understanding the Sequence Header	
3.1.1.4 Forward Error Correction (FEC) Algorithm	
3.1.1.4.1 RTP Header Usage for FEC packets	
3.1.1.4.2 FEC Metadata Packet Usage	
3.1.1.5 SP-Frame and Cached Frame mechanisms	
3.1.1.6 Other Requirements	
3.1.2 Timers	
3.1.3 Initialization	
3.1.4 Higher-Layer Triggered Events	
3.1.4.1 Send a RTVideo Frame	
3.1.5 Message Processing Events and Sequencing Rules	
3.1.6 Timer Events	20
3.1.7 Other Local Events	20
3.2 Receiver Details	
3.2.1 Abstract Data Model	20
3.2.2 Timers	
3.2.3 Initialization	
3.2.4 Higher-Layer Triggered Events	
3.2.4.1 Receive a Video Packet	
3.2.4.2 Parsing RTVideo Packets	
3.2.5 Message Processing Events and Sequencing Rules	21

	3.2.6 Timer Events	
	3.2.7 Other Local Events	. 22
_		
4	Protocol Examples	. 23
	4.1 Basic RTP Payload Format Examples	
	4.1.1 I-Frame	
	4.1.1.1 First Packet	
	4.1.1.2 Second Packet	
	4.1.1.3 Last Packet	
	4.1.2 SP-Frame	
	4.1.2.1 First Packet	
	4.1.2.2 Second Packet	
	4.1.2.3 Last Packet	
	4.1.3 P-Frame or B-Frame	. 24
	4.1.3.1 First Packet/LastPacket	. 24
	4.2 Extended RTP Payload Format Examples	. 24
	4.2.1 I-Frame	. 24
	4.2.1.1 First Packet	. 24
	4.2.1.2 Second Packet	. 25
	4.2.1.3 Last Packet	. 25
	4.2.2 P-Frame	. 25
	4.2.2.1 First Packet/Last Packet	. 25
	4.2.3 SP-Frame	. 25
	4.2.3.1 First Packet	. 25
	4.2.3.2 Second Packet	
	4.2.3.3 Last Packet	. 26
	4.2.4 B-Frame	
	4.2.4.1 First Packet/Last Packet	
	4.3 FEC RTP Payload Format Examples	
	4.3.1 I-Frame	
	4.3.1.1 FEC Metadata Packet (FEC Version 0)	
	4.3.1.2 FEC Metadata Packet (FEC Version 1)	
	4.3.2 SP-Frame	
	4.3.2.1 FEC Metadata Packet	
5	5 Security	. 29
	5.1 Security Considerations for Implementers	. 29
	5.2 Index of Security Parameters	
6	5 Appendix A: Product Behavior	.30
7	7 Change Tracking	32
R	R Index	33

## 1 Introduction

This document specifies the RTP Payload Format for RTVideo Streams Extensions [MS-RTVPF] protocol. It is a proprietary protocol describing the payload format for carrying real-time video streams in the payload of the Real-Time Transport Protocol (RTP). It is used to transmit and receive real-time video streams in two-party peer-to-peer calls and in multi-party conference calls.

## 1.1 Glossary

The following terms are defined in [MS-GLOS]:

big-endian network byte order

The following terms are defined in [MS-OFCGLOS]:

endpoint
entry point header
I-frame
Real-Time Transport Protocol (RTP)
RTP packet
RTP payload
RTVC1
RTVideo
sequence header
Super P-frame (SP-frame)

The following terms are specific to this document:

**B-frame:** A bidirectional video frame that references both the previous frame and the next frame.

**cached frame:** A video frame that is cached for later use by an encoder and a decoder. A cached frame acts as a reference frame for the next Super P-frame (SP-frame). I-frames and SP-frames typically are cached frames.

**forward error correction (FEC):** A process in which a sender uses redundancy to enable a receiver to recover from packet loss.

**GOP:** A group of pictures that starts with one I-frame and ends with the next I-frame, excluding the next I-frame, as described in [SMPTE-VC-1].

**P-frame:** A predicative video frame that references a previous frame. Also referred to as intercoded frame or inter-frame.

**RTVideo FEC metadata packet:** A packet that is generated by using the forward error correction (FEC) algorithm to provide redundancy. It is packetized in the RTVideo FEC Real-Time Transport Protocol (RTP) payload format.

RTVideo frame: A video frame that is encoded by using an RTVC1 codec.

**video data packet:** A video data block that encapsulates a complete video frame or a fragment of a video frame. It contains the video payload header and the video payload.

MAY, SHOULD, MUST, SHOULD NOT, MUST NOT: These terms (in all caps) are used as described in [RFC2119]. All statements of optional behavior use either MAY, SHOULD, or SHOULD NOT.

#### 1.2 References

#### 1.2.1 Normative References

We conduct frequent surveys of the normative references to assure their continued availability. If you have any issue with finding a normative reference, please contact <a href="mailto:dochelp@microsoft.com">dochelp@microsoft.com</a>. We will assist you in finding the relevant information. Please check the archive site, <a href="http://msdn2.microsoft.com/en-us/library/E4BD6494-06AD-4aed-9823-445E921C9624">http://msdn2.microsoft.com/en-us/library/E4BD6494-06AD-4aed-9823-445E921C9624</a>, as an additional source.

[MS-RTP] Microsoft Corporation, "Real-time Transport Protocol (RTP) Extensions", June 2008.

[MS-SDPEXT] Microsoft Corporation, "Session Description Protocol (SDP) Version 2.0 Protocol Extensions", June 2008.

[RFC2119] Bradner, S., "Key words for use in RFCs to Indicate Requirement Levels", BCP 14, RFC 2119, March 1997, <a href="http://www.ietf.org/rfc/rfc2119.txt">http://www.ietf.org/rfc/rfc2119.txt</a>

[SMPTE-VC-1] Society of Motion Picture and Television Engineers, "VC-1 Compressed Video Bitstream Format and Decoding Process", SMPTE 421M-2006, <a href="http://www.smpte.org/standards">http://www.smpte.org/standards</a>

#### 1.2.2 Informative References

[MS-GLOS] Microsoft Corporation, "Windows Protocols Master Glossary", March 2007.

[MS-OFCGLOS] Microsoft Corporation, "Microsoft Office Master Glossary", June 2008.

[RFC3550] Schulzrinne, H., Casner, S., Frederick, R., and Jacobson, V., "RTP: A Transport Protocol for Real-Time Applications", STD 64, RFC 3550, July 2003, <a href="http://www.ietf.org/rfc/rfc3550.txt">http://www.ietf.org/rfc/rfc3550.txt</a>

#### 1.3 Protocol Overview (Synopsis)

This protocol specifies a payload format to transport an **RTVC1** bitstream using the **Real-Time Transport Protocol (RTP)**.

This protocol accepts an RTVC1-encoded video frame. It fragments the video frame into one or more packets enumerated in a <u>data packet list</u> containing **RTVideo**. Each RTVideo data packet contains an RTVideo payload header and a video payload. The RTVideo data packet list optionally has one or more (up to 31) **RTVideo FEC metadata packet**s appended to the end of the list. Each RTVideo FEC metadata packet contains an RTVideo FEC payload header and **FEC** metadata.

## 1.4 Relationship to Other Protocols

This protocol carries the RTVC1 bitstream, described in [SMPTE-VC-1], as a payload, and in turn is carried as a payload in RTP, as described in [MS-RTP].

## 1.5 Prerequisites/Preconditions

This protocol specifies only the payload format for RTVideo video streams. This protocol requires the establishment of an RTP stream, a mechanism to obtain RTVideo video frames for it to packetize, and a mechanism to render RTVideo video frames that it has depacketized.

Higher layers are required to provide **RTVideo frame**s with the following added information about each frame:

I-frame Flag: Specifies whether the frame is an **I-frame**.

SP Flag: Specifies whether the frame is an **SP-frame**.

cached frame Flag: Specifies whether the frame is a cached frame.

sequence header: This is required for each I-frame. It is not needed for other frame types.

Higher layers are required to provide video frames in referencing order. Frames being referenced are required to be provided earlier than frames referring to them.

Higher layers are also required to respect the following assumptions:

- An I-frame does not have any reference frame.
- I-frames and SP-frames are cached frames as well.
- An SP-frame refers to the previous cached frame.
- A **P-frame** refers to the previous P-frame, SP-frame, or I-frame.
- A **B-frame** refers to the previous P-frame, SP-frame, or I-frame.

## 1.6 Applicability Statement

This protocol is only applicable for transporting video frames encoded using the RTVC1 codec.

## 1.7 Versioning and Capability Negotiation

This protocol has the following versioning constraints:

**Supported Transports:** This protocol uses RTP as its transport as discussed in section 2.1.

**Protocol Versions:** This protocol supports FEC version 0 and FEC version as discussed in section 2.2.

The RTP Payload Format for RTVideo Streams Extensions protocol does not have any capability negotiation constraints.

## 1.8 Vendor-Extensible Fields

None.

#### 1.9 Standards Assignments

None.

## 2 Messages

## 2.1 Transport

This protocol is a payload for the [MS-RTP] transport protocol and therefore relies on RTP for providing means to transport its payload over the network.

## 2.2 Message Syntax

This protocol defines four RTP payload formats:

## **RTVideo Basic RTP Payload Format:**

The RTVideo Basic RTP Payload Format provides a basic scheme to packetize and transport RTVideo frames between a sender and receiver. It provides enough information to allow the receiver to reconstruct the video frames.

## **RTVideo Extended RTP Payload Format:**

The RTVideo Extended RTP Payload Format extends the RTVideo Basic RTP Payload Format with extra fields. A video frame counter and the video frame counter of its reference frame are added. This provides a way for the receiver to actively drop frames received but not decodable due to packet loss. The receiver can consider a video frame as lost if one or more packets in the video frame are lost. It can then optionally drop the video frame that references the lost video frame, because the RTVideo decoder cannot decode the video frame.

## RTVideo Extended 2 RTP Payload Format:

The RTVideo Extended 2 RTP Payload Format extends the RTVideo Extended RTP Payload Format. It carries four extra bytes.

#### **RTVideo FEC RTP Payload Format:**

The RTVideo FEC RTP Payload format is a special case of the RTVideo Extended 2 RTP Payload Format that provides a way to protect against a frame loss due to a packet loss. When this protocol is applied, one or more (up to 31) FEC metadata packets are added to the end of the video packet list for a video frame.

The FEC metadata packets carry metadata calculated over the packet list using an FEC algorithm. If one of the packets in the packet list is lost, this lost packet can be reconstructed using the rest of the packets and the FEC metadata packet.

In this document all the fields in the payload format headers are in **big-endian** byte order, also called **network byte order**.

#### 2.2.1 RTP Header Usage

The syntax of the RTP header is specified in [MS-RTP] section 2.2.1. The fields of the fixed RTP header have their usual meaning with the following additional notes:

**Marker (M):** This bit MUST be set to "1" if the **RTP packet** contains the last packet for the video frame. Otherwise, it MUST be set to "0". This last packet can be the last fragment of the video frame or an FEC metadata packet generated by the FEC algorithm.

**Timestamp:** The syntax of this field is defined in [RFC3550], section 5.1. The sampling clock frequency MUST be 90000 Hz.

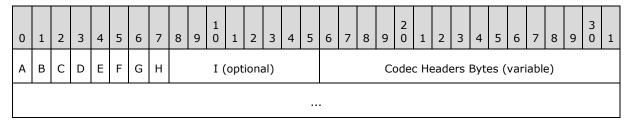
The following guidance is provided for a server forwarding video packets, in case of packet loss on the link from the sender to the server:

If a server does not receive a video packet, it MUST forward an empty packet in replacement of the lost packet. This empty packet MUST have a valid RTP header for RTVideo, MUST NOT have any payload data and MUST use the same RTP sequence number space as the FEC and RTVideo packets. <1>

Such an empty RTP packet MUST be sent for every packet lost on the uplink.

## 2.2.2 RTVideo Basic RTP Payload Format

The size of the RTVideo Basic Payload Format header varies. The minimum size is 1 byte without the codec headers present. If the codec headers are present, the maximum size is 65 bytes.



- **A M (1 bit):** Payload format mode. This field MUST be set to 0 in the RTVideo Basic RTP Payload Format mode. The field is set to 1 in other **RTP payload** formats, as specified in sections 2.2.3, 2.2.4, and 2.2.5.
- **B C (1 bit):** Cached frame flag. A value of 1 specifies a cached frame. A value of 0 specifies the frame is not a cached frame.
- **C SP (1 bit):** Super P (SP) frame flag. A value of 1 specifies an SP-frame. A value of 0 specifies the frame is not an SP-frame.
  - **D L (1 bit):** Last packet flag. Indicates whether this packet is the last packet of the video frame, excluding FEC metadata packets. A value of 1 specifies the last packet. A value of 0 specifies it is not the last packet.
- **E O (1 bit):** MUST be set to 1.
- **F I (1 bit):** I-frame flag. Indicates whether the frame is an I-frame. A value of 1 indicates the frame is an I-frame. A value of 0 indicates it is an SP-frame, P-frame, or B-frame.
- G S (1 bit): Codec headers presence flag. Indicates presence of the codec headers. A value of 1 indicates the Codec Headers Length field is present. A value of 0 indicates the Codec Headers Length field is not present.
- **H F (1 bit):** First packet flag. Indicates whether the packet is the first packet of the video frame, excluding FEC metadata packets. A value of 1 indicates the packet is the first packet. A value of 0 indicates it is not the first packet.
- I Codec Headers Length (1 byte, optional): The size of Codec Headers Bytes field. Only present when the Codec Headers Present bit is 1. The value of this field MUST be less than or equal to 63.

**Codec Headers Bytes (variable):** Codec headers (sequence header and **entry point header**). Only present when the **S** bit is 1 and the **Codec Headers Length** is greater than 0. The size is indicated by the **Codec Headers Length** field.

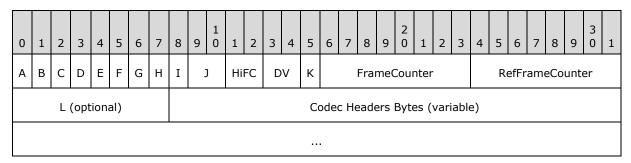
Codec headers include the sequence header and the entry point header.

The entry point header SHOULD be carried at the beginning of the video payload data. When present, the entry point header carried in the video payload data supersedes the entry point header carried in the Codec Headers Bytes field of the payload format header. <2>

## 2.2.3 RTVideo Extended RTP Payload Format

The size of the RTVideo Extended RTP Payload Format header varies. The minimum size is 4 bytes without the codec headers present. With codec headers present, the maximum size is 68 bytes.

The frame counters described below are meaningful only within a video **GOP**. The counter starts at 0 for the first frame in a GOP and increments by 1 for every succeeding frame. The frame counter is reset to 0 at the beginning of the next GOP.



- A M (1 bit): Payload format mode. It MUST be set to 1 in the RTVideo Extended RTP Payload Format.
- **B C (1 bit):** Cached frame flag. A value of 1 specifies a cached frame. A value of 0 specifies the frame is not a cached frame. The decoder on the receiver side MUST cache the cached frame because the next SP-frame references it.
- **C SP (1 bit):** Super P (SP) frame flag. A value of 1 specifies an SP-frame. A value of 0 specifies the frame is not an SP-frame.
- D L (1 bit): Last packet flag. Indicates whether this packet is the last packet of the video frame, excluding FEC metadata packets. A value of 1 specifies the last packet. A value of 0 specifies it is not the last packet.
- **E O (1 bit):** MUST be set to 1.
- **F I (1 bit):** I-frame flag. Indicates whether the frame is an I-frame. A value of 1 indicates the frame is an I-frame. A value of 0 indicates it is an SP-frame, P-frame, or B-frame.
- G S (1 bit): Codec headers presence flag. Indicates presence of the Codec Headers. A value of 1 indicates the Codec Headers Length field is present. A value of 0 indicates the Codec Headers Length field is not present.
- **H F (1 bit):** First packet flag. Indicates whether the packet is the first packet of the video frame, excluding FEC metadata packets. A value of 1 indicates the packet is the first packet. A value of 0 indicates it is not the first packet.

- I M2 (1 bit): Payload format mode2 flag. This field MUST be set to 0 in the RTVideo Extended RTP Payload Format. The field is set to 1 in other RTP payload formats as specified in sections 2.2.4 and 2.2.5.
- **J HiRFC (2 bits):** The **HiRFC** field and **RefFrameCounter** field together specify the video frame counter (10 bits) for the reference frame or the reference frames, if the current frame is a B-frame, of this frame.

If the video frame is an I-frame, P-frame, or SP-frame, the whole 10-bit field specifies a frame counter.

The **HiRFC** field specifies the 2 high bits of the counter. The **RefFrameCounter** specifies the 8 low bits.

If the video frame is a B-frame, the **HiRFC** field MUST be set to 0. The 4 high bits of the **RefFrameCounter** specify one reference frame counter delta, **RefFrameCounterDelta1**, and the 4 low bits of the **RefFrameCounter** specify another reference frame counter delta, **RefFrameCounterDelta2**. These two reference counter delta values correspond to the frame counters, referred to as **RefFrameCounter1** and **RefFrameCounter2**, of the two reference frames for the B-frame, respectively.

The two reference frame counters are calculated by subtracting the frame counter delta from the frame counter for the B-frame. If the B frame references a single frame only, the two reference counters MUST be the same.

- **HiFC (2 bits):** The **HiFC** field and the **FrameCounter** field together specify the video frame counter (10 bits) for the video frame. The **HiFC** field specifies the 2 high bits. **FrameCounter** specifies the 8 low bits.
- **DV (2 bits):** Data version field. The value ranges from 0 to 3. This field SHOULD be ignored when receiving an RTVideo Extended RTP Payload Format packet and MUST be set to 0 when sending an RTVideo Extended RTP Payload Format packet.
- K E (1 bit): ExtraData field. In this document, the FEC metadata is considered to be extra data. A value of 1 specifies the packet is an FEC metadata packet. A value of 0 specifies it is an RTVideo data packet. There is no extra data defined in the RTVideo Extended RTP Payload Format header. For this reason, this field MUST be set to 0 in the RTVideo Extended RTP Payload Format header.
- **FrameCounter (1 byte):** The **HiFC** field and the **FrameCounter** field together specify the video frame counter (10 bits) for the video frame. The **HiFC** field specifies the 2 high bits. **FrameCounter** specifies the 8 low bits.
- **RefFrameCounter (1 byte):** The HiRFC field and RefFrameCounter field together specify the video frame counter (10 bits) for the reference frame or the reference frames, if the current frame is a B-frame, of this frame.

If the video frame is an I-frame, P-frame, or SP-frame, the whole 10-bit field specifies a frame counter.

The **HiRFC** field specifies the 2 high bits of the counter. The RefFrameCounter specifies the 8 low bits.

If the video frame is a B-frame, the **HiRFC** field MUST be set to 0. The 4 high bits of the **RefFrameCounter** specify one reference frame counter delta, **RefFrameCounterDelta1**, and the 4 low bits of the **RefFrameCounter** specify another reference frame counter delta, **RefFrameCounterDelta2**. These two reference counter delta values correspond to the frame

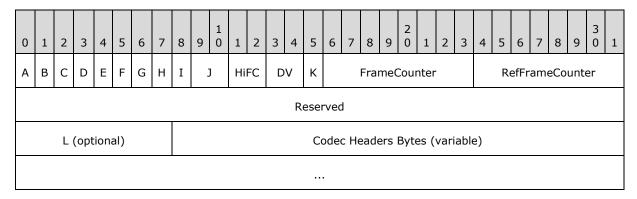
counters, referred to as **RefFrameCounter1** and **RefFrameCounter2**, of the two reference frames for the B-frame, respectively.

The two reference frame counters are calculated by subtracting the frame counter delta from the frame counter for the B-frame. If the B frame references a single frame only, the two reference counters MUST be the same.

- L Codec Headers Length (1 byte, optional): The size of Codec Headers Bytes field. Only present when the Codec Headers Present bit is 1. The value of this field MUST be less than or equal to 63.
- **Codec Headers Bytes (variable):** Codec headers (sequence header and entry point header). Only present when the **S** bit is 1 and the **Codec Headers Length** is greater than 0. The size is indicated by the **Codec Headers Length** field.

## 2.2.4 RTVideo Extended 2 RTP Payload Format

The size of the RTVideo Extended 2 RTP Payload Format header varies. The minimum size is 8 bytes without codec headers present. With codec headers present, the maximum size is 72 bytes.



- A M (1 bit): Payload format mode. It MUST be set to 1 in the RTVideo Extended 2 RTP Payload Format.
- **B C (1 bit):** Cached frame flag. A value of 1 specifies a cached frame. A value of 0 specifies the frame is not a cached frame. The decoder on the receiver side MUST cache the cached frame because the next SP-frame references it.
- **C SP (1 bit):** Super P (SP) frame flag. A value of 1 specifies an SP-frame. A value of 0 specifies the frame is not an SP-frame.
- **D L (1 bit):** Last packet flag. Indicates whether this packet is the last packet of the video frame, excluding FEC metadata packets. A value of 1 specifies the last packet. A value of 0 specifies that it is not the last packet.
- **E O (1 bit):** MUST be set to 1.
- **F I (1 bit):** I-frame flag. Indicates whether the frame is an I-frame. A value of 1 indicates the frame is an I-frame. A value of 0 indicates it is an SP-frame, P-frame, or B-frame.
- G S (1 bit): Codec headers presence flag. Indicates presence of the Codec Headers. A value of 1 indicates the Codec Headers Length field is present. A value of 0 indicates that the Codec Headers Length field is not present.

- **H F (1 bit):** First packet flag. Indicates whether the packet is the first packet of the video frame, excluding FEC metadata packets. A value of 1 indicates the packet is the first packet. A value of 0 indicates it is not the first packet.
- I M2 (1 bit): Payload format mode2 flag. This field MUST be set to 1 in the RTVideo Extended 2 RTP Payload Format. The field is set to 1 in other RTP payload formats as specified in sections 2.2.4 and 2.2.5.
- **J HiRFC (2 bits):** The **HiRFC** field and **RefFrameCounter** field together specify the video frame counter (10 bits) for the reference frame or the reference frames, if the current frame is a B-frame, of this frame.

If the video frame is an I-frame, P-frame, or SP-frame, the whole 10-bit field specifies a frame counter.

The **HiRFC** field specifies the 2 high bits of the counter. The **RefFrameCounter** specifies the 8 low bits.

If the video frame is a B-frame, the **HiRFC** field MUST be set to 0. The 4 high bits of the **RefFrameCounter** specify one reference frame counter delta, **RefFrameCounterDelta1**, and the 4 low bits of the **RefFrameCounter** specify another reference frame counter delta, **RefFrameCounterDelta2**. These two reference counter delta values correspond to the frame counters, referred to as **RefFrameCounter1** and **RefFrameCounter2**, of the two reference frames for the B-frame, respectively.

The two reference frame counters are calculated by subtracting the frame counter delta from the frame counter for the B-frame. If the B frame references a single frame only, the two reference counters MUST be the same.

- **HiFC (2 bits):** The **HiFC** field and the **FrameCounter** field together specify the video frame counter (10 bits) for the video frame. The **HiFC** field specifies the 2 high bits. **FrameCounter** specifies the 8 low bits.
- **DV (2 bits):** Data version field. The value ranges from 0 to 3. This field SHOULD be ignored when receiving an RTVideo Extended 2 RTP Payload Format packet, and MUST be set to 0 when sending an RTVideo Extended 2 RTP Payload Format packet.
- K E (1 bit): ExtraData field. In this document, the FEC metadata is considered to be extra data. A value of 1 specifies the packet is an FEC metadata packet. A value of 0 specifies it is an RTVideo data packet. There is no extra data defined in the RTVideo Extended RTP Payload Format header. For this reason, this field MUST be set to 0 in the RTVideo Extended RTP Payload Format header.
- **FrameCounter (1 byte):** The **HiFC** field and the **FrameCounter** field together specify the video frame counter (10 bits) for the video frame. The **HiFC** field specifies the 2 high bits. **FrameCounter** specifies the 8 low bits.
- **RefFrameCounter (1 byte):** The **HiRFC** field and **RefFrameCounter** field together specify the video frame counter (10 bits) for the reference frame or the reference frames, if the current frame is a B-frame, of this frame.

If the video frame is an I-frame, P-frame, or SP-frame, the whole 10-bit field specifies a frame counter.

The **HiRFC** field specifies the 2 high bits of the counter. The **RefFrameCounter** specifies the 8 low bits.

If the video frame is a B-frame, the **HiRFC** field MUST be set to 0. The 4 high bits of the **RefFrameCounter** specify one reference frame counter delta, **RefFrameCounterDelta1**, and the 4 low bits of the **RefFrameCounter** specify another reference frame counter delta, **RefFrameCounterDelta2**. These two reference counter delta values correspond to the frame counters, referred to as **RefFrameCounter1** and **RefFrameCounter2**, of the two reference frames for the B-frame, respectively.

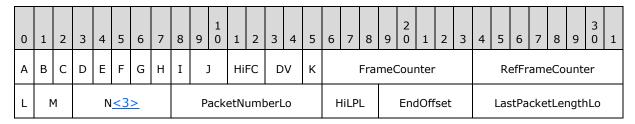
The two reference frame counters are calculated by subtracting the frame counter delta from the frame counter for the B-frame. If the B frame references a single frame only, the two reference counters MUST be the same.

- **Reserved (4 bytes):** Reserved field. This field MUST be set to 0 when the **E** field is set to 0. This field is redefined when the **E** field is set to 1, as specified in the RTVideo FEC RTP Payload Format header.
- L Codec Headers Length (1 byte, optional): The size of Codec Headers Bytes field. Only present when the Codec Headers Present bit is 1. The value of this field MUST be less than or equal to 63.
- **Codec Headers Bytes (variable):** Codec headers (sequence header and entry point header). Only present when the **S** bit is 1 and the **Codec Headers Length** is greater than 0. The size is indicated by the **Codec Headers Length** field

## 2.2.5 RTVideo FEC RTP Payload Format

The **RTVideo** FEC RTP Payload Format header can be considered a special case of the **RTVideo** Extended 2 RTP Payload Format, where the **S** field MUST be set to 0 and the **E** field MUST be set to 1.

This **RTVideo** FEC Payload Format header has a fixed size of 8 bytes.



- A M (1 bit): Payload format mode. This field MUST be set to 1 in the RTVideo FEC RTP Payload Format.
- **B C (1 bit):** Cached frame flag. A value of 1 specifies a cached frame. A value of 0 specifies the frame is not a cached frame. The decoder on the receiver side MUST cache the cached frame because the next SP-frame references it.
- **C SP (1 bit):** Super P (SP) frame flag. A value of 1 specifies an SP-frame. A value of 0 specifies the frame is not an SP-frame.
- D L (1 bit): Last packet flag. Indicates whether this packet is the last packet of the video frame, excluding FEC metadata packets. A value of 1 specifies the last packet. A value of 0 specifies it is not the last packet.
- **E O (1 bit):** MUST be set to 1.

- **F I (1 bit):** I-frame flag. Indicates whether the frame is an I-frame. A value of 1 indicates the frame is an I-frame. A value of 0 indicates it is an SP-frame, P-frame, or B-frame.
- G S (1 bit): Codec headers presence flag. Indicates presence of the Codec Headers. A value of 1 indicates the Codec Headers Length field is present. A value of 0 indicates the Codec Headers Length field is not present. The S field MUST be set to 0 in the RTVideo FEC RTP Payload Format. This means the codec headers size and the codec headers data fields MUST NOT be present in the RTVideo FEC RTP Payload Format.
- H F (1 bit): First packet flag. Indicates whether the packet is the first packet of the video frame, excluding FEC metadata packets. A value of 1 indicates the packet is the first packet. A value of 0 indicates it is not the first packet.
- I M2 (1 bit): Payload format mode2 flag. This field MUST be set to 1 in the in the RTVideo FEC RTP Payload Format.
- **HiRFC (2 bits):** MUST be set to 0. The **HiRFC** field and **RefFrameCounter** field together specify the video frame counter (10 bits) for the reference frame or the reference frames, if the current frame is a B-frame, of this frame.

If the video frame is an I-frame, P-frame, or SP-frame, the whole 10-bit field specifies a frame counter.

The **HiRFC** field specifies the 2 high bits of the counter. The **RefFrameCounter** specifies the 8 low bits.

If the video frame is a B-frame, the **HiRFC** field MUST be set to 0. The 4 high bits of the **RefFrameCounter** specify one reference frame counter delta, **RefFrameCounterDelta1**, and the 4 low bits of the **RefFrameCounter** specify another reference frame counter delta, **RefFrameCounterDelta2**. These two reference counter delta values correspond to the frame counters, referred to as **RefFrameCounter1** and **RefFrameCounter2**, of the two reference frames for the B-frame, respectively.

The two reference frame counters are calculated by subtracting the frame counter delta from the frame counter for the B-frame. If the B frame references a single frame only, the two reference counters MUST be the same.

- **HiFC (2 bits):** MUST be set to 0. The **HiFC** field and the **FrameCounter** field together specify the video frame counter (10 bits) for the video frame. The **HiFC** field specifies the 2 high bits. **FrameCounter** specifies the 8 low bits.
- **DV (2 bits):** FEC version number. The value ranges from 0 to 3. The version number SHOULD<4> be 00 or 01 in the RTVideo FEC RTP Payload Format. Currently, it is set to 00 for the first FEC packet and equal to 01 for subsequent FEC packets of the same frame.
- **K E (1 bit): ExtraData** field. In this document, the FEC metadata is considered to be extra data. A value of 1 specifies the packet is an FEC metadata packet. This field MUST be set to 1 in the RTVideo FEC RTP Payload Format.
- **FrameCounter (1 byte):** The **HiFC** field and the **FrameCounter** field together specify the video frame counter (10 bits) for the video frame. The **HiFC** field specifies the 2 high bits. **FrameCounter** specifies the 8 low bits.

RefFrameCounter (1 byte): MUST be set to 0.

L - M3 (1 bits): Payload format mode3 flag. This field MUST be set to 0 in the RTVideo FEC Payload Format.

- M HiPN (2 bits): The HiPN field and PacketNumberLo field specify the number of video packets (10 bits) the video frame is fragmented into. The HiPN field specifies the 2 high bits. The PacketNumberLo field specifies the 8 low bits.
- N Reserved/FECPacketsNumber (5 bits): The semantics of these bits depends on the value of DV. If the value of DV is not 01, this is a field reserved for future use and MUST be set to 0 by the sender and MUST be ignored by the receiver. If the value of DV is 01, this field represents an FECPacketsNumber field specifying the total number of contiguous FEC packets, generated by the FEC algorithm, associated with the packets conveying the video frame. The maximum number of FEC packets is limited to 31. If the value of DV is 01, FECPacketsNumber MUST NOT<5> be set to 0.
- **PacketNumberLo (8 bits):** The **HiPN** field and **PacketNumberLo** field specify the number of video packets (10 bits) the video frame is fragmented into. The **HiPN** field specifies the 2 high bits. The **PacketNumberLo** field specifies the 8 low bits.
- **HiLPL (3 bits):** The **HiLPL** field and **LastPacketLengthLo** field specify the size (11 bits) of the last **video data packet**. Both the video payload header size and the video payload size are counted. The **HiLPL** field specifies the 3 high bits. The **LastPacketLengthLo** field specifies the 8 low bits.
- **EndOffset (5 bits):** Indicates the FEC metadata packet distance from the last video data packet, minus 1. For example, a video frame is fragmented into five video data packets. One FEC metadata packet is added after the five video data packets. These six packets are indexed starting at 0. The index of the first data packet is 0. The index of the last data packet is 4. The index of the FEC metadata packet is 5. The **EndOffset** field is set to 5-4-1, or "0".
- **LastPacketLengthLo (8 bits):** The **HiLPL** field and **LastPacketLengthLo** field specify the size (11 bits) of the last video data packet. Both the video payload header size and the video payload size are counted. The **HiLPL** field specifies the 3 high bits. The **LastPacketLengthLo** field specifies the 8 low bits.

## 3 Protocol Details

#### 3.1 Sender Details

This section covers the role of the sender of RTVideo frames.

#### 3.1.1 Abstract Data Model

None.

## 3.1.1.1 Choice of RTP Payload Format

The RTVideo receiver might not be able to decode a video frame if the reference frame is missing, or the receiver might manage to decode the frame, but with undesirable video artifacts.

The RTVideo Extended RTP Payload Format provides a way to reduce video artifacts by detecting and dropping the video frames for which reference frames are missing. This not only reduces the undesirable artifacts, it also reduces CPU usage. The RTVideo Extended RTP Payload Format SHOULD be used.

If protection against packet loss is desired, and the application can afford the cost of extra bandwidth, the RTVideo FEC RTP Payload Format can be used together with the RTVideo Extended RTP Payload Format.

When minimizing resource use is desired, or if reducing the video artifacts is desired , the RTVideo Basic RTP Payload Format can be used.

The RTVideo Extended 2 RTP Payload Format is reserved for future extensions. It MUST NOT be used.

## 3.1.1.2 Fragmenting Video Frames

## 3.1.1.2.1 Maximum Video Fragment Size

The video frame MUST be fragmented in such a way that the size of a fragment plus the overhead of all layers does not exceed the MTU size.

The overhead MUST include at least the:

- RTP payload format header.
- RTP header.
- Transport protocol header. For example, UDP header (8 bytes) or TCP header (20 bytes).
- IP protocol header.

Upper protocol layers can have different limits on the payload size. To prevent payload size from exceeding any limit on any upper layer, the video fragment size MUST be smaller than 1200 bytes.

## 3.1.1.2.2 Additional Requirement for FEC

The RTVideo FEC RTP Payload Format requires the video frame MUST be fragmented into packets of the same size with the exception of the last packet. The size of the last packet can be smaller in case the video frame cannot be evenly fragmented.

## 3.1.1.3 Understanding the Sequence Header

The sequence header carries enough information for the RTVideo receiver to decode a group of video frames. Because of this, this protocol requires that the sequence header MUST be present for the first video data packet of an RTVideo I-frame.

In addition to the semantics described in the SMPTE 421M standard [SMPTE-VC-1], the semantics of the MAX\_CODED\_WIDTH and MAX\_CODED\_HEIGHT fields in the sequence header is extended to represent the original picture aspect ratio of the video frames. Once a video frame has been received and decoded using CODED\_WIDTH and CODED\_HEIGHT, information in the entry point header, the display process in the receiving endpoint (5) SHOULD<6> use the MAX\_CODED\_WIDTH and MAX\_CODED\_HEIGHT field values to reconstruct a video frame with horizontal and vertical dimensions agreeing with the original picture aspect ratio.

The sequence header present in the **Codec Header Bytes** field also contains the **DISP\_HORIZ\_SIZE** and **DISP\_VERT\_SIZE** fields. The receiving endpoint (5) SHOULD<7> ignore these fields and continue to use the **MAX\_CODED\_WIDTH** and **MAX\_CODED\_HEIGHT** field values to determine the horizontal and vertical dimensions of the displayed video frame, as described in the preceding paragraph.

## 3.1.1.4 Forward Error Correction (FEC) Algorithm

The FEC implementation is capable of detecting and correcting errors in the video payload header, as well as the video payload data. It achieves this by constructing an FEC metadata packet(s), using the video payload header and video payload data, and sending it alongside video packets. Note that only one FEC packet SHOULD be constructed if the value of **DV** is "00".

Assuming that a video frame is fragmented and packetized into N data packets, the RTP payload header size plus the payload data size MUST be the same for all data packets, except for the last data packet.

Each video data packet is considered an FEC data block. The size of all the FEC data blocks MUST be the same. If the size of the video frame is not the multiple of the FEC data block size, then zeros MUST be padded to the end to make the total size a multiple of the FEC data block size. The padding zeros are only used for calculating the FEC metadata packet and reconstructing the lost video data packet, and are not sent over the network. The actual size of the last video data packet without padding might be smaller than the FEC data block size.

The actual size of the last video packet without padding is set in the **HiLPL** field and the **LastPacketLengthLo** field of the FEC RTP payload header. When the last video packet is reconstructed, the receiver MUST strip out the padding zeros using the **HiLPL** and the **LastPacketLengthLo** fields.

The FEC data block size MUST be smaller than the MTU size.

The process to calculate the FEC metadata packet of FEC version 0 (DV="00"OULD $\leq 8 \geq$  be the FEC data block size.

- 1. For each video data packet, and for each byte in the correspondent FEC data block, do a bitwise XOR with the correspondent byte in the FEC result buffer and save the result into the result buffer.
- 2. After completing the calculation for all the data packets, the FEC result buffer is the resulting FEC metadata.

The reconstruction of a lost video data packet is done by performing a byte-by-byte XOR operation on all the received video data packets and the FEC metadata packet. The result is the lost video data packet. If this data packet is the last data packet, only the first N bytes (N is specified by **HiLPL** field and **LastPacketLengthLo** field in the FEC RTP payload header) are actual data. The rest of the buffer is the padding and MUST be thrown away.

For FEC Version 1 (DV = "01") , the algorithm allows multiple FEC packets to protect the data packets of a video frame. All FEC packets are appended and transmitted immediately after the data packets pertaining to the video frame they protect. The first FEC packet is compatible with the default RTVideo FEC RTP Payload used when DV ="00". In this case, the FEC packet is a simple XOR packet of all the data packets pertaining to the video frame it protects, as described in the previous algorithm. The generation and use of subsequent FEC packets is dependent on the implementation on the clients. <9>

## 3.1.1.4.1 RTP Header Usage for FEC packets

The FEC metadata packet is also encapsulated into an RTP packet. The RTP packet MUST use the same numbering space as the rest of the video data packets for the RTP sequence number field. Refer to [RFC3550], section 5.1 for more details about the RTP sequence number field.

## 3.1.1.4.2 FEC Metadata Packet Usage

The FEC metadata packet MUST follow the video data packets.

#### 3.1.1.5 SP-Frame and Cached Frame mechanisms

Both encoder and decoder can periodically cache decoded video frames. The cached video frame is stored in a dedicated memory location in addition to the current reference decoded I and P frames. The caching mechanism is done in a synchronized fashion, meaning that the video encoder and the video decoder MUST have a copy of the same decoded video frame in their cache whenever the encoder has completed encoding a video frame and the decoder is about to decode the same video frame.

The decoder on the receiver side MUST cache the cached frame because the next SP-frame references it.

The cache frame is signaled in the packetized video bitstream by means of the  $\bf C$  field in the Packet Payload Format, as described in sections  $\underline{2.2.2}$ ,  $\underline{2.2.3}$  and  $\underline{2.2.4}$ . The encoder and decoder use only one cached frame at a time, so the data of the previous cached frame can be discarded whenever a new frame is cached.

When the encoder receives a packet loss event reported by the decoder, it can choose to encode the next P frame using the cached frame as reference, as opposed to the previous P frame or the previous I frame. In this case, the P frame is called a Super-P (SP) frame because it is predicted from the latest cached frame and not from the previous P frame or the previous I frame. The presence of an SP-frame in the packetized video bitstream is signaled by the **SP** field in the Packet Payload Format, as described in section 2.2.2, 2.2.3 and 2.2.4. Upon receiving an SP frame, the decoder decodes the video frame using the cached frame reference.

#### 3.1.1.6 Other Requirements

The following rules MUST be followed when packetizing an RTVideo frame:

- The RTP sequence numbers MUST be continuous across video frames.
- The first packet of a video frame MUST have the **F** (first packet flag) bit set to "1".

- The last data packet of a video frame MUST have the L (last packet flag) bit set to "1".
- The last packet of a video frame (either the data packet or the FEC metadata packet) MUST have the RTP M bit set to "1".
- The PacketNumber, HiPN, LastPacketLength, HiLPL, DV and EndOffset fields for all FEC metadata packets (up to 31) MUST be set correctly. For each FEC packet, if the value of DV is "01", the FECPacketsNumber SHOULD<10> be set correctly.
- The sequence header MUST be present for the first packet of an I-frame. In other words, the S
  bit MUST be set to "1".
- The HiFC, FrameCounter, HiRFC, and RefFrameCounter fields MUST be set to the correct frame counter and the reference frame counter for the data packet and MUST be set to "0" for the FEC metadata packet.

#### **3.1.2 Timers**

None.

#### 3.1.3 Initialization

None.

## 3.1.4 Higher-Layer Triggered Events

#### 3.1.4.1 Send a RTVideo Frame

Whenever higher layers send an RTVideo frame, the video frame MUST be fragmented if it does not fit in one video data packet and the appropriate RTP Payload Format MUST be used to packetize the video fragments.

## 3.1.5 Message Processing Events and Sequencing Rules

The RTVideo sender specifies the packetization process. When the sender receives a video frame from higher layers, the RTVideo sender fragments the video frame into multiple data fragments and then adds the RTP payload format header before each packet.

An RTP payload format MUST be selected to send a video frame, as specified in section 3.1.1.1.

## 3.1.6 Timer Events

None.

#### 3.1.7 Other Local Events

None.

#### 3.2 Receiver Details

This section covers the role of the receiver of RTVideo packets.

#### 3.2.1 Abstract Data Model

None.

#### **3.2.2 Timers**

None.

#### 3.2.3 Initialization

None.

## 3.2.4 Higher-Layer Triggered Events

#### 3.2.4.1 Receive a Video Packet

Whenever a higher-layer component receives a video packet, the video packet MUST be parsed as specified in section 2.2. Validation SHOULD be done as specified in section 3.2.5.

If the video packet is the last data packet and all the data packets are received, the video frame can be constructed by concatenating all video payloads in the video packets.

If video data packet loss is detected, and an FEC metadata packet is present, the lost data packet can be reconstructed by using the FEC algorithm.

If this video packet belongs to a new frame and the previous video frame cannot be constructed through the previous steps, all video packets of the previous video frame SHOULD be dropped.

## 3.2.4.2 Parsing RTVideo Packets

The M, M2, M3, E, and DV fields can be used to determine the RTP payload format type of a RTVideo packet.

Field values	RTP payload format type
M=0	Basic RTP Payload Format
M=1, M2=0	Extended RTP Payload Format
M=1, M2=1, E=0	Extended 2 RTP Payload Format (non FEC)
M=1, M2=1, M3=0, E=1, DV=00 or 01 <u>&lt;11&gt;</u>	FEC RTP Payload Format

#### 3.2.5 Message Processing Events and Sequencing Rules

When receiving each video packet, validation is done considering the following factors:

- The RTP sequence numbers MUST be continuous.
- The first packet of a video frame MUST have the **F** (first packet flag) bit set to "1".
- The last data packet MUST have the **L** (last packet flag) bit set to "1".
- The last packet of the frame (either the data packet or the FEC metadata packet) MUST have the RTP M bit set to "1".
- If FEC metadata packet(s) are present, the PacketNumber, HiPN, LastPacketLength, HiLPL, and EndOffset fields MUST be set correctly. For each FEC packet, If the value of DV is "01", the FECPacketsNumber MUST be set correctly.

• If the **I** bit is set to "1" (I-frame) and the **F** bit is set to "1" (the first packet), the codec headers MUST be present; in other words, the **S** bit MUST be set to "1".

If one or more video data packets for the video frame are not received and the lost video data packet cannot be reconstructed by FEC or FEC is not used, all the video packets of the video frame MUST be dropped.

If the RTVideo Extended RTP Payload Format is used, the **HiFC**, **FrameCounter**, **HiRFC**, and **RefFrameCounter** fields can be used to reduce video artifact.

If the received video frame's encoded resolution is higher than the resolution negotiated as part of the capability negotiation phase of call setup, as specified in <a href="MS-SDPEXT">[MS-SDPEXT]</a> section 3.1.5.25, this frame MUST NOT be forwarded to the receiver. The encoded resolution of the received video frame is available in the entry point header accompanying the I-frame's packets.

## 3.2.6 Timer Events

None.

## 3.2.7 Other Local Events

None.

## 4 Protocol Examples

## 4.1 Basic RTP Payload Format Examples

## 4.1.1 I-Frame

The frame is packetized as four data packets.

#### 4.1.1.1 First Packet

Payload header bytes in network byte order:

0x4F, 0x16, 0x25, 0x00, 0x00, 0x01, 0x0F, 0xC2, 0x86, 0x0A, 0xF0, 0x8F, 0x88, 0x80, 0x00, 0x00, 0x01, 0x0E, 0x48, 0x04, 0x2B, 0xC2, 0x3C, 0x80

The payload header contains fields of the following values:

Codec Headers Length=0x16

Codec Headers Bytes=0x25, 0x00

#### 4.1.1.2 Second Packet

Payload header bytes in network byte order:

0x4C

The payload header contains fields of the following values:

## 4.1.1.3 Last Packet

Payload header bytes in network byte order:

0x5C

The payload header contains fields of the following values:

#### **4.1.2 SP-Frame**

The frame is packetized as 4 data packets.

## 4.1.2.1 First Packet

Payload header bytes in network byte order:

0x69

The payload header contains fields of the following values:

## 4.1.2.2 Second Packet

Payload header bytes in network byte order:

0x68

The payload header contains fields of the following values:

#### 4.1.2.3 Last Packet

Payload header bytes in network byte order:

0x78

The payload header contains fields of the following values:

#### 4.1.3 P-Frame or B-Frame

The frame is packetized as a single data packet.

## 4.1.3.1 First Packet/LastPacket

Payload header bytes in network byte order:

0x19

The payload header contains fields of the following values:

## 4.2 Extended RTP Payload Format Examples

#### 4.2.1 I-Frame

The frame is packetized as three or more data packets.

#### 4.2.1.1 First Packet

Payload header bytes in network byte order:

0xCF, 0x00, 0x00, 0x00, 0x16, 0x25, 0x00, 0x00, 0x01, 0x0F, 0xC2, 0x86, 0x0A, 0xF0, 0x8F, 0x88, 0x80, 0x00, 0x00, 0x01, 0x0E, 0x48, 0x04, 0x2B

The payload header contains fields of the following values:

FrameCounter=0x0

RefFrameCounter=0x0

Codec Headers Length=0x16

Codec Header Bytes=0x27, 0x00 ...

## 4.2.1.2 Second Packet

Payload header bytes in network byte order:

0xCC, 0x00, 0x00, 0x00

The payload header contains fields of the following values:

M=1, C=1, SP=0, L=0, O=1, I=1, S=0, F=0; M2=0, HiFEC=0, HiFC=0, DV=0, E=0,

FrameCounter=0x0

RefFrameCounter=0x0

#### 4.2.1.3 Last Packet

Payload header bytes in network byte order:

0xDC, 0x00, 0x00, 0x00

The payload header contains fields of the following values:

M=1, C=1, SP=0, L=1, O=1, I=1, S=0, F=0; M2=0, HiFEC=0, HiFC=0, DV=0, E=0,

FrameCounter=0x0

RefFrameCounter=0x0

#### 4.2.2 P-Frame

The frame is packetized as a single data packet.

## 4.2.2.1 First Packet/Last Packet

Payload header bytes in network byte order:

0x99, 0x00, 0x01, 0x00

The payload header contains fields of the following values:

M=1, C=0, SP=0, L=1, O=1, I=0, S=0, F=1; M2=0, HiFEC=0, HiFC=0, DV=0, E=0,

FrameCounter=0x1

RefFrameCounter=0x0

## 4.2.3 SP-Frame

The frame is packetized as three or more data packets.

#### 4.2.3.1 First Packet

Payload header bytes in network byte order:

0xE9, 0x00, 0x0F, 0x00

The payload header contains fields of the following values:

FrameCounter=0x0F

RefFrameCounter=0x0

## 4.2.3.2 Second Packet

Payload header bytes in network byte order:

0xE8, 0x00, 0x0F, 0x00

The payload header contains fields of the following values:

FrameCounter=0x0F

RefFrameCounter=0x0

#### 4.2.3.3 Last Packet

Payload header bytes in network byte order:

0xF8, 0x00, 0x0F, 0x00

The payload header contains fields of the following values:

FrameCounter=0xF

RefFrameCounter=0x0

#### 4.2.4 B-Frame

The frame is packetized as a single data packet.

## 4.2.4.1 First Packet/Last Packet

Payload header bytes in network byte order:

0x99, 0x00, 0x01, 0x11

The payload header contains fields of the following values:

FrameCounter=0x1

 $RefFrame Counter = 0x11, \ or \ RefFrame Counter Delta 1 = 0x1, \ RefFrame Counter Delta 2 = 0x1$ 

 $RefFrame Counter 1 = 0x0, \, RefFrame Counter 2 = 0x0$ 

## 4.3 FEC RTP Payload Format Examples

#### 4.3.1 I-Frame

The frame is packetized as 4 data packets and 1 FEC metadata packet.

## 4.3.1.1 FEC Metadata Packet (FEC Version 0)

Payload header bytes in network byte order:

0xCC, 0x 81, 0x00, 0x00, 0x00, 0x04, 0x60, 0x84

The payload header contains fields of the following values:

M=1, C=1, SP=0, L=0, O=1, I=1, S=0, F=0; M2=1, HiFEC=0, HiFC=0, DV=0, E=1

FrameCounter=0x0

RefFrameCounter=0x0

M3=0, HiPN=0, Reserved=0

PacketNumberNo=0x4

HiLPL=3, EndOffset=0

LastPacketLengthLo=0x84

## 4.3.1.2 FEC Metadata Packet (FEC Version 1)

Payload header bytes in network byte order:

0xCC, 0x 83, 0x00, 0x00, 0x03, 0x04, 0x60, 0x84

The payload header contains fields of the following values:

M=1, C=1, SP=0, L=0, O=1, I=1, S=0, F=0; M2=1, HiFEC=0, HiFC=0, DV=1, E=1

FrameCounter=0x0

RefFrameCounter=0x0

M3=0, HiPN=0, FEC PacketsNumber = 3

PacketNumberNo=0x4

HiLPL=3, EndOffset=0

LastPacketLengthLo=0x84

#### 4.3.2 SP-Frame

The frame is packetized as three data packets and one FEC metadata packet.

#### 4.3.2.1 FEC Metadata Packet

Payload header bytes in network byte order:

0xE8, 0x81, 0x10, 0x00, 0x00, 0x03, 0x60, 0xDF

The payload header contains fields of the following values:

M=1, C=1, SP=1, L=0, O=1, I=0, S=0, F=0; M2=1, HiFEC=0, HiFC=0, DV=0, E=1

FrameCounter=0x10

RefFrameCounter=0x0

M3=0, HiPN=0, Reserved=0

PacketNumberNo=0x3

HiLPL=3, EndOffset=0

LastPacketLengthLo=0xDF

# **5** Security

# **5.1 Security Considerations for Implementers**

None.

# **5.2 Index of Security Parameters**

None.

## 6 Appendix A: Product Behavior

The information in this specification is applicable to the following Microsoft products or supplemental software. References to product versions include released service packs:

- Microsoft® Office Communications Server 2007
- Microsoft® Office Communications Server 2007 R2
- Microsoft® Office Communicator 2007
- Microsoft® Office Communicator 2007 R2
- Microsoft® Lync™ Server 2010
- Microsoft® Lync™ 2010

Exceptions, if any, are noted below. If a service pack or Quick Fix Engineering (QFE) number appears with the product version, behavior changed in that service pack or QFE. The new behavior also applies to subsequent service packs of the product unless otherwise specified. If a product edition appears with the product version, behavior is different in that product edition.

Unless otherwise specified, any statement of optional behavior in this specification that is prescribed using the terms SHOULD or SHOULD NOT implies product behavior in accordance with the SHOULD or SHOULD NOT prescription. Unless otherwise specified, the term MAY implies that the product does not follow the prescription.

<1> Section 2.2.1: Office Communications Server 2007, Office Communications Server 2007 R2: This behavior is not supported. If a server does not receive a video packet, it drops all packets of the sequence of packets representing the entire video frame.

<2> Section 2.2.2: Office Communications Server 2007, Office Communicator 2007: This behavior is not supported. The entry point header is only present in the Codec Headers Bytes field and not in the video payload.

<a><s>Section 2.2.5: Office Communications Server 2007, Office Communicator 2007: Reserved/FECPacketsNumber (5 bits): Reserved field for future use. It is set to zero. The sender does not send more than one FEC metadata packets for each RTVideo frame.

<5> Section 2.2.5: Office Communications Server 2007, Office Communicator 2007:
Reserved/FECPacketsNumber (5 bits): Reserved field for future use. It is set to zero. The sender does not send more than one FEC metadata packets for each RTVideo frame

Receivers do not reconstruct a video frame with the aspect ratio of the MAX\_CODED\_WIDTH and MAX\_CODED\_HEIGHT specified in the sequence header.

<7> Section 3.1.1.3: Office Communications Server 2007, Office Communicator 2007, Office Communications Server 2007 R2, Office Communicator 2007 R2: This behavior is not supported. The sequence header in the Codec Header Bytes field does not contain the DISP\_HORIZ\_SIZE and DISP\_VERT\_SIZE fields.

<8> Section 3.1.1.4: Office Communications Server 2007, Office Communicator 2007: This behavior is not supported. For all other products, the size of the buffer is the FEC data block size.

<9> Section 3.1.1.4: Office Communications Server 2007, Office Communicator 2007: **DV** (2 bits): FEC version number. The value ranges from zero ("0") to "3". The version number is zero ("0") in the RTVideo FEC RTP Payload Format.. **Reserved/FECPacketsNumber** (5 bits): Reserved field for future use. It is set to zero. The sender does not send more than one FEC metadata packet for each RTVideo frame.

<10> Section 3.1.1.6: Office Communications Server 2007, Office Communicator 2007:

The value of the DV field is zero ("0") and the value of the Reserved/**FECPacketsNumber** field is set to zero ("0"). The sender does not send more than one FEC metadata packets for each RTVideo frame.

<11> Section 3.2.4.2: Office Communications Server 2007, Office Communicator 2007: **DV** (2 bits): FEC version number. The value ranges from zero ("0") to "3". The version number is zero ("0") in the RTVideo FEC RTP Payload Format.

# 7 Change Tracking

No table of changes is available. The document is either new or has had no changes since its last release.

# 8 Index

A	first packet 23
	last packet 24
Abstract data model	second packet 24
receiver 20	extended RTP payload format
sender ( <u>section 3.1.1</u> 17, <u>section 3.1.5</u> 20)	B-frame 26
choice of RTP payload format 17	first packet 26
fragmenting video frames 17	last packet 26
other requirements 19	I-frame 24
sequence header 18	first packet 24
Applicability 7	last packet 25
n	second packet 25
В	<u>P-frame</u> 25 first packet 25
Basic RTP payload format	The state of the s
' '	<u>last packet</u> 25 SP-frame 25
B-frame example 24 first packet 24	first packet 25
last packet 24	last packet 26
I-frame example 23	second packet 26
first packet 23	FEC RTP payload format
last packet 23	I-frame 27
second packet 23	FEC metadata packet
P-frame example 24	FEC Version 0 27
first packet 24	FEC Version 1 27
last packet 24	SP-frame 27
SP-frame example 23	FEC metadata packet 27
first packet 23	Extended RTP payload format
last packet 24	B-frame example 26
second packet 24	first packet 26
	last packet 26
С	<u>I-frame example</u> 24
	first packet 24
Capability negotiation 7	<u>last packet</u> 25
Change tracking 32	second packet 25
	P-frame example 25
D	<u>first packet</u> 25
	<u>last packet</u> 25
Data model - abstract	SP-frame example 25
<u>receiver</u> 20	<u>first packet</u> 25
sender ( <u>section 3.1.1</u> 17, <u>section 3.1.5</u> 20)	<u>last packet</u> 26
choice of RTP payload format 17	second packet 26
<u>fragmenting video frames</u> 17	_
other requirements 19	F
sequence header 18	FFC -lassither 10
_	FEC algorithm 18
E	FEC metadata packet usage
Evamples	message 19 FEC RTP payload format
Examples basic RTP payload format	I-frame example 27
B-frame 24	FEC metadata packet
first packet 24	FEC Version 0 27
last packet 24	FEC Version 1 27
I-frame 23	SP-frame example
first packet 23	FEC metadata packet 27
last packet 23	Fields - vendor-extensible 7
second packet 23	Forward error correction algorithm 18
P-frame 24	. o. ma. a c. ro. controller digorithm
first packet 24	G
last packet 24	-
SP-frame 23	Glossary 5

33 / 35

[MS-RTVPF] — v20101219 RTP Payload Format for RT Video Streams Extensions

Copyright © 2010 Microsoft Corporation.

Release: Sunday, December 19, 2010

Н	local events 22
Higher layer triggered events	message processing 21 sequencing rules 21
Higher-layer triggered events receiver	timer events 22
receive a video packet 21	timers 21
sender	References
send an RTVideo frame 20	informative 6
	normative 6
I	Relationship to other protocols 6
	RTP header usage
<u>Implementer - security considerations</u> 29	message 19
Index of security parameters 29	RTP Header Usage message 8
<u>Informative references</u> 6 <u>Initialization</u>	RTVideo Basic RTP Payload Format message 9 RTVideo Extended 2 RTP Payload Format message
receiver 21	12
sender 20	RTVideo Extended RTP Payload Format message 10
Introduction 5	RTVideo FEC RTP Payload Format message 14
<u> </u>	FEC metadata packet usage 19
L	forward error correction algorithm 18
	RTP header usage 19
Local events	
<u>receiver</u> 22	S
sender 20	
	Security
M	implementer considerations 29
Magazga processing	parameter index 29 Sender
Message processing receiver 21	
sender 20	abstract data model (section 3.1.1 17, section 3.1.5 20)
Messages	choice of RTP payload format 17
RTP Header Usage 8	fragmenting video frames 17
RTVideo Basic RTP Payload Format 9	other requirements 19
RTVideo Extended 2 RTP Payload Format 12	sequence header 18
RTVideo Extended RTP Payload Format 10	higher-layer triggered events
RTVideo FEC RTP Payload Format 14	send an RTVideo frame 20
FEC metadata packet usage 19	<u>initialization</u> 20
forward error correction algorithm 18	<u>local events</u> 20
RTP header usage 19	message processing 20
transport 8	sequencing rules 20
NI .	timer events 20
N	timers 20
Normative references 6	Sequencing rules receiver 21
Normative references o	sender 20
0	Standards assignments 7
	,
Overview (synopsis) 6	Т
n.	T
P	Timer events
Parameters - security index 29	receiver 22 sender 20
Preconditions 6	Timers
Prerequisites 6	receiver 21
Product behavior 30	sender 20
	Tracking changes 32
R	Transport 8
	Triggered events
Receiver	receiver
abstract data model 20	receive a video packet 21
higher-layer triggered events	sender
receive a video packet 21	send an RTVideo frame 20
initialization 21	

## V

Vendor-extensible fields 7 Versioning 7